20th ANNUAL REPORT 2014-15



INDOWIND ENERGY LIMITED



INDOWIND ENERGY LIMITED

BOARD OF DIRECTORS

Mr. Bala V Kutti

Mr. K S Ravindranath

Mr. Niranjan R Jagtap

Mr. T.S. Raghavan

Ms. Alice Chhikara

Chairman

Whole Time Director

Independent Director

Independent Director

Director

COMPANY SECRETARY & Sr. VICE PRESIDENT - LEGAL

Mr. S. Diraviam

STATUTORY

V. Ramaratnam & Co Chartered Accountants

AUDITORS

INTERNAL

S. Vasudevan & Associates **Chartered Accountants**

SUBSIDIARY

Indowind Power Pvt. Ltd.

BANKERS

DCB Bank Limited Axis Bank Limited

REGISTERED OFFICE

"Kothari Buildings", 4th Floor, 114, Mahatma Gandhi Road, Nungambakkam, Chennai - 600 034.

Tel: 044-28330867 / 28331310 Fax: 044-28330208.

E-mail: contact@indowind.com Website: www.indowind.com

20th ANNUAL REPORT FOR THE YEAR 2014-15

Notice to Shareholders	2
Directors' Report	10
Report on Corporate Governance	
Auditors' Report	53
Balance Sheet	60
Profit & Loss Account	61
Cash Flow Statement	62
Notes on Accounts	64
CONSOLIDATED FINANCIAL STATEMENT	
Auditors' Report	83
Balance Sheet	86
Profit & Loss Account	87
Cash Flow Statement	88
Notes on Accounts	89
Attendance Slip	109
Proxy Form	111

NOTICE TO THE SHAREHOLDERS

NOTICE is hereby given that 20th Annual General Meeting of Indowind Energy Limited CIN: L40108TN1995PLC032311 will be held at Hotel Accord Metropolitan, No.35, G.N.Chetty Road, T.Nagar, Chennai 600 017 on Monday, 28th September 2015 at 4.00 PM to transact the following businesses.

ORDINARY BUSINESS:

- To receive, consider and adopt the Audited Financial Statements of the Company for the financial year ended March 31, 2015 and the Reports of the Board of Directors and the Auditors thereon.
- 2. To appoint a Director in the place of **Mr.Bala V. Kutti** having Director Identification No.00765036 who retires by rotation and being eligible offers himself for reappointment.
- 3. Appointment of Auditor.

To consider and if thought fit, to pass, with or without modifications, the following resolution as an ordinary resolution

"RESOLVED THAT pursuant to the provisions of sections 139,142 and other applicable provisions, if any, of the Companies Act, 2013(the Act) and the Companies (Audit and Auditors) Rules, 2014, (the rules) (including any statutory modifications or re-enactments thereof for the time being in force) M/s.V.Ramaratnam&Co, Chartered Accountants, Chennai having ICAI firm registration no. 002956S who have offered themselves for re appointment and have confirmed their eligibility to be appointed as Auditors, in terms of provisions of section 141 of the Act and Rule 4 of the Rules, be and are hereby re-appointed as statutory Auditors of the Company for the Company's financial year 2015-16 to hold office from the conclusion of this Annual General Meeting of the Company until the conclusion of the next Annual General Meeting of the Company on such remuneration as may be agreed upon by the Board of Directors and the Auditors, in addition to service tax and re-imbursement of out of pocket expenses incurred by them in connection with the audit of Accounts of the Company."

SPECIAL BUSINESS:

4. Re-appointment of Mr. K.S. Ravindranath, DIN No. 00848817 as Whole Time Director To consider & if thought fit, to pass, with or without modifications, the following resolutions as special resolution.

"RESOLVED THAT pursuant to the provisions of Sections 196, 197, and other applicable provisions of the Companies Act, 2013, read with Schedule V to the Act, and the Articles of Association and subject to such approvals as may be required, consent of the Company, be and is hereby accorded for the re-appointment of Mr. K.S. Ravindranath, (DIN No. 00848817) as the Whole time Director of the Company for the period of 3 years with effect from 1.11.2015 to 31.10.2018 upon the terms and conditions set out in the Explanatory Statement annexed to the Notice convening this Annual General Meeting, with authority to the Board of Directors to alter and vary the terms and conditions of the said appointment in such manner as may be agreed to between the Board of Directors and Mr. K.S. Ravindranath."

"RESOLVED FURTHER THAT the Board or a Committee thereof be and is hereby authorized to take all such steps as may be necessary, proper and expedient to give effect to this resolution."



- Appointment of Mr. T.S. Raghavan, DIN No. 00446651 as an Independent Director
 To consider & if thought fit, to pass, with or without modifications, the following resolutions as special resolution.
 - "RESOLVED THAT pursuant to provisions of Sections 149 and 152 read with Schedule IV and all other applicable provisions, if any, of the Companies Act, 2013 and the Rules, 2014 (including any statutory modification(s) and re-enactment thereof for the time being in force), and Clause 49 of the Listing Agreement, Mr. T.S. Raghavan, (holding DIN No. 00446651), be and is hereby appointed as an Independent Director of the Company to hold the office for 5 years up to the conclusion of the 25th Annual General Meeting and that he shall not be liable to retire by rotation."
 - "RESOLVED FURTHER THAT the Board or a Committee thereof be and is hereby authorized to take all such stepsas may be necessary, proper and expedient to give effect to this resolution."
- 6. Appointment of Mr. Niranjan R. Jagtap, DIN No. 01237606 as an Independent Director To consider & if thought fit, to pass, with or without modifications, the following resolutions as special resolution.
 - "RESOLVED THAT pursuant to provisions of Sections 149 and 152 read with Schedule IV and all other applicable provisions, if any, of the Companies Act, 2013 and the Rules, 2014 (including any statutory modification(s) and re-enactment thereof for the time being in force), and Clause 49 of the Listing Agreement, Mr. Niranjan R. Jagtap, (holding DIN No. 01237606), be and is hereby appointed as an Independent Director of the Company to hold the office for 5 years up to the conclusion of the 25th Annual General Meeting and that he shall not be liable to retire by rotation."
 - "RESOLVED FURTHER THAT the Board or a Committee thereof be and is hereby authorized to take all such steps as may be necessary, proper and expedient to give effect to this resolution."
- 7. Appointment of Ms. ALICE CHHIKARA, (DIN No. 00088920) as Director
 - To consider & if thought fit, to pass, with or without modifications, the following resolutions as special resolution.
 - **"RESOLVED THAT** pursuant to the provisions of Section 152, 161 and any other applicable provisions of the Companies Act, 2013 and any rules made thereunder read with Schedule IV to the Act, **Ms. Alice Chhikara**, **(holding DIN No. 00088920)**, who was appointed as an Additional Director of the Company by the Board of Directors w.e.f. July 29, 2015 and who holds office up to the date of this Annual General meeting and in respect of whom the Company has received a notice in writing from a member proposing the candidature of Ms. Alice Chhikara, for the office of the Director of the Company, be and is hereby elected and appointed as an Non-Executive Director & Non-Independent Director whose period of office shall be liable to retire by rotation."
 - "RESOLVED FURTHER THAT the Board or a Committee thereof be and is hereby authorized to take all such steps as may be necessary, proper and expedient to give effect to this resolution."



NOTES:

- 1. A MEMBER ENTITLED TO ATTEND AND VOTE AT THE MEETING IS ENTITLED TO APPOINT A PROXY TO ATTEND AND VOTE INSTEAD OF HIMSELF AND THE PROXY NEED NOT BE A MEMBER.
- 2. The Proxy form duly completed stamped and signed should reach the Registered Office of the Company not less than 48 hours before the commencement of the meeting.
- 3. Members seeking any information are requested to write to the company at least 10 days in advance so as to enable the company to keep the information ready.
- 4. Members are requested to bring their copy of the Annual Report to the Meeting.
- Members are requested to bring with them the Attendance slip and hand it over at the entrance duly filled in and signed by them
- 6. The Register of Members and Share Transfer Book will remain closed from 23rd September 2015 to 28th September 2015 (both days inclusive)
- 7. The related Explanatory statement pursuant to Sec 102(2) of the Companies Act 2013, setting out all the material fact concerning item No. 4, 5, 6 & 7 is annexed herewith.
- 8. Members who have not registered their e-mail addresses so far are requested to register their e-mail address for receiving all communication including Annual Report, Notices, Circulars, etc. from the Company electronically. Soft copies of annual report is being sent to all the members who have registered their email addresses with their Depository Participants. However, if they require a hard copy, they may make a request in writing to the company in this regard.
- 9. Corporate members intending to send their authorized representatives to attend the meeting are requested to send a certified copy of the Board resolution as per Sec.113 of the act authorizing their representative to attend and vote on their behalf at the meeting.
- 10.Member are requested to inform their change of address (with PIN code) e-mail id, nominations, etc., to the Registrars and share Transfer Agents (RTA) of the Company in respect of shares held in physical form and their Depository participants in respect of shares held in electronic form.
- 11. Information regarding the Directors proposed to be reappointed pursuant to clause 49 (IV) (G) of the Listing Agreement with Stock Exchanges is annexed.
- 12. Pursuant to the provision of Section 108 of the Companies Act, 2013 read with Rule 20 of the Companies (Management and Administration) Rules, 2014, the Company is offering e-voting facility to its members in respect of the business to be transacted at the AGM scheduled to be held on 28th September 2015, at 4.00 PM. with a request to follow the instructions for voting electronically as under:-

The voting period begins on 25th September 2015 at 9.00 AM and ends on 27th September 2015,5.00 PM During this period the shareholders of the Company, holding shares either in physical form on in dematerialized form as on the cut-off date (record date of 22nd September 2015 may cast their vote electronically. The e-voting module shall be disabled by CDSL for voting thereafter.



In case of member receiving e-mail:

- i. Log on to the e-voting website www.evotingindia.com during the voting period.
- ii. Click on "Shareholders"
- iii. Now, select "INDOWIND ENERGY LIMITED" from the drop down menu and click on "SUBMIT"
- iv. Now Enter your User ID
 - a) For CDSL: 16 digits beneficiary ID.
 - b) For NSDL: 8 Character DP ID followed by 8 Digits Client ID.
 - Members holding shares in Physical form should enter Folio Number registered with the Company.
- v. Next enter the image Verification as displayed and Click on Login.
- vi. If you are holding shares in demat form and had logged on to www.evotingindia.com and voted on an earlier voting of any Company, then your existing password is to be used.
- vii. If you are a first time use follow the steps given below:

	For Members holding shares in Demat Form and Physical Form
	To Members holding shares in Belliat Form and Thysical Form
PAN	Enter your 10 digit alphe-numeric "PAN issued by Income Tax Department (Applicable for both demat shareholders as well as physical shareholders) "Members who have not updated their PAN with the Company Depository Participant their name and the last 8 digits of the demat account/folio number in the PAN field. In case the folio number is less than 8 digits, enter the applicable number of 0's before the number after the first two characters of the name in CAPITAL letters. Eg. If your name is Ramesh Kumar with folio number 100 then enter RA00000100 in the PAN field.
DOB#	Enter the Date of Birth as recorded in your demat account or in the Company records for the said demat account of folio in dd/mm/yyyy format.
Dividend Bank	Enter the Dividend Bank Details as recorded in your demat account or in the company records for the said demat account or folio.
Details #	# Please enter the DOB or Dividend Bank Details in order to login. If the details are not recorded with the depository or company please enter the number of shares held by you as on the cutoff date in the Dividend Bank details field.

- viii. After entering these details appropriately, click on "SUBMIT" tab.
- ix. Members holding shares in physical form will then reach directly the EVSN selection screen. However, members holding shares in demat form will now reach 'Password Creation' menu wherein they are required to mandatorily enter their login password in the new password field. Kindly note that this password is to be also used by the demat holders for voting for resolutions of any other Company on which they are eligible to vote, provided that Company opts they are eligible to vote provided that Company opts for e-voting through CDSL



INDOWIND ENERGY LIMITED

- platform. It is strongly recommended not to share your password with any other person and take utmost care to keep your password confidential.
- x. For members holding shares in physical form the details can be used only for e-voting on the resolutions contained in this Notice.
- xi. Click on the EVSN of "INDOWIND ENERGY LIMITED" on which you choose to vote.
- xii. One the voting page, you will see Resolution Description and against the same the option "YES/NO" for voting Select the option YES or NO as desired. The option YES implies that you assent to the Resolution and option NO implies that you dissent to the Resolution.
- xiii. Click on the "RESOLUTIONS FILE LINK" if you wish to view the entire Resolution details.
- xiv. After selecting the resolution you have decided to vote on click on "SUBMIT". A confirmation box will be displayed. If you wish to confirm your vote, click on 'OK' else to change your vote, click on "CANCEL" and accordingly modify your vote.
- xv. Once you "CONFIRM" your vote on the resolution, you will not be allowed to modify your vote.
- xvi. You can also take out print of the voting done by you by clicking on "click here to print' option on the Voting page.
- xvii.If Demat account holder has forgotten the password then enter the User ID and the image verification code and click on Forgot Password & enter the details as prompted by the system.

xviii. Note for institutional Shareholders

- Institutional shareholders (i.e. other than individuals, HUF, NRI ect.) are required to log on to https://www.evotingindia.co.in and register themselves as Corporates.
- A scanned copy of Registration Form bearing the stamp and sign of the entity should be emailed to helpdesk.evoting@cdslindia.com
- After receiving the login details they have to create a Corporate user who would be able to link the account(s) for which they wish to vote on.
- The list of accounts should be mailed to helpdesk evoting@cdslindia.com and on approval of the accounts they would be able to cast their vote.
- A scanned copy of the Board Resolution and Power of Attorney (POA) which they have issued in favour of the Custodian, if any, should be uploaded in PDF format in the system for the scrutinizer to verify the same.
- In case you have any queries or issues regarding e-voting you may contact company secretary Mr.S. Diraviam on 044-28330867 or diraviam@indowind.com
- In case you have any queries or issues regarding e-voting you may refer the Frequently Asked Questions ("FAQ") and e-voting manual available at www.evotingindia.co.in under help section or write an email to helpdesk.evoting@cdslindia.com

The Company has appointed Mr.R.Kannan, Practicing Company Secretary, Chennai (C.P. No. 3363) to act as scrutinizer for conducting the electronic voting process in a fair and transparent manner.



In case of members receiving the physical copy, please follow all steps from SI. No. (i) to SI. No. (xix) above to cast vote.

- The voting rights of the shareholders shall be in proportion to their shares of the paid up
 equity share capital of the Company as on the cut-off date (record date) of 22nd September
 2015.
- A copy of this Notice has been placed on the website of the Company and the website of CDSL.
- 13. The Scrutinizer shall within a period not exceeding three (3) working days from the conclusion of the e-voting period unblock the votes in the presence of at least two (2) witness not in the employment of the Company and make a Scrutinizer's Report of the votes cast in favour or against, if any, forthwith to the Chairman or a person authorized by him in writing will disclose the results forthwith. The Results declared along with the Scrutinizer's Report shall be placed on the Compnay's / CDSL's website within two (2) days of passing of the resolutions at the AGM of the Company and communicated to the Stock Exchanges.

The voting rights of shareholders shall be in proportion to their shares of the paid up equity share capital of the company as on 22nd September 2015.

Members who did not cast their vote through e-voting during the evoting period shall be allowed to cast their vote at the AGM through ballot paper. Members who have voted through evoting can attend the meeting but cannot vote again through ballot paper at AGM.

BY ORDER OF THE BOARD For INDOWIND ENERGY LIMITED

S. DIRAVIAM

Place: Chennai - 600 034. Company Secretary & Sr. Vice President Legal

ANNEXURE TO NOTICE

EXPLANATORY STATEMENT PURSUANT TO SECTION 102(1) OF THE COMPANIES ACT. 2013

Item No.4 The period of appointment of Mr.K.S. Ravindranath, as whole Time Director gets completed on October 31, 2015. The Remuneration Committee recommends the Board of Directors in their meeting held on 13th June 2015 reappointing him as Whole Time Director on the same terms and conditions prescribed in the previous appointment, subject to the approval of the Members of the Company.

- a. Nature of Appointment: Contractual
- b. Remuneration (Per Annum)Rs. 15,00,000/- (Rupees Fifteen Lacs Only) including perquisite as per the policy of the Company.
- c. An upward revision of 20% in the remuneration will be considered provided be net profit attained by the Company is Rs. 5 Crores and above.



Minimum Remuneration

In the event of loss, absence of inadequacy of profits, in any financial year during the currency of tenure of Mr. K.S.Ravindranath, the remuneration aforesaid shall be the minimum remuneration payable to him with the approval of the Central Government, if required.

None of the Directors, Key Management Personnel of the Company and their relatives is in any way concerned or interested in the said resolution.

The Board of Directors recommend the special resolution set out at Item No.4 of the Notice for approval by the Members.

Item No. 5 & 6

Detailed Profiles of the Independent Directors viz. Mr. Niranjan R. Jagtap & Mr. T.S. Raghavan are given in the notice convening the 20th AGM of the company.

Further the Independent Directors have submitted their declaration of independence, as required pursuant to Section 149(7) to the Companies Act, 2013 stating that they meet the criteria of independence as provided in sub-section (6) of Section 149 of the Act. The respective appointees are not disqualified from being appointed as director in terms of Section 164 of the Act. However, pursuant to Section 149(4) and Section 152(2) of the Companies Act, 2013 read with Schedule IV to the said Act and all other applicable provisions, the appointees are to be appointed as Independent Directors for a period of five consecutive years (not liable to retire by rotation). This Explanatory Statement may also be regarded as a disclosure pursuant to Clause 49 of the Listing Agreement with the Stock Exchanges.

In the opinion of the Board, the Independent Directors proposed to be appointed, fulfill the conditions mentioned in the Companies Act, 2013 and the rules made thereunder for their respective appointment as Independent Director and are independent of the Management of the Company.

Your Directors recommend the Resolution mentioned in Item No. 5 & 6 of the Notice for the approval of Members.

None of the Directors of the Company is interested or concerned or may be deemed to be interested or concerned in the resolution proposed at Item No. 5 & 6 of the Notice..

Item No. 7

The Board of Member passed a resolution on 29th July 2015, appointing Ms. Alice Chhikara, (DIN NO. 00088920) as an Additional Director of the Company with effect from 29th July 2015. Under Section 161(1) of the Companies Act, 2013 (corresponding to Section 260 of the Companies Act, 1956) read with Article 141 of the Articles of Association of the Company, Ms. Alice Chhikara, holds office only up to the date of this Annual General Meeting of the Company. A notice has been received from a member proposing Ms. Alice Chhikara, as a candidate for the office of Director of the Company.

The Board considers that the appointment of Ms. Alice Chhikara, as a Director of the Company would be of immense benefit to the Company. Accordingly, the Board of Directors recommends her appointment as a Director of the Company whose period of office is liable to determination by retirement of directors by rotation.



None of the Directors of the Company is interested or concerned or may be deemed to be interested or concerned in the resolution proposed at item no. 7 of the Notice.

BRIEF PROFILE OF MR.BALA V.KUTTI

Mr. Bala V. Kutti,has over 24 years of business experience in the areas of project management, investment banking, corporate lending and merchant banking. Further, he has promoted a number of companies and ventures apart from Indowind Energy Ltd,. The information pertaining to him to be provided as required under Clause 49 of the Listing Agreement is furnished in the Report on Corporate Governance forming part of the Annual Report.

BRIEF PROFILE OF MR.K.S.RAVINDRANATH

Mr. K.S. Ravindranath,in charge of the technical operations of the company and is instrumental in overseeing the site selection, erection and installation of wind electric generators (WEG's), spares and maintenance of the WEG'ssince inception of the Company. The information pertaining to him to be provided as required under Clause 49 of the Listing Agreement is furnished in the Report on Corporate Governance forming part of the Annual Report

BRIEF PROFILE OF MR.T.S. RAGHAVAN

Mr.T.S.Raghavan, MA CAIIB is a Non-Executive and Independent Director. He joined Indian overseas Bank, Madras in 1965 as probationary officer and became the General Manager of the Bank in 1992. Subsequently he became the Executive Director of Vijaya Bank, Bangalore from 1996 to May 1997 . Then he held the position of Chairman and Managing Director of Bank of Maharashtra from May 1997 to October 1998 and Chairman and Managing Director of Indian Bank from October 1998 to April 2000. He is Director of many companies in Chennai and also a member, Board of Management in Sri ChandrasekharaViswaMahavidhyalaya Kanchipuram (Deemed University). He joined the Board of Indowind Energy Limited on 15.5.2012. The information pertaining to him to be provided as required under Clause 49 of the Listing Agreement is furnished in the Report on Corporate Governance forming part of the Annual Report.

BRIEF PROFILE OF MR.NIRANJAN R. JAGTAP

Mr. Niranjan R. Jagtap, enrolled as an advocate to the bar council of Maharashtra and Goa in 1971. He further registered as an advocate on the original side of the High Court of Bombay in 1981 and was appointed as notary-greater Bombay by the government of Maharashtra in 1983. He has been practicing under the firm "NIRANJAN JAGTAP & CO" since 1983. The information pertaining to him to be provided as required under Clause 49 of the Listing Agreement is furnished in the Report on Corporate Governance forming part of the Annual Report.

BRIEF PROFILE OF MS. ALICE CHHIKARA

Ms. Alice Chhikara, has over 12 years' experience in Investment, Asset Management and Corporate Finance. She has gained rich experience while working with globally renowned financial institutions such as Deutsche Bank. She has been involved in investment and management of Renewable Energy Assets. She led the Asia operations of a London headquartered Investment Banking Boutique focused of raising capital for mid-sized Asian companies. She has extensive experience in capital reorganization, refinancing and restructuring. Ms. Alice holds a degree in Banking & Finance from London School of Economics& Political Sciences.

REPORT OF THE DIRECTORS AND MANAGEMENT DISCUSSIONS AND ANALYSIS OF INDOWIND ENERGY LIMITED

To

The Members

Your Directors are pleased to present this 20th Annual Report of the Company together with the Audited Accounts for the year ended 31st March 2015.

FINANCIAL HIGHLIGHTS AND PERFORMANCE

₹. In Million

PARTICULARS	2014-15	2013-14
Total Income	241.33	239.41
Total Expenses	100.50	93.52
EBITDA	140.83	145.89
Interest	60.41	47.17
Depreciation	75.42	95.75
Tax Provision	2.79	2.01
Profit After Tax	2.21	0.96

During the year under review, your Company's total income achieved is INR 241.33Mn. against INR 239.41 of the previous year. However the expected sale increase did not come through because of substantial shutdown of the plant due to non-availability grid during the year under review. There is a marginally increase in total expenses amounting to INR. 100.50 Mn. than that of Rs. 93.52 Mn. of previous year. The interest paid for the year under review is INR. 60.41 Mn. than that of INR. 47.17 Mn. of previous year. This is due to weakening of INR against USD for servicing the EXIM Bank loan. The depreciation expenses are reduced from INR 95.75 Mn. of previous year to INR 75.42 Mn. for the period under review due to depreciation policy provided by the companies Act. 2013. However tax provision for the year under review amounts to INR 2.79 Mn. than that of INR 2.01 Mn. of the previous year. This is due to increase in the Income Tax. Your Company has made a profit after Tax of INR. 2.21 Mn. for the period under review. However your company is not in a position to recommend Dividend for the year under review. There is no material changes and commitments affecting the financial position and there is no change in the nature of the company during the period



under review. There is no Subsidiary / Joint Venture or associates companies which ceased to exist during the year under review. The company has not issued any shares with differential voting rights, sweat equity shares or Employee's Stock Options. No provision is made by the company for purchase of its own shares by employees or trustees for benefit of the Employees for the year under review.

REPLY TO THE OBERSERVATIONS OF THE AUDITORS IN THEIR REPORT

With reference to Item No.1 of Observation of the Auditors in their Independent Auditors Report, in respect of "Basis of qualified opinion", your Directors wish to state that the Company had made advances to carry out 28 MW expansion project based on the Foreign Currency Term Loan of 18 Mn. Euro sanctioned by Exim Bank of India, Mumbai. Based on the entire sanctioned amount, the company has incurred substantial expenses and made advances including Rs. 44.60 crores as observed by the Auditors in their report. However, as Exim Bank closed the loan limit halfway through, the company is unable to either mobilize further amounts required for completion of the project or recover the advances made in entirety. However, the company is contemplating various recovery modes including negotiation with the suppliers. The company is likely to arrive at a solution during the financial year 2015-16.

With reference to the observation of the Auditors in their Independent Auditors Report, in respect of "Basis of qualified opinion", under Point No. 2 (d) in the paragraph "Report on other Legal & Regulatory requirements" for effect on Profit & Loss of the company on account of non-compliance of Accounting Standards, your Directors wish to state that your company is following the policy consistently since the date of disbursement of the loan and there is no change in the accounting policy to warrant recognition of the outstanding dues at the exchange rates prevailing on date of the Balance sheet. Further the said practice is in conformity with the Indian Accounting Standard 21. As per Clause 6(b) of Schedule II of the loan agreement signed between your Company and the Exim Bank, the outstanding balance of the Foreign Currency Loan shall be converted in to Rupees only if it is deemed expedient by the Exim Bank. Your Company has not received any such expediency or instruction from Exim Bank in this regard. Further, such expediency arises only when the loan becomes default

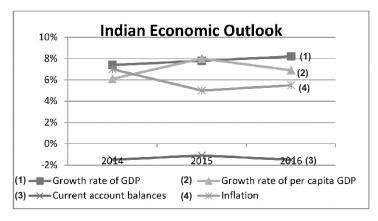
ECONOMIC SCENARIO AND OUTLOOK:

Indian Economy Overview

India is set to become the world's fastest-growing major economy by 2016 ahead of China, the International Monetary Fund (IMF) said in its latest forecast. Economic expansion picked up in 2014, inflation markedly declined, and the balance of trade position was comfortable, helped by positive policies and lower global oil prices. The outlook is for economic strengthening through higher infrastructure spending, increased fiscal devolution to states, and continued reform to fiscal and monetary policy. The government underscored its intention to move steadily to tackle politically difficult structural issues that have stalled investment and limited economic performance in recent years. Industry is likely to record an uptick in growth. Mining clearances and auctions of coal mines will provide a fillip to mining and electricity generation. Manufacturing will receive a boost from the government's flagship "MAKE IN INDIA" program, which aims to induce businesses around the world to invest in manufacturing by providing infrastructure and streamlining regulations. A benign inflation outlook would serve to help monetary policy support growth.

Details (% per Year)	2014	2015	2016
Growth rate of GDP	7.4	7.8	8.2
Growth rate of per capita GDP	6.1	8.0	6.9
Current account balances	-1.5	-1.1	-1.5
Inflation	7.0	5.0	5.5
Growth rate of merchandise exports	2.3	3.2	7.0
Growth rate of merchandise imports	2.0	-1.1	5.0
Trade balance (\$ Billion)	-137.6	-122.2	-121.7

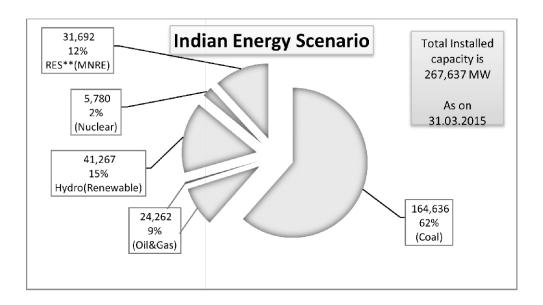
Source from Asian Development Bank.



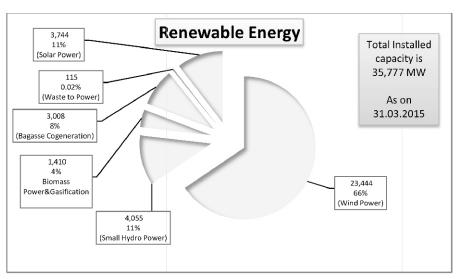
RE potential and growth in India

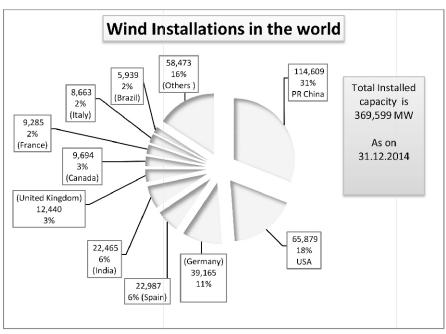
• India meets close to 65% of its electricity needs from fossil fuels and is expected to continue doing so in future. This poses questions on cost of electricity supply, environmental impacts and energy security. At this juncture, Renewable Energy (RE) is being seen as one of the important means to meet the growing power needs of the economy while enhancing energy security through diversification of fuel sources and providing opportunities for mitigating greenhouse gas emissions. India has vast renewable energy potential through wind, solar, biomass, small hydro etc. The potential is concentrated in certain parts of India. The wind and solar potential is mainly in the southern and western States viz. Tamil Nadu, Karnataka, Andhra Pradesh, Maharashtra, Gujarat and Rajasthan, however the exercise on mapping of potential is continuing in several other areas in the country.

Technology	Potential (MW)
Wind	102,800 (80m hub height)
Small Hydro (up to 25MW)	19,700
Biomass including bagasse cogeneration (including waste to energy)	22,500
Solar	50MWp/km2

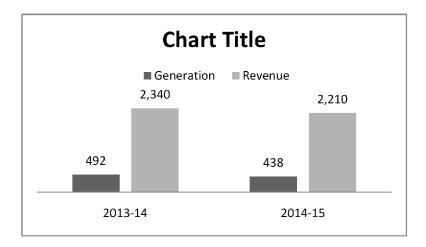








OPERATIONAL PERFORMANCE



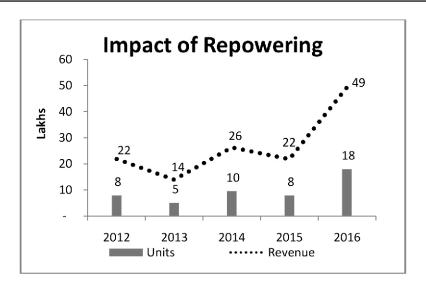
Generation has been reduced by around 54 Lakh units compared to the previous year, because of the poor grid availability in Tamil Nadu during peak season.

POWER SALE

- In Tamilnadu, the EB tariff for commercial clients has been increased from Rs. 7 to Rs. 8 per unit. As per terms of our PPA with clients, this will increase our company's revenue by about Rs. 100 Lakhs per year.
- 2. Similarly in Karnataka, the EB tariff for industrial clients has been increased by 40 paise per unit. This will increase company's revenue by about Rs. 10 Lakhs per year.

REPOWERING PLAN

The company has invested additional time, money and man power resources for the financial year under review to improve production by repowering, by relating sales to higher tariff segment in order to overcome the challenge of grid drop and financial cost the company there by is hopeful the better performance for the current year. The company is also seriously pursuing the loan reduction and solar expansion option for improving the profitability in future. 5 Das Lagarway WEGs of Nagerkovil located in Tamilnadu site are re-powered / retrofitted. This will increase generation by 10 Lakhs units in FY 15-16 resulting in revenue of about Rs. 27 Lakhs per year. Another 10 WEG's repowering is in progress.



MACHINE EFFICIENCY IMPROVEMENTS

Minor repairs are done in advance in the off peak season to avoid down time in the peak season. Last year Capacitor addition spending about Rs. 30 Lakhs has resulted in reducing the EB charges of Rs. 15 Lakhs in FY14-15 and result in improving net revenue.

1.92 MW of WEGs in Hanumsagar, Karnataka is expected to be put back in operation. This will increase the revenue by about Rs. 51 Lakhs per year.

FUTURE PLANS

- 1. 100 MW of Solar project is in the pipeline stage.
- 2. The Company is planning to improve the WEGs performance and operational efficiency thereby ensuring above 90% machine availability.
- 3. The Company is also putting in place an automation programme to reduce manual labour and associated costs thereby ensuring better operational control.
- 4. The company has taken up along with the Indian Wind Power Association the issue of ensuring full power evacuation during the current wind season to avoid loss of generation due to grid back down through forecasting mechanism.

RISKS AND CONCERNS

 The continued high interest rates and exchange fluctuation is a dampener for looking at new projects due to viability concerns. The grid availability and evacuation issue in Tamil Nadu are not still sorted out which is a case of concern.



- 2. Interest claim for delayed payments from TANGEDCO (Rs. 150 Lakhs Rupees) Has been filed.
- 3. Suzlon Compensation claim for the loss of generation in units (Claim of Rs. 2300 Lakhs @ 18% Interest rate and Rs. 2000 Lakhs @ 12% Interest rate) Legal action for arbitration has been initiated.
- 4. Price of CER's has been drastically reduced and the existing unsold CER's units will not result in meaningful revenue due to cost involved in renewal process.
- 5. Antiquated transmission network
- 6. Counter Party risk associated with State Discoms
- 7. Delay in obtaining clearances / approvals
- 8. Non-compliance of regulatory orders (RPO))

OPPORTUNITIES AND THREATS

Core Expertise: Wide expertise in the operations of wind farms from Pre Concept to Post Commissioning. Experienced employees with willing to do attitude. Proven Track record and Technical Expertise.

Multiple projects capability: Our wind assets comprise of wind turbines of varied size and specification. Wind assets are located across some of the best sites of the country, thereby enabling it to generate higher output.

Regulatory Support: The renewable sector has been primarily driven by supportive government policies be it in the form of tax incentives, capital subsidies, feed-in-tariffs, viability gap funding or renewable energy certificates.

Reduction in Capital expenditure: Rapidly evolving technology has also enabled in reducing the price of renewable energy equipment and has led to greater demand for these resources.

Growing Population of obsolete technology and ageing WEGs in high wind areas are increasing the cost per KWH of generation and thus making it unviable to operate.

Large Untapped Potential: The widening gap between demand and supply at present is expected to continue in the future given the growing demand of power by industries and rising population, coupled with the continued shortage situation. The demand visibility makes the business extremely lucrative in the medium as well as long term.

Reasonable Cost of Capital: Government has incentivized towards the renewable energy industry in the form of interest priority sector lending status, subvention (Green bonds), etc., would go a long way in facilitating access of capital at reasonable costs

Increasing Competition: Rising popularity and greater familiarity with benefits associated with the sector may encourage others into entering the sector thereby resulting in increased competition which will have an impact on company's revenue.

Disruptive technologies: New technologies are rapidly emerging in the field of renewable energy. The incorporation of new and advanced technologies into products and services are required to remain competitive. Failing which it may negatively affect our business.

Inadequate Grid Evacuation Facility: India's investment in power transmission and distribution has not kept pace with generation. The inadequate inter-regional connections through high voltage



transmission lines create difficulties for transferring power from electricity surplus states to those in deficit.

Higher Finance Cost: The industry is faced with higher borrowing cost in absence of any support from the Government or regulatory bodies. Delay in obtaining the requisite approvals leads to cost overruns thereby impacting the financial viability of the project.

Vulnerability to Delays: Given the nature of the business, any lag on the delay on account of environmental factors (forest clearances) can result in cost escalation thereby affecting the viability of the project

NUMBER OF MEETINGS OF BOARD

Your company held 5 Board Meetings during the year ended 31st March 2015. These were on 30th May 2014, 11th August 2014, 11th November 2014, 12th December 2014 and 30th January 2015

DIRECTORS

Mr. Bala V. Kutti is retiring in the forth-coming 20th AGM of the company and being eligible offers himself for re-appointment. Your company is proposing Mr. Niranjan R. Jagtap and Mr. T.S. Raghavan as Independent Directors for the period of five years and the information regarding their appointment and reappointment are provided in the notice convening the 20th AGM of the company. Ms. Girija Shyamsundar was appointed as additional director with effect from 20.7.2015. Due to personal reasons she resigned from the directorship on 5.8.2015. Ms. Alice Chhikara was appointed as additional director with effect from 29th July 2015. She holds office up to 20th AGM of the Company. Your company has received notices from members proposing Mr. T.S. Raghavan, Mr. Niranjan R Jagtap and Ms. Alice Chhikara as Directors of the company and information regarding their appointments are provided in the notice convening the 20th AGM of the Company.

STATEMENT ON DECLARATION GIVEN BY INDEPENDENT DIRECTOR UNDER SECTION 149 (6) OF CA 2013

The Company has obtained declaration from the Independent Directors that they meet the criteria of Independence as provided in section 149 (6) of the Companies Act 2013

DIRECTORS' RESPONSIBILITY STATEMENT

Pursuant to Section 134 (3) (c) and 134 (5) of the Companies Act, 2013, the Board of Directors hereby state that;

- 1. In the presentation of the Annual accounts, applicable standards have been followed and there are no material departures.
- The Directors have selected such accounting policies and apply them consistently and made
 judgments and estimates that are reasonable and prudent so as to give a true and fair view of
 the state of affairs of the Company as at 31st March 2015 and profit for the Company for the
 year ended 31st March 2015.
- 3. The Directors have taken proper and sufficient care in the maintenance of adequate accounting records in accordance with the provisions of the Act for safe guarding the assets of the Company and for preventing and detecting fraud and other irregularities.
- 4. The Directors have prepared the annual accounts on a going concern basis; and



The Directors, in the case of listed company, had laid down internal financial controls to be followed by the company and that such internal financial controls are adequate and were operating effectively and

The Directors had devised proper systems to ensure compliance with the provisions of all applicable laws and that such systems were adequate and operating effectively.

POLICY FOR SELECTION AND APPOINTMENT OF DIRECTORS AND THEIR REMUNERATION

The Nomination and Remuneration (N&R) Committee has adopted a Charter which, inter alia, deals with the manner of selection of Board of Directors and CEO & Managing Director and their remuneration. This policy is accordingly derived from the said charter.

1. Criteria of Selection of Non-Executive Directors

- a. The Non-Executive Directors shall be of high integrity with relevant expertise and experience so as to have a diverse Board with Directors having expertise in the fields of manufacturing, marketing, finance, taxation, law, governance and general management.
- b. In case of appointment of Independent Directors, the N&R Committee shall satisfy itself with regard to the independent nature of the Directors vis-à-vis the Company so as to enable the Board to discharge its function and duties effectively.
- c. The N&R Committee shall ensure that the candidate identified for appointment as a Director is not disqualified for appointment under Section 164 of the Companies Act, 2013.
- d. The N&R Committee shall consider the following attributes / criteria, whilst recommending to the Board the candidature for appointment as Director.
 - i. Qualification, expertise and experience of the Directors in their respective fields.
 - ii. Personal, Professional or business standing:
 - iii. Diversity of the Board.
- e. In case of re-appointment of Non-Executive Directors, the Board shall take into consideration the performance evaluation of the Director and his engagement level.

2. Remuneration:

The Non-Executive Directors shall be entitled to receive remuneration by way of sitting fees, reimbursement of expenses for participation in the Board / Committee meetings.

- A Non-Executive Director shall be entitled to receive sitting fees for each meeting of the Board or Committee of the Board attended by him, of such sum as may be approved by the Board of Directors within the overall limits prescribed under the Companies Act, 2013 and the Companies (Appointment and Remuneration of Managerial Personnel Rules, 2014).
- ii. The Independent Directors of the Company shall not be entitled to participate in the Stock Option Scheme of the Company, if any, introduced by the Company.



3. CEO, Managing Director / Whole Time Director Criteria for selection / appointment

For the purpose of selection of the CEO, Managing Director / Whole Time Director, the N&R Committee shall identify persons of integrity who possess relevant expertise, experience and leadership qualities required for the position and shall take into consideration recommendation, if any, received from any member of the Board.

The Committee will also ensure that the incumbent fulfills such other criteria with regard to age and other qualifications as laid down under the Companies Act, 2013 or other applicable laws.

Remuneration for the CEO, Managing Director / Whole Time Director

- i. At the time of appointment or re-appointment, the CEO, Managing Director / Whole Time Director, shall be paid such remuneration as may be mutually agreed between the Companies (which includes the N&R Committee and the Board of Directors) and the CEO, Managing Director / Whole Time Director, within the overall limits prescribed under the Companies Act, 2013.
- ii. The remuneration shall be subject to the approval of the Members of the Company in General Meeting.
- iii. The remuneration of the CEO, Managing Director / Whole Time Director, component comprises salary allowances, perquisites, amenities and retrial benefits.

Remuneration Policy for the Senior Management Employees

- 1. In determining the remuneration of the Senior Management Employees (i.e. KMPs and Executive Committee Members) the N&R Committee shall ensure / consider the following:
 - i. The relationship of remuneration and performance benchmark is clear;
 - ii. The remuneration component comprising salaries, perquisites and retirement benefits;
 - iii. The remuneration including annual increment is decided based on the criticality of the roles and responsibilities, the Company's performance vis-à-vis the annual budget achievement.
 - iv. N&R Committee will carry out the individual performance review based on the standard appraisal matrix and shall take into account the appraisal score card and other factors, whilst recommending the annual increment.

AUDIT COMMITTEE

A qualified and independent Audit Committee of the Board of the company is functioning. It monitors and supervises the Management's financial reporting process with a view to ensure accurate and proper disclosure, transparency and quality of financial reporting. The committee reviews the financial and risk management policies and also the adequacy of internal control systems and holds discussions with Statutory Auditors and Internal Auditors. This is enhancing the credibility of the financial disclosures of the company and also provides transparency.

The company continued to drive immense benefit from the deliberation of the Audit Committee comprising of three Directors, **Mr. T.S. Raghavan, Mr. Niranjan R. Jagtap** and **Mr. K.S. Ravindranath** who are highly experienced and having knowledge in project finance,



accounts and company law. Mr. T.S. Raghavan is the Chairman of the Audit Committee. The Company Secretary acts as the Secretary of the Audit Committee. The details regarding the number of Audit Committee meeting convened during the year under review and the attendance details of the members are mentioned in the Corporate Governance Report. There is no incident where the Board had not accepted any recommendation of the Audit Committee during the year under review.

DISCLOSURE UNDER THE SEXUAL HARASSMENT OF WOMEN AT WORK PLACE (PREVENTION, PROHIBITION AND REDRESSAL) ACT 2013

The Company has in place an Anti-Sexual Harassment Policy in line with the requirement of the Sexual Harassment of Women at the Workplace (Prevention Prohibition & Redressal) Act 2013. Internal Complaints Committee (ICC) has been set up to redress complaints received regarding sexual harassment. All employees (Permanent, contractual, temporary, trainees) are covered under this policy.

The following is a summary of sexual harassment complaints received and disposed of during the year 2014-2015.

No. of complaints received during the year: Nil

No. of Complaints disposed of during the year: Nil

PREVENTION OF INSIDER TRADING:

The Company has adopted a Code of Conduct as per the Guidelines issued by the Securities and Exchange Board of India for Prevention of Insider trading with a view to regulate trading in securities by the Directors and designated employees of the Company. The Code prohibits the purchase or sale of Company shares by the Directors and the designated employees while in possession of unpublished price sensitive information in relation to the Company and during the period when the Trading Window is closed.

The Board of Directors and the designated employees have confirmed compliance with the Code.

THE RATIO OF THE REMUNERATION OF EACH DIRECTORS TO THE MEDIAN REMUNERATION OF THE EMPLOYEES OF THE COMPANY FOR THE FINANCIAL YEAR 2014-15 ARE GIVEN BELOW

Name of the Directors	Ratio to Median Employee's remuneration
Mr. Bala V. Kutti - Chairman	0.54
Mr. Niranjan R. Jagtap Independent Director	0.72
Mr. T.S. Raghavan Independent Director	0.81
Mr. K.S. Ravindranath - Whole Time Director	13.04

THE PERCENTAGE INCREASE IN REMUNERATION OF DIRECTORS, KMP AND MEDIAN EMPLOYEE FOR THE FINANCIAL YEAR 2014-15

There is no increase in remuneration to the Directors, KMP and median employee during the financial year 2014-15

DETAILS OF DIRECTORS OR KEY MANAGERIAL PERSONNEL WHO WERE APPOINTED OR HAVE RESIGNED DURING THE YEAR

Nomination of Exim Bank Director Mr. K. Ajitkumar, was withdrawn by the Bank with effect from 28th November 2014 and Ms. Alice Chhikara was appointed as additional Director as on 29th July 2015. There is no new appointment or resignation of KMP of the Company during the under review.

PARTICULARS OF LOANS, GUARANTEE OR INVESTMENTS:

The loan was provided to Indus Finance Ltd and its outstanding as on 31.3.2015 is Rs. 16.51 Crores. No Guarantee is outstanding as on 31.3.2015 nor provided by the Company during the year under review. With respect to investments details are provided under note No. 10 of notes on accounts under non-current investments.

BUSINESS RISK MANAGEMENT:

The Company has developed a Risk Management Policy by identifying the elements of risk which are mentioned below. The risk management approach at various levels inclining documentation and reporting seeks to create transparency, minimize adverse impact on the business objectives and enhance the company's competitive advantage.

Project Risks:

It is a high capital intensive in nature and therefore could be exposure to time and cost overruns. To mitigate these risks, the project management team, and the project accounting and governance frame work has been further strengthened.

Competition risks:

The industry is becoming intensely competitive with the foray of new entrants. To mitigate this risk, the Company is leveraging on its expertise, experience and its created capacities to increase market share, enhance brand visibility. It would also leverage its infrastructure and commercial team to offer value to its customers.

Occupational Health and Safety Risks:

Safety of the employees and workers is of utmost importance to the company. To reinforce the safety culture in the company, it has identified Occupational Health &Safety as one of its focus areas. Various training programs have been conducted and OH&S Competencies are integrated in to job descriptions of all Top Management and Safety Professionals.

BOARD EVALUATION:

Pursuant to the provisions of the companies Act 2013, and Clause 49 of the Listing Agreement, the Board has carried out an annual performance evaluation of its own performance the directors

INDOWIND ENERGY LIMITED

individually as well as the evaluation of the of its Audit, nomination and remuneration and compliance committees. The manner in which the valuation has been carried out has been explained in the Corporate Governance report.

DEPOSITS:

During the year under review the company has not accepted any deposits from the public with in the ambit of section 73 of the companies Act, 2013 and The companies (Acceptance of Deposits)Rules,2014.

DETAILS OF SIGNIFICANT AND MATERIAL ORDERS PASSED BY THE HON'BLE HIGH COURT OF MADRAS

To our Application filed before the Hon'ble High Court of Madras in the matter against Suzlon Infrastructure Services Ltd, (Now merged with holding Company M/s. Suzlon Energy Ltd) for appointment of Arbitrator in respect of the claim against them for loss of guaranteed generation, the Hon'ble High Court of Madras on 27th February 2015 has ordered appointment of Hon'ble Justice (Retd.) High Court of Madras, Mr. K.Chandru, as the Sole Arbitrator and pass an award as expeditiously as possible, preferably within a period of six months from the date of receipt of the Order.

WHISTLE BLOWER POLICY

The Company has a whistle blower policy to deal with instance of fraud and mismanagement if an any. The detail of the policy is explained in the Corporate Governance Report and posted on the website of the company

FINANCIAL STATEMENTS OF THE SUBSIDIARY COMPANY INDOWIND POWER PVT. LTD, (IPPL)

IPPL has substantially contributed to the turnover of your company for the year under review. The Authorized Capital of the Company is Rs. 1,50,00,000/- comprises of 15,00,000 equity shares of Rs. 10/- each. The issued and Paid up capital of the company comprises of 11,36,960 equity shares of Rs. 10/- each amounting to INR.11,369,600 in which Indowind Energy Ltd holds 8,36,560 equity shares of Rs. 10/- each consisting of 73.58% of the total paid up capital.

FINANCIAL HIGHLIGHTS AND PERFORMANCE

INR. In Million

PARTICULARS	2014-15	2013-14
Total Income	10.58	14.19
Total Expenses	10.48	14.05
Profit before Tax	0.10	0.14
Tax	0.03	0.04
Profit After Tax	0.07	0.10

INDUSTRIAL RELATIONS AND PARTICULARS OF EMPLOYEES

As of 31st March 2015, Your Company has 78 employees on its rolls at different locations including Senior Management Personnel, Engineers, Technicians and Trainees. The employees will be inducted in to permanent services of the Company after training; to fill up vacancies as when arises. Your company has not issued any shares under Employees' Stock option Scheme during the year under review.

VARIATIONS IN THE MARKET CAPITALISATION OF THE COMPANY, PRICE EARNINGS RATIO AS AT THE CLOSING DATE OF THE CURRENT FINANCIAL YEAR AND PREVIOUS FINANCIAL YEAR:

Particulars	March 31,2015	March 31,2014	% Change
Market Capitalization (Rs.)	38,40,93,560/-	31,31,97,786/-	22.63
Price earnings ratio	214	349	(38.68)

PERCENTAGE OF INCREASE OR DECREASE IN THE MARKET QUOTATION OF THE SHARES IN COMPARISON TO THE RATE AT WHICH THE COMPANY CAME OUT WITH THE LAST PUBLIC OFFER:

Price of Public offer Rs. 65, Market Price as on 31.3.2015 - Rs. 4.28, difference (Rs.60.72) (93.41%)

THE KEY PARAMETERS FOR ANY VARIABLE COMPONENT OF REMUNERATION AVAILED BY THE DIRECTORS:

None.

THE RATIO OF THE REMUNERATION OF THE HIGHEST PAID DIRECTOR TO THAT OF THE EMPLOYEES WHO ARE NOT DIRECTORS BUT RECEIVE REMUNERATION IN EXCESS OF THE HIGHEST PAID DIRECTOR DURING THE YEAR:

None.

LIST OF EMPLOYEES WHO ARE IN RECEIPT OF REMUNERATION MORE THAN THE STIPULATED AMOUNT MENTIONED UNDER RULE 5 (2) OF COMPANIES (APPOINTMENT AND REMUNERATION) RULES 2014

None.

AFFIRMATION THAT THE REMUNERATION IS AS PER THE REMUNERATION POLICY OF THE COMPANY:

The Company affirms remuneration is as per the remuneration policy of the Company.

CORPORATE GOVERNANCE

Your Company has complied with the requirements regarding Corporate Governance as required under revised clause 49 of the Listing agreement entered in with the Stock exchanges where the Company's shares are listed. A Report on the Corporate Governance in this regard is made as a



part of this Annual Report and a certificate from the Auditors of Your Company regarding compliance of the conditions of the Corporate Governance is attached to this report.

LISTING OF EQUITY SHARES

Your Company's equity shares are continued to be listed on the Bombay Stock Exchange Ltd, Mumbai and National Stock Exchange of India Ltd., Mumbai, FCCBs are listed at Singapore Exchange Securities Trading Ltd., (SGXST), GDRs are listed at Luxembourg Stock Exchange at Luxembourg during the year under review.

AUDITORS

M/s.V.Ramaratnam & Co. retire at the conclusion of this Annual General Meeting and are eligible for reappointment.

EXTRACT OF ANNUAL RETURN

As provided in Sec 92 (3) of the Act the extract of annual return is given in Annexure (1) of this report in the format Form MGT 9, which forms part of this report.

TRANSACTIONS WITH RELATED PARTIES

Detailed information is provided with respect to the list of related parties under note No. 27.7.a of the notes on accounts and with respect to transactions with related parties are given in detailed under note No. 27.7.b of the notes on accounts in the format Form AOC-2, which forms part of this report in Annexure (2).

SECRETARIAL AUDIT

Mr. R. Kannan PCS is the secretarial auditor of the company for the year under review and his report is attached with this in the format Form MR-3, which forms part of this report in Annexure (3).

ADEQUACY OF INTERNAL CONTROL

Your Company has effective and adequate internal control systems in combination with delegation of powers. The control system is also supported by internal audits and management reviews with documented policies and procedures.

M/s. S. Vasudevan & Associates are the Internal Auditors to continuously monitor and strengthen the financial control procedures in line with the growth operations of the Company.

PARTICULARES REQUIRED UNDER SECTION 134 OF THE COMPANIES ACT, 2013 AND ITS COMPANIES (ACCOUNTS) RULES 2014

The particulars required to be given in terms of section 134 of the Companies Act, 2013 and its Companies (Accounts) Rules, 2014, regarding conservation of Energy, Technology Absorption, Foreign Exchange Earnings and Foreign Exchange outgo are not applicable to Your Company.

ACKNOWLEDGEMENT

The Directors wish to place on record their sincere thanks and gratitude to all its Bond holders, Share holders, Bankers, State Governments, Central Government and its agencies, statutory



bodies, suppliers, and customers, for their continued co-operation and excellent support extended to the Company from time to time.

Your Directors place on record their utmost appreciation for the sincere and devoted services rendered by the employees at all levels.

For and on behalf of BOARD OF DIRECTORS OF INDOWIND ENERGY LIMITED

Place: Chennai - 600 034 Date: 5th August 2015.

Bala V. Kutti Chairman

Annexure - 1 EXTRACT OF ANNUAL RETURN

as on the financial year ended 31st March 2015

[Pursuant to section 92(3) of the Companies Act, 2013 and rule 12(1) of the Companies (Management and Administration) Rules, 2014]

Form No. MGT-9

I. REGISTRATION AND OTHER DETAILS:

CIN	L40108TN1995PLC032311
Registration Date	19.07.1995
Name of the Company	INDOWIND ENERGY LIMITED
Category / Sub-Category of the Company	Company limited by shares / Indian non Government Company
Address of the Registered office and contact details	No.114, Kothari Building, IV Floor, M.G. Road, Nungambakkam, Chennai – 600 034.
Whether listed company	Yes
Name, Address and Contact details of Registrar and Transfer Agent, if any	Bigshare Services Pvt. Ltd. CIN: U99999MH1994PTC076534 E-2/3, Ansa Industrial Estate, Saki Vihar Road, Saki Naka, Andheri (East), Mumbai 400 072

II. PRINCIPAL BUSINESS ACTIVITIES OF THE COMPANY

All the business activities contributing 10 % or more of the total turnover of the company shall be stated:-

SI. No.	Name and Description of main products / services	NIC Code of the Product/ service	% to total turnover of the company
1	Power Generation	Power	100

III. PARTICULARS OF HOLDING, SUBSIDIARY AND ASSOCIATE

COMPANIES

_	Name and Address of the Company	CIN/GLN	Holding/ Subsidiary/ Associate	% of shares held	Applicable Section
1	INDOWIND POWER PVT. LTD No.114, Kothari Building, IV Floor, M.G. Road, Nungambakkam, Chennai 600 034.	U40103TN2010PTC077068	subsidiary	73.58	2 (87)



IV. SHARE HOLDING PATTERN (Equity Share Capital Breakup as percentage of Total Equity)

I Category-wise Share Holding

Category of Shareholders	No. of Shares held at the beginning of the year		No. of Shares held at the end of the year				% Change during the year		
	Demat	Physical	Total	% of Total Shares	Demat	Physical	Total	% of Total Shares	
A. Promoters									
(1) Indian									
a)a) Individual/ HUF	7797490	-	7797490	8.69	7797490	-	7797490	8.69	-
b) Central Govt	-	-	-	-	-	-	-	-	-
c) State Govt (s)	-	-	-	-	-	-	-	-	-
d) Bodies Corp.	21500572	4883154	26383726	29.40	22896599	4883154	27779753	30.96	1.56
e) Banks / FI	-	-	-	-	-	-	-	-	-
f) Any Other.	-	-	-	-	-	-	-	-	-
Sub-total (A) (1):	29298062	4883154	34181216	38.09	30694089	4883154	35577243	39.65	1.56
(2) Foreign									
a) NRIs - Individuals	756000	-	756000	0.84	756000	-	756000	0.84	-
b) Other - Individuals	-	-	-	-	-	-	-	-	-
c) Bodies Corporate	-	-	-	-	-	-	-	-	-
d) Banks / FI	-	-	-	-	-	-	-	-	-
f) Any Other.	-	-	-	-	-	-	-	-	-
Sub-Total (A)(2):	756000	-	756000	0.84	756000	-	756000	0.84	-
Total Shareholding of									
Promoters (A) = (A)(1)+(A)(2)	30054062	-	34937216	38.93	31450089	-	36333243	40.49	1.56
B. Public									
Shareholding									
(1) Institutions	-	-	-	-	-	-	-	-	-
a) Mutual Funds / UTI	1	-	-	-	-	-	-	-	-
b) Banks / FI	225000	-	225000	0.25	225000	-	225000	0.25	-
c) Central Govt.	-	-	-	-	-	-	-	-	-
d) State Govt.(s)	-	-	-	-	-	-	-	-	-
e) Venture Capital Funds	-	_	-	-	-	-	-	-	-
f) Insurance									
Companies	-	-	-	-	-	-	-	-	-
g) FIIs	-	-	-	-	-	-	-	-	-
h) Foreign Venture Capital Funds	-	-	-	-	-	-	-	-	-



INDOWIND ENERGY LIMITED

	1								
i) Others (specify)	-	-	-	-	-	-	-	-	-
Sub-Total (B)(1):	225000	-	225000	0.25	225000	-	225000	0.25	-
(2) Non-Institutions									
a) Bodies Corporate	8170974	-	8170974	9.11	8528265		8528265	9.50	0.39
i) Indian	-	-	-	-	-	-	-	-	-
ii) Overseas	-	-	-	-	-	-	-	-	-
b) Individuals									
i) Individual									
Shareholders									
holding nominal									
share capital upto 1 lakh	25599601	1374	25600975	28.53	 25606838	1345	25608183	28.53	_
ii) Individual	23333001	1374	23000373	20.55	23000030	1545	23000103	20.55	_
Shareholders holding									
nominal share capital									
in excess of 1 lakh	18072878	-	18072878	20.14	17346515	- '	7346515	19.33	(0.81)
c) Others (specify)									
i) Shares held by									
Pakistani citizens									
vested with the									
Custodian of Enemy Property									
ii) Other Foreign	_	_	_	-	_	_	_	_	_
Nationals	_	_	_	_	_	_	_	_	_
iii) Foreign Bodies	_	_	_	_	_	_	_	_	_
iv) NRI	1829940		1829940	2.04	1509580		1509580	1.68	(0.36)
v) Clearing Members /									(0.00)
Clearing House	865443	-	865443	0.96	151640		151640	0.17	(0.79)
vi) Trusts	-	-	-	-	_	_	-	_	` - ´
vii) Directors / Relative									
& Friends	6600	32460	39060	0.04	6600	32460	39060	0.04	-
viii) Foreign Portfolio									
Investor Corporate	-	-	-	-	-	-	-	-	-
ix) Qualified Foreign									
Investor	-	-	-	-	-	-	-	-	-
Sub-Total (B)(2):	54545436	33834	54579270	60.82	53149438	33805	3183243	59.26	(1.56)
Total Public									
Shareholding									
() () () () ()	54770436	33834	54804270	61.07	53374438	33805	3408243	59.51	(1.56)
C. Shares held by									
Custodian for									
GDRs &									
ADRs	-	- 	[<u>-</u>	-	l	-		-	-
Grand Total (A+B+C)	84824498	4916988	89741486	100	84824527	49169598	39741486	100	-

ii) Shareholding of Promoters

<u> </u>								
SI.	SI		areholding at inning of the		Sha	reholding at t of the year		% change in share-holding during the year
No.	Shareholders Name	No. of Shares	% of total shares of the Company	% of Shares Pledged/ encumbered to total shares	No. of Shares	% of total shares of the Company	% of Shares Pledged / encumbered to total shares	
1	INDUS FINANCE LTD	6421765	7.16	-	6421765	7.16	-	-
2	LOYAL CREDIT &							
	INVESTMENTS LTD	8125348	9.05	4.46	8125348	9.05	4.46	-
3	BALA VENCKAT KUTTI	5437495	6.06	-	5437495	6.06	-	-
4	K.S.RAVINDRANATH	1784995	1.99	-	1784995	1.99	-	-
5	KARUMUTHU FINANCE PVT. LTD*	6067481	6.76	-	-	-	-	0.09
6	IND ECO VENTURES LTD*	-	-	-	6145653	6.85	-	
7	MANOHARAN V KUTTI	756000	0.84	-	756000	0.84	-	-
8	K.B.PRATHADEVI	575000	0.64	-	575000	0.64	-	-
9	INDUS CAPITAL PVT. LTD	495000	0.55	-	495000	0.55	-	-
10	SOURA CAPITAL PVT. LTD	5274132	5.88	-	6591987	7.35	-	1.4
	Total	34937216	38.93	4.46	36333243	40.49	4.46	1.56

^{*} Karumuth Finance Pvt. Ltd merged with Ind Eco Ventures Ltd,

iii) Change in Promoters' Shareholding

Shareholding a	Cumulative Shareholding during the year			
Soura Capital Pvt. Ltd,	No. of Shares	% of total shares of the Company	No. of Shares	% of total shares of the Company
At the beginning of the year	5274132	5.88	6591987	7.35
Date: 13/06/2014 (Market Purchase)	620000	0.69	5894132	6.57
Date: 23/01/2015 (Market Purchase)	38000	0.04	5932132	6.61
Date: 30/01/2015 (Market Purchase	16750	0.02	5948882	6.63
Date: 27/03/2015 (Market Purchase	643105	0.72	6591987	7.35
At the end of the year	6591987	7.35	6591987	7.35



iv) Shareholding Pattern of Top Ten Shareholders (Other than Directors, Promoters and Holders of GDRs and ADRs)

SI.		Shareholdi beginning		Shareholding at the end of the year	
No.	Top 10 Shareholders*	No. of Shares	% of total shares of the Company	No. of Shares	% of total shares of the Company
1	Commendam Investments Pvt. Ltd.	3515548	3.92	3686433	4.11
2	Ajit Singh	530000	0.59	520000	0.58
3	Karvy Stock Broking Ltd	387316	0.43	421251	0.47
4	EktaRajul Patel	361609	0.39	354609	0.40
5	Shakuntla Gupta	0	0.00	354226	0.39
6	ShriParasram Holdings Pvt. Ltd,	257308	0.29	328100	0.37
7	K R Gupta	256008	0.29	256008	0.29
8	Ganesh Vishnu Nalawade	200001	0.22	235405	0.26
9	Alwin Ashok Alva	92833	0.10	232231	0.26
10	Corporation Bank	225000	0.25	226000	0.25

^{*} The shares of the Company are traded on a daily basis and hence the date wise increase / decrease in shareholding is not indicated Shareholding is consolidated based on permanent account number (PAN) of the shareholder.



v) Shareholding of Directors and Key Managerial Personnel

SI.	For Each of the	Shareholding at the beginning of the year		Cumulative Shareholding during the year		
No.	Directors and KMP	No. of Shares	% of total shares of the Company	No. of Shares	% of total shares of the Company	
	Directors					
1	Mr. Bala V. Kutti, Chairman					
	At the beginning of the year	5437495	6.06	5437495	6.06	
		There is no change in Directors' Shareholding between 01.04.2014 to 31.03.2015				
	At the end of the year	5437495	6.06	5437495	6.06	
2	Mr. K.S. Ravindranath, Whole Time Director & KMP					
	At the beginning of the year	1784995	1.99	1784995	1.99	
		There is	s no change in D	irectors' Shareh	olding between	
			01.0	04.2014 to 31.03	.2015	
	At the end of the year	1784995	1.99	1784995	1.99	
3	Mr. Niranjan R. Jagtap, Director					
	At the beginning of the year	-	-	-	-	
	At the end of the year	-	-	-	-	
4	Mr. T.S. Raghavan, Director	-	-	-	-	
	At the beginning of the year	-	-	-	-	
	At the end of the year					

		Name of the Key Managerial Personnel				
SI.	Key Managerial Personal	Sharehold beginning		Cumulative Shareholding during the year		
No.		No. of Shares	% of total shares of the Company	No. of Shares	% of total shares of the Company	
	Mr. K.K. Dinakar					
	At the beginning of the year	258	0.00	258	0.00	
		There is no change Shareholding between 01.04.2014 to 31.03.2015				
	At the end of the year	258	0.00	258	0.00	
	Mr. S. Diraviam					
	At the beginning of the year	4800	0.005			
	Date: 27/10/2014	3800	0.004			
	Date: 3/1/2015	0	0.00			
	At the end of the year	0	0.00	0	0.00	



V. INDEBTEDNESS

Indebtedness of the Company including interest outstanding/accrued but not due for payment

	Secured Loans excluding deposits (Rs.)	Unsecured Loans (Rs.)	Deposits (Rs.)	Total Indebtedness Crores
Indebtedness at the beginning of the financial year				
i) Principal Amount	79,19,34,936	62,15,90,065	NIL	141.35
ii) Interest due but not paid	NIL	NIL	NIL	NIL
iii) Interest accrued but not due	NIL	NIL	NIL	NIL
Total (i+ii+iii)	79,19,34,936	62,15,90,065	NIL	141.35
Change in Indebtedness during the financial year				
Addition 8,57,32,484	NIL	NIL	8.58	
Reduction	11,10,88,064	NIL	NIL	11.11
Net Change	(2,53,55,580)	NIL	NIL	(2.53)
Indebtedness at the end of the financial year				
i) Principal Amount	76,65,79,356	62,15,90,065	NIL	138.82
ii) Interest due but not paid	NIL	NIL	NIL	NIL
iii) Interest accrued but not due	NIL	NIL	NIL	NIL
Total (i+ii+iii)	76,65,79,356	62,15,90,065	NIL	138.82

VI. REMUNERATION OF DIRECTORS AND KEY MANAGERIAL PERSONNEL

A. Remuneration to Managing Director, Whole-time Directors and/or Manager:

Particulars of Remuneration	Mr. K.S.Ravindranath	
	vvnoie Time Director	Lakhs
Gross Salary	Rs.	
(a) Salary as per provisions contained in Section 17(1) of the		
Income Tax Act, 1961	14,02,008	14.02
(b) Value of perquisites under Section 17(2) Income Tax Act, 1961	38,760	0.39
(c) Profits in lieu of salary under Section 17(3) Income Tax Act, 190	61 NIL	NIL
Stock Options	NIL	NIL
Sweat Equity	NIL	NIL
Commission		
- as % of profit	NIL	NIL
- others, specify	NIL	NIL
Others, please specify		
i. Deferred bonus (pertaining to the		
current Financial year payable in 2018)	NIL	NIL
ii. Retrials	NIL	NIL
Total (A)	14,40,768	14.41
	Gross Salary (a) Salary as per provisions contained in Section 17(1) of the Income Tax Act, 1961 (b) Value of perquisites under Section 17(2) Income Tax Act, 1961 (c) Profits in lieu of salary under Section 17(3) Income Tax Act, 1961 Stock Options Sweat Equity Commission - as % of profit - others, specify Others, please specify i. Deferred bonus (pertaining to the current Financial year payable in 2018) ii. Retrials	Whole Time Director Gross Salary Rs. (a) Salary as per provisions contained in Section 17(1) of the Income Tax Act, 1961 (b) Value of perquisites under Section 17(2) Income Tax Act, 1961 (c) Profits in lieu of salary under Section 17(3) Income Tax Act, 1961 NIL Stock Options NIL Sweat Equity NIL Commission - as % of profit NIL - others, specify NIL Others, please specify i. Deferred bonus (pertaining to the current Financial year payable in 2018) NIL

B. Remuneration to other Directors:

1. Independent Directors

Sr.	Particulars of Remuneration	Name o	Total Amount	
No.				Lakhs
		Mr. Niranjan R. Jagtap	Mr. T.S. Raghavan	
		Rs.	Rs.	
1	-Fee for attending			
	Board/Committee			
	Meetings	80,000	90,000	1.70
2	-Commission	NIL	NIL	NIL
3	- Others, please			
	specify	NIL	NIL	NIL
	Total (B)(1)	80,000	90,000	1.70

2. Other Non-Executive Directors

Sr. No.	Particulars of Remuneration	Name o	Total Amount Lakhs	
		K V Bala	Authorised Director from Exim Bank	
		Rs.	Rs.	
1	-Fee for attending Board/ Committee Meetings	60,000	10,000	0.70
2	-Commission	NIL	NIL	NIL
3	- Others, please specify	NIL	NIL	NIL
	Total (B)(1)	60,000	10,000	0.70

C. REMUNERATION TO KEY MANAGERIAL PERSONNEL OTHER THAN MD/MANAGER/WTD

Sr. No.	Particulars of Remuneration	Key Managerial Personnel				
		Mr. K.K. Dinakar Chief Financial Officer	Mr. S. Diraviam Company Secretary & Head Compliance	Total Amount Lakhs		
	Gross Salary (Rs.)	18,06,308	15,73,000	33.79		
	TOTAL	18,06,308	15,73,000	33.79		

VII. PENALTIES / PUNISHMENT / COMPOUNDING OF OFFENCES:

There were no penalties, punishment or compounding of offences during the year ended March 31, 2015

ANNEXURE 2 FORM NO. AOC -2

(Pursuant to clause (h) of sub-section (3) of section 134 of the Act and Rule 8(2) of the Companies (Accounts) Rules, 2014.

INTRODUCTION

Form for Disclosure of particulars of contracts/arrangements entered into by the company with related parties referred to in sub section (1) of section 188 of the Companies Act, 2013 including certain arms length transaction under third proviso thereto.

1. Details of contracts or arrangements or transactions not at Arm's length basis.

There were no contracts or arrangements or transactions entered into during the year ended March 31, 2015, which were not at Arm's length basis.

2. Details of contracts or arrangements or transactions at Arm's length basis.

Nature of Related Party	Nature of Relationship	Salient Terms	Amount (in Rupees)
Nature of Contract			
Power Share			
- Indowind Power Private Limited	Subsidiary	Power Share	84,364,977
- Indus Finance Limited	Associates	Power Share	1,969,019
- Ind Eco Ventures Ltd	Associates	Power Share	1,949,163
- Bekae Properties Pvt. Ltd.	Associates	Power Share	1,642,062
- Everon Power Pvt. Ltd. Interest Income	Associates	Power Share	2,474,662
- Indus Finance Ltd	Associates	Loan Interest	19,148,544
Investments	Associates	Loan interest	19,140,544
Indowind Power Private Ltd	Subsidiary	Not Applicable	8,365,600
Capital Advances Acquisition of			
6MW wind project		l	
Indus Finance Ltd.	Associates	Advances	99,232,716
Ind Eco Ventures Ltd	Associates	Advances	209,935,663
Bekae Properties Pvt. Ltd.	Associates	Advances	102,106,738
Capital Advances/ Guarantee			
Deposits - Secured	A	A .1	0.005.400
Everon Power Pvt. Ltd.	Associates	Advances	2,365,196
- Loyal Credit & Investments Ltd.	Associates	Advances	82,447,795
- Indus Finance Limited	Associates	Advances	165,110,797
Other Current Assets			705.000
- Indus Finance Limited	Associates		795,202
- Loyal Credit & Investments Ltd	Associates		807,381
- Long Term trade advances	Cubaidian,	Trada Advan	E0 404 204
- Indowind Power Pvt. Ltd.	Subsidiary	Trade Advances	50,401,224
- Bekae Properties Pvt. Ltd.	Associates	Trade Advances	20,976
- Indonet Global Ltd.	Associates	Trade Advances	67,312

ANNEXURE 3 Form No.MR-3

SECRETARIAL AUDIT REPORT

FOR THE FINANCIAL YEAR ENDED MARCH 31, 2015

[Pursuant to section 204(1) of the Companies Act, 2013 and rule No.9 of the Companies (Appointment and Remuneration of Managerial Personnel) Rules, 2014]

To.

The Members, Indowind Energy Limited

I have conducted the secretarial audit of the compliance of applicable statutory provisions and the adherence to good corporate practices by M/s Indowind Energy Limited (hereinafter called the company). Secretarial Audit was conducted in a manner that provided me/us a reasonable basis for evaluating the corporate conducts/statutory compliances and expressing my opinion thereon.

Based on my verification of M/s Indowind Energy Limited's books, papers, minute books, forms and returns filed and other records maintained by the company and also the information provided by the Company, its officers, agents and authorized representatives during the conduct of secretarial audit, I hereby report that in my opinion, the company has, during the audit period covering the financial year ended on March 31, 2015 complied with the statutory provisions listed hereunder and also that the Company has proper Board-processes and compliance-mechanism in place to the extent, in the manner and subject to the reporting made hereinafter:

I have examined the books, papers, minute books, forms and returns filed and other records maintained by M/s Indowind Energy Limited ("the Company") for the financial year ended on March 31, 2015 according to the provisions of:

- (i) The Companies Act, 2013 (the Act) and the rules made thereunder;
- (ii) The Securities Contracts (Regulation) Act, 1956 ('SCRA') and the rules made thereunder;
- (iii) The Depositories Act, 1996 and the Regulations and Bye-laws framed thereunder;
- (iv) Foreign Exchange Management Act, 1999 and the rules and regulations made thereunder to the extent of Foreign Direct Investment, Overseas Direct Investment and External Commercial Borrowings is not applicable for the year under review.
- (v) The following Regulations and Guidelines prescribed under the Securities and Exchange Board of India Act, 1992 ('SEBI Act'):-
 - (a) The Securities and Exchange Board of India (Substantial Acquisition of Shares and Takeovers) Regulations, 2011;
 - (b) The Securities and Exchange Board of India (Prohibition of Insider Trading) Regulations, 1992;



- (c) The Securities and Exchange Board of India (Issue of Capital and Disclosure Requirements) Regulations, 2009;
- (d) The Securities and Exchange Board of India (Registrars to an Issue and Share Transfer Agents) Regulations, 1993 regarding the Companies Act and dealing with client;
- (vi) The other laws as may be applicable specifically to the company
 - (a) Electricity Act, 2003
 - (b) Essential Commodities Act, 1955

I have also examined compliance with the applicable clauses of the Listing Agreements entered into by the Company with the Stock Exchanges in India

During the period under review the Company has complied with the provisions of the Act, Rules, Regulations, Guidelines, Standards, etc. mentioned above subject to the following observations:

- (a) In respect of Appointment of Key Managerial Personnel as prescribed under Section 203 of Companies Act, 2013, the Company is yet to appoint Chief Financial Officer for the Company
- (b) System for monitoring Insider Trading should be strengthened. Inter-se Transfers / Share Transfers within Group Companies to be regularised. The company has to devise a Policy for regulating and monitoring Insider Trading and the same should be circulated to all Designated Persons and employees of the Company.
- (c) The company has entered into Related Party Transactions during the year. As declared by them, the transactions are in the ordinary course of business at arm's length price
- (d) The Company has transferred funds to Related Parties during the year which needs to be regularised as per the Companies Act.

I report that there were no actions / events in pursuance of

- (a) The Securities and Exchange Board of India (Issue and Listing of Debt Securities) Regulations, 2008;
- (b) The Securities and Exchange Board of India (Employee Stock Option Scheme and Employee Stock Purchase Scheme) Guidelines, 1999;
- (c) The Securities and Exchange Board of India (Delisting of Equity Shares) Regulations, 2009; and
- (d) The Securities and Exchange Board of India (Buyback of Securities) Regulations, 1998;

requiring Compliance thereof by the Company during the year under review and the Secretarial Standards issued by The Institute of Company Secretaries of India were not applicable during the year



The Board of Directors of the Company is duly constituted with proper balance of Executive Directors, Non-Executive Directors and Independent Directors. The changes in the composition of the Board of Directors that took place during the period under review were carried out in compliance with the provisions of the Act.

Adequate notice is given to all directors to schedule the Board Meetings, agenda and detailed notes on agenda were sent at least seven days in advance, and a system exists for seeking and obtaining further information and clarifications on the agenda items before the meeting and for meaningful participation at the meeting.

Majority decision is carried through while the dissenting members' views are captured and recorded as part of the minutes.

It is recommended to constitute a compliance management committee and to formulate a system to review the statutory compliances made or to be made by the Company under various applicable acts, rules, regulations on periodical basis under the in-charge of a responsible person in the senior most management cadre.

I further report that during the audit period, there were no other specific events/actions in pursuance of the above referred laws, rules, regulations, guidelines, standards, etc. having a major bearing on the company's affairs.

Signature:

R Kannan
Practicing Company Secretary

FCS No: 6718 C P No: 3363

Place: Chennai

Date: 5th August 2015

REPORT ON CORPORATE GOVERNANCE OF INDOWIND ENERGY LTD

INTRODUCTION

The company is complying with the mandatory requirements of the Code of Corporate Governance (Code) introduced by the Securities and Exchange Board of India (SEBI) and incorporated in Clause 49 of the Listing Agreement in all material aspects, stipulated for listed companies.

A) COMPANY'S PHILOSOPHY ON CODE OF CORPORATE GOVERNANCE

The company is committed to the highest standards of corporate governance in all its activities and business practices. The Company looks at Corporate Governance as a measure to ensure sustained better financial performance and to serve the shareholders by providing better service. The Company considers Corporate Governance in its widest sense. The Corporate Governance measures the delivery of Company's objects with a view to translate the ability, opportunity into reality and results. The Board ensures better implementation of the key elements in Corporate Governance like transparency, disclosure, internal controls etc. It takes feedback into account in its reviews of the principles of commitment and growth to ensure better improvement and growth.

The following is the report on the practices of the company on major aspects of corporate governance:

B) COMPOSITION OF THE BOARD

The company has complied with the corporate governance norms in terms of constitution of the board. The Board comprises of 5 Directors details are given in Table 1.

C) NUMBER OF BOARD MEETINGS

Indowind Energy Limited held 5 Board Meetings during the year ended 31st March 2015. These were on 30th May 2014, 11th August 2014, 11th November 2014, 12th December 2014 and 30th January 2015.

D) DIRECTORS'ATTENDANCE RECORD AND DIRECTORSHIP HELD

Details of the above are given in table 1.

Table 1: DETAILS ABOUT BOARD OF DIRECTORS OF INDOWIND ENERGY LIMITED

Name	Designation	Board Meetings held during the year	Board Meetings attended during the year	Whether attended last AGM	Other Directorship (in Public Limited Companies)
Mr. Bala V. Kutti	Chairman	5	4		 M/s.Ind Eco Ventures Ltd M/s.Indus Finance Ltd., M/s.Indonet Global Ltd. M/s.Loyal Credit & Investments Ltd



Mr. K.S.Ravindranath	Whole time Director	5	5	Yes	Nil	
Mr. Niranjan R Jagtap	* Independent Director	5	4	Yes	> M/s.Ind Eco Ventures Ltd	
Mr. T.S. Raghavan	* Independent Director	5	5	Yes	M/s.Tanfac Industries Ltd	
					M/s. Empee Sugars& Chemicals Ltd	
					M/s. Empee Distilleries Ltd	
					M/s. Hindustan Safe Deposit Lockers Ltd	
					M/s. Indus Finance Ltd	
Mr. K. Ajit Kumar	**Nominee Director	5	1	No	➤ M/s. Ucal Fuel Systems Ltd	
					M/s. Moser Baer India Ltd	

- (*) Independent Director means a Director who, apart from receiving a Director's remuneration does not have any other material pecuniary relationship or transactions with the company, its promoters, its management, or its subsidiaries, which in the judgment of the Board may affect the independence of judgment of the Director.
- (**) Nominated by Export Import Bank of India, Mumbai, with effect from 7th February 2014 and his resigned from the office of director of the company with effect from 28th November 2014.

None of the Directors is a member of more than 10 Board-level committees, or a Chairman of more than five such committees, as required under Clause 49 of the listing agreement.

E) INFORMATION SUPPLIED TO THE BOARD:

Among others, this includes:

- a) Annual operating plans and budgets and any updates.
- b) Quarterly financial results of the company
- c) Minutes of meeting of Audit Committee and other committees of the Board
- d) Materially important show cause, demand, prosecution and penalty notices
- e) Fatal or serious accidents of dangerous occurrences
- f) Any materially relevant default in financial obligations to and by the company.
- g) Any issue which involves possible public claims of substantial nature
- h) Transactions that involve substantial payment towards goodwill, brand equity or intellectual property
- i) Sale of material nature, of investments, assets, which is not in the normal course of business
- j) Any issue which involves possible public claims of substantial nature
- k) Non-compliance of any regulatory or statutory provision or listing requirements as well as shareholder services such as non-payment of dividend and delays in share transfer.



The Board of M/s. Indowind Energy Limited is routinely presented with information under the above heads whenever applicable and materially significant. These are submitted either as part of the agenda papers well in advance of the Board meetings or are tabled in the course of the Board meetings.

F) COMMITTEES OF THE BOARD

I) AUDIT COMMITTEE

A qualified and independent Audit Committee of the Board of the company is functioning. It monitors and supervises the Management's financial reporting process with a view to ensure accurate and proper disclosure, transparency and quality of financial reporting. The committee reviews the financial and risk management policies and also the adequacy of internal control systems and holds discussions with Statutory Auditors and Internal Auditors. This is enhancing the credibility of the financial disclosures of the company and also provides transparency.

The company continued to drive immense benefit from the deliberation of the Audit Committee comprising of three Directors, **Mr. T.S. Raghavan**, **Mr. Niranjan R. Jagtap and Mr. K.S. Ravindranath** who are highly experienced and having knowledge in project finance, accounts and company law. Mr. T.S. Raghavan is the Chairman of the Audit Committee. The Company Secretary acts as the Secretary of the Audit Committee. The minutes of each Audit Committee meeting are placed before, and discussed in full by the Board.

The Audit Committee met 4 times during the year ended 31st March 2015.

Attendance records of Audit Committee Members are given in Table 2.

Table 2:

Name of Director	No. of Meetings held	Meetings attended	
Mr. T.S. Raghavan	4	4	
Mr. Niranjan R.Jagtap	4	3	
Mr. K.S. Ravindranath	4	4	

The terms of reference of the Audit Committee are as follows:

- 1. Overseeing of the Company's financial reporting process and the disclosure of its financial information to ensure that the financial statement is correct, sufficient and credible.
- 2. Recommending to the Board the appointment, re-appointment and, if required, the replacement or removal of Auditor and the fixation of audit fees.
- 3. Approval of payment to Auditors for any other services rendered by them.
- 4. Reviewing with the management, the annual financial statements before submission to the Board for approval, with particular reference:
 - Matters required to be included in Director's responsibility statement to be included in the Board's report.
 - ii. Changes of any in accounting policies and practices and reasons for the same.
 - iii. Major accounting entries involving estimates based on the exercise of judgment by management.
 - iv. Significant adjustments made in the financial statement arising out of audit findings.
 - v. Compliance with listing and other legal requirements relating to financial statements.



- vi. Disclosure of any party transactions.
- vii. Qualifications in the draft audit report.

II) RISK MANAGEMENT COMMITTEE

Pursuant to section 134 (3) (n) of the Companies Act, 2013 & Clause 49 of the listing agreement, the Company has constituted a risk management committee.

The Risk management Committee comprises of

- 1. Mr. Bala V. Kutti Chairman
- 2. Mr. K.S. Ravindranath Whole Time Director
- 3. Ms. Allice Chhikara Director

It is an ongoing process within the organization. The management identifies and monitors the risk and takes proper action to minimize the risk. The Committee will meet as and when situation arises.

This Risk Management Committee will go into the various matters involving transactions of the company in assessing the various issues and recommend in devolving procedure and frame work in terms of Clause 49 of the listing agreement:

- (a) Forex Dealings
- (b) Position of collection of Outstanding's from Customers and Extending Credit Facilities to Customers
- (c) Inventory Control
- (d) Placing of Orders with Suppliers in respect of Critical components and High value items
- (e) Borrowings from Bankers by analyzing the need and interest charged by the Bankers and recommending the same to the Borrowing of the Board for its consideration.
- (f) External Borrowings
- (g) Capital outlay / Expansion of the company's activities
- (h) Statutory Obligations, Compliance, Legal Issues if any.
- (i) Budgetary allocation and analysis of variation with regard to Budget and actuals.
- (j) Diversification of activities and manufacture of new line of Products
- (k) Review of Internal Control

This Committee may also invite Consultants in the respective area of specialization for discussions if need be.

At present the Company has not identified any element of risk which may threaten the existence of the company

III) STAKE HOLDERS' RELATIONSHIP COMMITTEE

In line with the Companies Act 2013 / Clause 49 of Listing Agreement requirements, the nomenclature of this committee has been changed from Shareholders / Investors' Grievances Committee to Stake Holders' Relationship Committee.

This Committee comprises of the following members of the Board as take in Table 3.

Table 3:

Name	Designation	Status	No. of meetings held	No. of meetings attended
Mr.T.S. Raghavan	Chairman	Non-Executive and Independent Director	4	4
Mr.K.S.Ravindranath	Member	Whole Time Director	4	4
Mr.Niranjan R.Jagtap	Member	Non-Executive and Independent Director	4	4

The terms of reference of the Shareholders / Investors' Grievance Committee are as follows:

The shareholder / Investors grievance committee shall be responsible to look into redressal of the grievances of the shareholders and non receipt of dividend if any.

The Company has received nil complaint during this financial year 31st March 2015. Mr. S. Diraviam Company Secretary of the Company is the Compliance officer.

IV) NOMINATION AND REMUNERATION COMMITTEE

In line with the Companies Act 2013 / Clause 49 of Listing Agreement requirements, the nomenclature of this committee has been changed from Remuneration Committee to Nomination and Remuneration Committee

This Committee consists of the following members of the Board as stated in Table 4.

Table 4:

Name	Designation	Status
Mr.T.S.Raghavan	Chairman	Non-Executive and Independent Director
Mr. Bala V. Kutti	Member	Chairman
Mr.Niranjan R.Jagtap	Member	Non-Executive and Independent Director

The Committee met two times during the Financial Year 2013-14 i.e. on 11th November 2013 and 16th January 2014.

The terms of reference of the Remuneration Committee of our Company are as follows:

The Remuneration Committee shall have all necessary powers and authority to ensure appropriate disclosure on the remuneration of the whole-time Director and to deal with all elements of remuneration package of all directors. The remuneration paid to all is as per the Remuneration of the Company.

G) BOARD EVALUATION

Pursuant to the provisions of the Companies Act, 2013 and Clause 49 of the Listing Agreement, the Board has carried out the annual performance evaluation of its own performance, the Directors individually as well as the evaluation of the working of its Audit, Nomination and Remuneration and Compliance Committees. A structured questionnaire was prepared after taking into consideration inputs received from the Directors, covering various aspects of the Board's functioning such as adequacy of the composition of the Board and its Committees, Board culture, execution and performance of specific duties, obligations and governance.



A separate exercise was carried out to evaluate the performance of Individual Directors including the Chairman of the Board, who were evaluated on parameters such as level of engagement and contribution, independence of judgement, safeguarding the interest of the Company and its mandatory shareholders etc. The performance evaluation of the independent Directors was carried out by the entire Board. The performance evaluation of the Chairman and the Non independent Directors was carried out by the Independent Directors who also reviewed the performance of the Secretarial Department. The Directors expressed their satisfaction with the evaluation process.

H) WHISTLE BLOWER POLICY

Your Company has established a Whistle blower Policy to enable the stakeholders to report unethical behavior, actual or suspected fraud or violation of the companies' code of contact this policy provides adequate safe quads against victimization of Directors / Employees and provide direct access to the Chairman of the Audit Committee in exception cases. The protected disclosers if any reported under this policy will be appropriately and expeditiously investigated by Chairman.

Your Company here by affirms that no Director / Employee has been denied access to the Chairman of the Audit Committee and that no compliant was received during the year under review. The Whistle Blower policy has been disclosed on the company's website.

The Member of the Whistle blower Policy Committee consists of the following persons.

- 1. Mr. Sajan Site Engineer Nettur
- 2. Mr. G.D. Sharath Chandra Sr. Manager Gadag
- 3. Mr. C. Rajaram Site In charge Keel Veeranam

I) MANAGEMENT

Disclosure by the management to the Board

All details relating to financial and commercial transactions where Directors may have a pecuniary interest are provided to the Board, and interested Directors neither participate in the discussion, nor do they vote on such matters.

J) SHAREHOLDERS

a) Disclosure regarding appointment or re-appointment of Directors

According to the Articles of Association of the Company, not less than $1/3^{rd}$ of the Directors who are liable to retire by rotation, shall retire from office. All the Directors are eligible and are offering themselves for re-appointment as and when required.

The profile of the directors who are to be appointed are mentioned, in brief, in the notice convening the 20th Annual General Meeting.

b) Shareholding pattern of Directors:

As per our Memorandum, the Directors need not hold any Shares as Qualification Shares.

Details as to shareholding of the Directors are furnished in Table 5.

Table 5

Name of Director	No. of Shares held as on 31.3.2015	% of Paid-up Equity Share Capital	
Mr. Bala V. Kutti	54,37,495	6.06	
Mr.K.S.Ravindranath	1,784,995	1.99	
Mr.Niranjan R.Jagtap	NIL	NIL	
Mr.T.S.Raghavan	r.T.S.Raghavan NIL NIL		
Mr. K. Ajit Kumar	r. K. Ajit Kumar NIL NIL		
Total	72,22,490	8.05	

c) Registrar and Transfer Agent:

M/s. Big Share Services Pvt Ltd. who is registered with SEBI as a Category II Registrar, have been appointed as the registrar and share transfer agent of the company for both physical and electronic segment and have attended to share transfer formalities regularly.

d) General Body Meetings

Details of last three Annual General Meetings are given in Table (6)

Table 6

Year	Location	Date	Time
2013-14	Hotel 'Clarion, 25, Dr. Radhakrishnan Salai, Mylapore, Chennai 600 004	14/08/14	4.00 P.M
2012-13	Hotel 'Savera, 146, Dr. Radhakrishnan Salai, Mylapore, Chennai 600 017	27/09/13	4.00 P.M
2011-12	Hotel 'The Accord Metropolitan 35, G.N.Chetty Road, T.Nagar, Chennai 600 017	28/09/12	4.00 P.M

The following special resolution was passed in the previous general meeting.

Date of AGM	Subject
27.9.2013	Resolution under Sec. 198,269,309,310 and 311 Schedule XIII of the Companies Act 1956, for the re-appointment of Mr. K.S. Ravindranath, as the Whole time Director of the Company.

There were no resolutions requiring approval through postal ballot during the last year and at present no such resolution is being proposed to be passed.



e) Disclosures:

Disclosure on materially significant related party transactions i.e., transactions of the company of material nature, with its promoters, the Directors or the management, their subsidiaries or relatives, etc. that may have potential conflict with the interest of the Company at large.

f) General Shareholder Information:

i) 20th Annual General Meeting for the year 2015

Date	28 th September 2015
Time	4.00 P.M.
Venue	Hotel Accord Metropolitan, No.35, G.N. Chetty Road, T. Nagar, Chennai-600004.
Date of Book Closure	23 rd September 2015 to 28 th September 2015 (both days inclusive)
Registrar and Share Transfer Agent	M/s. Bigshare Services Pvt Ltd.

ii) Financial Calendar:

Adoption of the Quarterly Results for the quarter ending:

Quarter ending	Date of results adoption	
30 th June 2014	11 th August 2014	
30 th September 2014	11 th November 2014	
31 st December 2014	30 th January 2015	
31st March 2015	13 th June 2015	

iii) Listing on Stock Exchanges at

Bombay Stock Exchange Limited,	National Stock Exchange of India Limited,	
Registered Office: Floor 25,	Exchange Plaza, Bandra Kurla Complex,	
Phiroze Jeejeebhoy Towers, Dalal Street,	Bandra (E),	
Mumbai 400 001.	Mumbai 400 051.	

iv) Scrip Code

Bombay Stock Exchange Limited : 532894

National Stock Exchange of India Limited : INDOWIND

Demat ISIN Number in NSDL and CDSL : INE227G01018

v) Market Price Data

Month & Year	NSE		BSE	
	Share Price (Rs.)		Share Price (Rs.)	
	High	Low	High	Low
April 2014	4.00	3.30	4.03	3.40
May	5.85	3.60	6.03	3.61
June	8.05	5.10	8.00	5.20
July	7.40	4.85	7.49	4.93
August	5.35	4.60	5.35	4.62
September	5.25	3.90	5.25	3.96
October	4.45	3.80	4.57	3.91
November	4.80	4.00	4.82	4.00
December	4.65	3.85	4.57	3.86
January 2015	5.95	4.05	5.95	4.10
February	6.65	4.65	6.88	4.60
March	5.95	4.00	5.90	3.91

K) MEANS OF COMMUNICATION

As stipulated under Clause 41 of the Listing Agreement, the Quarterly Results are published in one English National Newspaper (News Today) and one Tamil Newspaper (Maalai Sudar) within 48 hours of the conclusion of the Board Meeting in which the results are approved. They are also displayed in the website of the Company www.indowind.com

The Company's website also displays official press/news releases and several other details/information of interest to various stakeholders, including the complete Annual Reports and shareholding pattern.

L) DISTRIBUTION OF SHAREHOLDING AS ON 31.3.2015

Range of Shares		Hol	ders	Shares		
From	То	No.	%	No.	%	
1	5000	25041	68.7034	42303540	4.7139	
5001	10000	4592	12.5988	39705020	4.4244	
10001	20000	2911	7.9867	46093460	5.1362	
20001	30000	1148	3.1497	30006910	3.3437	
30001	40000	590	1.6187	21620710	2.4092	
40001	50000	585	1.6050	28010750	3.1213	
50001	100000	826	2.2662	62182800	6.9291	
100001 and above		755	2.0714	627491670	69.9221	
Total		36448	100.0000	897414860	100.0000	



M) TOP 10 SHAREHOLDERS AS ON 31.3.2015

SL No	SHAREHOLDER NAME	HOLDING
1	Loyal Credit And Investments Ltd	8125348
2	Soura Capital Private Limited	6591987
3	Ind Eco Ventures Limited	6145653
4	Bala Venckat Kutti	5437495
5	Indus Finance Limited	6421765
6	Commendam Investments Private Limited	3686433
7	K. S. Ravindranath	1784995
8	Manoharan V Kutti	756000
9	K B Prathadevi	575000
10	Ajit Singh	520000



N) SHAREHOLDING PATTERN
Name of the Company: INDOWIND ENERGY LIMITED As on: 31.03.2015

	Statement Showing Shareholding Pattern Name of the Company : INDOWIND ENERGY LIMITED							
	Scrip C	ode : 5	32894	Quarter En	ded: 31st	March 2015		
Category	Category of Shareholder	Number	Total	Number of	Total shareholding as a		Shares pledged or otherwise	
Code		of	number of	shares held in		age of total r of shares		erwise nbered
		Share holders	shares	dematerialized form	As a	As a	Number	As a
		lioladio		101111	percentage	percentage of	of	percentage
/n	/II\	/IIIN	(1)()	00	of (A+B) ¹	(A+B+C)	Sahres	(IX) =
(I)	(II) Promoter and	(III)	(IV)	(V)	(VI)	(VII)	(VIII)	(VIII) (IV)*100
(A)	Promoter Group							
1 1	Indian							
(a)	Individuals / Hindu Undivided Family	3	7797490	7797490	8.69	8.69	0	0.00
(b)	Central Government /	٦	1191490	1191490	0.09	0.09	"	0.00
(5)	State Government(s)	0	0	0	0.00	0.00	0	0.00
(c)	Bodies Corporate	5	27779753	22896599	30.96	30.96	4000000	14.40
(d)	Financial Institutions/Banks	0	0	0	0.00	0.00	0	0.00
(e)	Any Others(Specify)							
2	Sub Total (A)(1)	8	35577243	30694089	39.64	39.64	4000000	11.24
a a	Foreign Individuals (Non -							
"	Residents Individuals /							
	Foreign Individuals)	1	756000	756000	0.84	0.84	0	0.00
b	Bodies Corporate	0	0	0	0.00	0.00	0	0.00
С	Institutions	0	0	0	0.00	0.00	0	0.00
d	Any Others(Specify)							
	Sub Total(A)(2) Total Shareholding of	0	0	0	0.00	0.00	0	0.00
	Promoter and Promoter							
	Group (A)= (A)(1)+(A)(2)		36333243	31450089	40.49	40.49	4000000	11.01
— —								
(B)	Public shareholding							
(a)	Institutions Mutual Funds / UTI	0	0	0	0.00	0.00	0	0.00
(a) (b)	Financial Institutions /	"		U	0.00	0.00	"	0.00
(5)	Banks	1	225000	225000	0.25	0.25	0	0.00
(c)	Central Government /							
	State Government(s)	0	0	0	0.00	0.00	0	0.00
(d)	Venture Capital Funds	0	0	0	0.00	0.00	0	0.00
(e)	Insurance Companies Foreign Institutional	0	0	0	0.00	0.00	0	0.00
(f)	Investors	0	0	0	0.00	0.00	0	0.00
(g)	Foreign Venture Capital	ľ			0.00	0.00		0.00
(3)	Investors	0	0	0	0.00	0.00	0	0.00
(h)	Any Other (specify)						0	0.00
	Sub-Total (B)(1)	1	225000	225000	0.25	0.25	0	0.00
					l	l	I	



Statement Showing Shareholding Pattern
Name of the Company: INDOWIND ENERGY LIMITED
Scrip Code: 532894 Quarter Ended: 31st March 201 Quarter Ended: 31st March 2015

<u> </u>	Scrip C	rue . J	UZUU4	Qualter Ell				
Category Code	Category of Shareholder	Number of Share	Total number of shares	Number of shares held in dematerialized	percent	eholding as a age of total r of shares	or oth	pledged erwise 1bered
		holders		form	As a percentage of (A+B)	As a percentage of (A+B+C)	Number of Sahres	As a percentage (IX) =
(I)	(II)	(III)	(IV)	(V)	(VI)	(VII)	(VIII)	(VIII) (IV)*100
2	Non-institutions						0	0.00
(a)	Bodies Corporate	454	8528265	8528265	9.50	9.50	0	0.00
(b)	Individuals							
I	Individuals -i. Individual							
	shareholders holding							
	nominal share capital							
	up to Rs 1 lakh	35013	25608183	25606838	28.53	28.53	0	0.00
II	ii. Individual shareholders							
	holding nominal share							
	capital in excess of							
	Rs. 1 lakh.	609	17346515	17346515	19.33	19.33	0	0.00
(c)	Trusts	0	0	0	0.00	0.00	0	0.00
(d)	Any Other (specify)							
(d-i)	Clearing Member	43	151640	151640	0.17	0.17	0	0.00
(d-ii)	NRI (Repat)	303	1509580	1509580	1.68	1.68	0	0.00
(d-iii)	Directors / Relative &							
	Friends	12	39060	6600	0.04	0.04	0	0.00
l	Sub-Total (B)(2)	36434	53183243	53149438	59.26	59.26	0	0.00
(B)	Total Public							
	Shareholding (B)=							
	(B)(1)+(B)(2)	36435		53374438	59.51	59.51	0	0.00
	TOTAL (A)+(B)	36444	89741486	84824527	100.00	100.00	4000000	4.46
(C)	Shares held by							
	Custodians and against							
	which Depository							
	Receipts have been issued							
(o i)	Promoter and Promoter							
(c-i)	Group	0	0	0	0.00	0.00	0	0.00
(c-ii)	Public	0	0	0	0.00	0.00	0	0.00
(0-11)	GRAND TOTAL	"			0.00	0.00	"	0.00
	(A)+(B)+(C)	36444	89741486	84824527	100.00	100.00	4000000	4.46
	(* 9 · (D) · (O)	30,7,7	37, 4, 1, 400	04024027	'00.00	100.00		



O) DEMATERIALIZATION OF SHARES AND LIQUIDITY

94.52% Shares are held in demat as on 31st March 2015 and the balance 5.48% are in physical form.

Outstanding GDRs / ADRs / Warrants or any Convertible instruments : Nil Stock option scheme : Nil

The shares of the Company are listed in Bombay Stock Exchange Limited and National Stock Exchanges of India Ltd.,

P) ADDRESS FOR CORRESPONDENCE:

Registered Office:

Registrar and Transfer Agent:

1)	Indowind Energy Limited
	"Kothari Building" 4th Floor,
	114, M.G. Road,
	Nungambakkam,
	Chennai 600 034.

Phone: 044-2833 0867/ 2833 1310

Fax: 044-2833 0208

Email: diraviam@indowind.com

 M/s.Bigshare Services Pvt. Ltd., E-2/3, Ansa Industrial Estate, Sakivihar Road, Saki Naka,

Andheri (E),

Mumbai - 400 072. Phone: 022-40430200

Fax: 022-2847 5207

Email: bhagwan@bigshareonline.com

Q) BRANCH OFFICES:

MUMBAI

603, Keshava Building, 6th Floor, Bandra Kurly Complex, Bandra East,

Mumbai 600 051

MADURAI

85, Kamarajar Salai, Madurai 625 009.

R) SITE OFFICES

NETTUR	ARALVOIMOZHI	G
Kidararakulam,	Subash Nagar,	Α
Alangulam,	Kumarapuram Road,	F
Tirunelveli Dist.	Kanyakumari Dist.	K
Tamilnadu-627854	Tamilnadu-629301	K

GADAG CHITRADURGA

Adarsha Nagar, Srinivas Complex,
Plot No. 16, Gadag,
Karnataka-562 103 B.P. Extension Area,
Karnataka-582103 Chitradurga-577501

For and on behalf of BOARD OF DIRECTORS OF INDOWIND ENERGY LIMITED

Place: Chennai - 600 034 Date: 5th August 2015. Bala V. Kutti Chairman

Certificate on Corporate Governance

We have examined the compliance of conditions of Corporate Governance by M/s. Indowind Energy Limited, for the year ended 31st March 2015, as stipulated in Clause 49 of the Listing Agreement of the said Company with Stock Exchanges.

The compliance of conditions of Corporate Governance is the responsibility of the Management. Our examination has been limited to a review of the procedures and implementations thereof adopted by the Company for ensuring compliance with the conditions of the Corporate Governance as stipulated in the said Clause. It is neither an audit nor an expression of opinion on the financial statements of the Company.

In our opinion and to the best of our information and according to the explanations given to us, and based on the representations made by the Directors and the Management, we certify that the Company has complied with the conditions of Corporate Governance as stipulated in Clause 49 of the above-mentioned Listing Agreement.

As requiredby the Guidance Note issued by the Institute of Chartered Accountants of India we have to state that no investor grievances were pending for a period exceeding one month against the Company as per the records maintained by the Shareholders/Investor's Grievance committee.

We further state that such compliance is neither an assurance as to the future viability of the Company nor of the efficiency or effectiveness with which the Management has conducted the affairs of the Company.

For V. Ramaratnam & Co Chartered Accountants

FRN: 002956S

R. Sundar Partner

Membership No.: 012339

Place: Chennai.

Date: 5th August 2015.

DECLARATION BY CHAIRMAN

This is to declare that the respective Code of Conduct envisaged by the Company for Members of the Board and Senior Management Personnel have been complied with by all the members of the Board and senior management Personnel of the Company.

For and on behalf of BOARD OF DIRECTORS OF INDOWIND ENERGY LIMITED

Place: Chennai - 600 034 Date: 5th August 2015.

Bala V. Kutti Chairman

INDEPENDENT AUDITOR'S REPORT

To the Members of

Indowind Energy Limited.

Report on the Financial Statements

We have audited the accompanying standalone financial statements of INDOWIND ENERGY LIMITED ("the Company"), which comprise the Balance Sheet as at 31st March, 2015, the Statement of Profit and Loss, the Cash Flow Statement for the year then ended, and a summary of the significant accounting policies and other explanatory information.

Management's Responsibility for the Standalone Financial Statements

The Company's Board of Directors is responsible for the matters stated in Section 134(5) of the Companies Act, 2013 ("the Act") with respect to the preparation of these financial statements that give a true and fair view of the financial position, financial performance and cash flows of the Company in accordance with the accounting principles generally accepted in India, including the Accounting Standards specified under Section 133 of the Act, read with Rule 7 of the Companies(Accounts) Rules, 2014. This responsibility also includes maintenance of adequate accounting records in accordance with the provisions of the Act for safeguarding of the assets of the Company and for preventing and detecting frauds and other irregularities; selection and application of appropriate accounting policies; making judgments and estimates that are reasonable and prudent; and design, implementation and maintenance of adequate internal financial controls, that were operating effectively for ensuring the accuracy and completeness of the accounting records, relevant to the preparation and presentation of the financial statements that give a true and fair view and are free from material misstatement, whether due to fraud or error.

Auditor's Responsibility

Our responsibility is to express an opinion on these financial statements based on our audit.

We have taken into account the provisions of the Act, the accounting and auditing standards and matters which are required to be included in the audit report under the provisions of the Act and the Rules made thereunder.

We conducted our audit in accordance with the Standards on Auditing specified under Section 143(10)of the Act. Those Standards require that we comply with ethical requirements and plan and perform the audit to obtain reasonable assurance about whether the financial statements are free from material misstatement.

An audit involves performing procedures to obtain audit evidence about the amounts and the disclosures in the financial statements.

The procedures selected depend on the auditor's judgment, including the assessment of the risks of material misstatement of the financial statements, whether due to fraud or error. In making those risk assessments, the auditor considers internal financial control relevant to the Company's preparation of the financial statements that give a true and fair view in order to design audit procedures that are appropriate in the circumstances. An audit also includes evaluating the



appropriateness of the accounting policies used and the reasonableness of the accounting estimates made by the Company's Directors, as well as evaluating the overall presentation of the financial statements.

We believe that the audit evidence we have obtained is sufficient and appropriate to provide a basis for our audit opinion on the financial statements.

Basis of Qualified Opinion

- (i) We draw your attention to the Note. No. 12 of Financial Statements regarding the Project Advances amounting to Rs.44.60 Crores made as part of the 24 MW wind farm expansion project. This transaction has occurred outside India, during the financial year 2011-12. We have in the past drawn your attention to the lack of information concerning the supply schedule and nonconfirmation of balance by the party. In view of the above facts, we are unable to comment on the substance of the transaction and its disclosure in the accompanying financial statements. In the absence of any information about the progress of the project or legal proceedings in the Court of Law we are unable to comment about the recoverability of the amount and / or acquisition of WEGs for which the payments have been made. The consequential financial impact on the profit and loss account and the net-worth of the Company for the financial year ended 31st March, 2015 is indeterminable.
- (ii) We draw your attention to Point 2 (d) in the paragraph "Report on other Legal & Regulatory requirements" for effect on Profit & Loss of the company on account of non-compliance of Accounting Standards.

Opinion

In our opinion and to the best of our information and according to the explanations given to us, except for the effects of the matter described in the paragraphs "Basis of Qualified Opinion" and "Emphasis of Matter", the aforesaid standalone financial statements give the information required by the Act in the manner so required and give a true and fair view in conformity with the accounting principles generally accepted in India, of the state of affairs of the Company as at 31st March, 2015, and its profit and its cash flowsfor the year ended on that date.

Emphasis of Matters

We draw attention to the following matters in the Notes to the financial statements:

- (i) Note No. 5 (i) of the Financial Statements in respect of the Company's ability to continue as a going concern which is in part dependent on the successful outcome of the decision regarding the liquidation petition filed by the bond holders before the Honorable Madras High Court.
- (ii) Note No. 10 of the Financial Statements in respect of Non-Current Investments. In the absence of information, we are unable to comment whether any provision for diminution, other than temporary, in the value of investments, in India Wind Power Private Ltd., to the extent of Rs. 100 Lakhs, needs to be made.
- (iii) Note No.15 of the Financial Statements in respect of cash & cash equivalents. In our opinion, Rs.30 lakhs grouped under cash & cash equivalents requires Provisioning since the Bank has



not confirmed this balance and the Quality of the Asset is doubtful. Had the same been provided for, the Profit for the year would have been decreased by Rs.30 lakhs.

(iv) Note No. 19of Financial Statements in respect of Rs.2,93,10,704/- accounted as Interest from Tamil Nadu Electricity Board (TNEB) and Bangalore Electricity Supply Company (BESCOM), in respect of delayed payments being made by TNEB& BESCOM. The said amount has been accounted in accordance with the Power Purchase Agreement entered into between the Company and TNEB& BESCOM; however the same has not been acknowledged as payable by TNEB& BESCOM.

Our opinion is not modified in respect of the matters mentioned above.

Report on other Legal and Regulatory Requirements

- 1. As required by the Companies (Auditor's Report) Order, 2015 ("the Order") issued by the central government in terms sub-section (11) of section 143 of the Act, we give in Annexure a statement on matters specified in paragraph 3 & 4 of the said order.
- 2. As required by Section 143 (3) of the Act, we report that:
 - (a) We have sought and obtained all the information and explanations which to the best of our knowledge and belief were necessary for the purposes of our audit.
 - (b) In our opinion, proper books of account as required by law have been kept by the Company so far as it appears from our examination of those books and proper returns adequate for the purposes of our audit have been received from the branches not visited by us.
 - (c) The Balance Sheet, the Statement of Profit and Loss, and the Cash Flow Statement dealt with by this Report are in agreement with the books of account and with the returns received from the branches not visited by us.
 - (d) In our opinion, the aforesaid financial statements comply with the Accounting Standards specified under Section 133 of the Act, read with Rule 7 of the Companies (Accounts) Rules, 2014 except Accounting Standard 11 - The Effects of Changes in Foreign Exchange Rates, wherein the Company has not re-instated the foreign currency term loan disclosed under Note No. 4 & 7 amounting to Rs. 58,33,93,531/- representing a part of total sanctioned loan amount, taken from EXIM Bank at the year-end forex rates. Had the same been re-instated, the profit for the financial year ended 31st March 2015 as per the Statement of Profit & Loss A/c would have been decreased by Rs. 21,16,01,199/-
 - (e) The matter described in sub-paragraph (i) under the Emphasis of Matters paragraph above, regarding outcome of winding up petition, in our opinion, may have an adverse effect on the functioning of the Company.
 - (f) On the basis of the written representations received from the directors as on 31st March, 2015 taken on record by the Board of Directors, none of the directors is disqualified as on31st March, 2015 from being appointed as a director in terms of Section 164 (2) of the Act.
 - (g) With respect to the adequacy of the internal financial controls over financial reporting of the



Company and the operating effectiveness of such controls, we are of opinion that internal controls needs to be strengthened on the basis stated in paragraph "Basis for Qualified Opinion", "Emphasis of Matter" "Point (d) of Report on Other Legal and Regulatory Requirements".

- (h) With respect to the other matters to be included in the Auditor's Report in accordance with Rule 11 of the Companies (Audit and Auditors) Rules, 2014, in our opinion and to the best of our information and according to the explanations given to us:
 - The Company has disclosed the impact of pending litigations on its financial position in its financial statements – Refer Note 5 and 27.1 to the financial statements
 - ii. The Company did not have any long-term contracts including derivative contracts for which there were any material foreseeable losses.
 - iii. There were no amounts which were required to be transferred to the Investor Education and Protection Fund by the Company.

For V. Ramaratnam & Co Chartered Accountants

FRN: 002956S R. Sundar Partner

Membership No.: 012339

Place: Chennai. Date: 13th June 2015



The Annexure referred to in paragraph 1 in Other Legal and Regulatory Requirements of Our Report of even date to the members of INDOWIND ENERGY LIMITED on the accounts of the company for the year ended 31st March, 2015.

On the basis of such checks as we considered appropriate and according to the information and explanation given to us during the course of our audit, we report that:

- (a) The company has maintained proper records showing full particulars including quantitative details and situation of its fixed assets.
 - (b) All the assets have not been physically verified by the management during the year but there is a regular programme of verification which, in our opinion, is reasonable having regard to the size of the company and the nature of its assets.
 - No Material discrepancies were noticed on such verification.
- 2. (a) The inventory has been physically verified during the year by the management. In our opinion, the frequency of verification is reasonable.
 - (b) The procedures of physical verification of inventories followed by the management are reasonable and adequate in relation to the size of the company and the nature of its business.
 - (c) On the basis of our examination of the records of Inventory, we are of the opinion that the company is maintaining proper records of its inventories.
 - No material discrepancy was noticed on physical verification of stocks by the management as compared to book records.
- 3. (a) There is a Company covered in the register maintained under section 189 of the Companies Act, 2013 to which the company has granted loans.
 - (b) The parties have repaid the principal amounts as stipulated and have been regular in the payment of interest.
 - (c) There is no overdue amount of loans granted to companies / firms / other parties listed in the register maintained under section 189 of the Companies Act, 2013.
- 4. In our opinion and according to the information and explanations given to us, there is generally an adequate internal control procedure commensurate with the size of the company and the nature of its business, with regards to the purchase of inventories & fixed assets and with regards to sale of goods& services.
 - During the course of our audit, no major weakness has been noticed in the internal controls.
- In our opinion and according to the information and explanations given to us, the Company has
 complied with the provisions of sections 73 & 76 of the Companies Act, 2013 and the
 Companies (Acceptance of Deposits) Rules, 2014 with regard to deposits accepted from the
 public & from the members.
 - No Order has been passed by the Company Law Board or the National Company Law Tribunal or by any Court or by any other Tribunal with regard to such deposits.
- 6. We have broadly reviewed the Books of Account relating to materials, labour and other items of cost maintained by the company pursuant to the Rules made by the Central Government for maintenance of Cost Records under section 148 (1) of the Companies Act, 2013 and we are of the opinion, that prima facie the prescribed accounts and records have been made and maintained.



- (a) According to the records of the company, the company is regular in depositing with the
 appropriate authorities undisputed statutory dues including Provident Fund, Employees'
 State Insurance, Sales-tax, Value Added Tax, Wealth Tax, Income Tax, Service Tax, Custom
 Duty, Excise Duty, cess& other statutory dues applicable to it.
 - According to the information and explanations given to us, no undisputed amounts payable in respect of Sales-tax, Value Added Tax, Wealth Tax, Income Tax, Service Tax, Custom Duty and Excise Dutywere outstanding as at 31st March 2015 for a period of more than six months from the date they became payable.
 - (b) According the records of the company, there are no dues of Sales Tax, Income Tax, Custom Duty, Wealth Tax, Value Added Tax, Service Tax, Excise Duty or Cess which have not been deposited on account of any dispute except the following

Particulars	Amount disputed	Case preferred by the Co.
INCOME TAX		
A.Y. 1998-99	21,54,944	Pending before CIT(A)
A.Y. 2006-07	21,30,000	Pending before ITAT
A.Y. 2007-08	55,63,470	Pending before CIT(A)
A.Y. 2009-10	8,95,560	Pending before CIT(A)
A.Y. 2010-11	1,06,04,310	Pending before CIT(A)
A.Y. 2011-12	2,41,051	Pending before ITAT
	2,15,89,335	
VAT		
F.Y. 2007-08	21,69,024	Pending before Commissioner of Commercial Tax
F.Y. 2008-09	54,40,000	Pending before Commissioner of Commercial Tax
	76,09,024	
SERVICE TAX		
F.Y. 2007-08	2,14,83,296	Pending before CESTAT

- (c) There were no amounts which were required to be transferred to the Investor Education and Protection Fund by the Company.
- 8. The accumulated losses of the company are not more than 50% of its net worth. The Company has not incurred cash loss during the financial year covered by our audit and in the immediately preceding financial year.
- 9. Based on our audit procedures and on the information and explanations given by the management, we are of the opinion that, the Company has not defaulted in repayment of dues to a financial institution and bank or debenture holders.



- 10. According to the information and explanations given to us, the Company has not given any guarantees for loan taken by others from a bank or financial institution.
- 11. Based on our audit procedures and on the information given by the management, the term loans have been applied for the purpose for which they were raised.
- 12. Based upon the audit procedures performed and the information and explanations given by the management, we report that no fraud on or by the Company has been noticed or reported during the course of our audit.

For V. Ramaratnam & Co Chartered Accountants FRN: 002956S

R. Sundar Partner

Membership No.: 012339

Place: Chennai. Date: 13th June 2015



CIN - L40108TN1995PLC032311

	Balance Sheet as at 31 March, 2015					
	Particulars	Note No.	As at 31 March, 2015	As at 31 March, 2014		
A 1	EQUITY AND LIABILITIES Shareholders' funds (a) Share capital (b) Reserves and surplus (c) Monies received against share warrants	2 3	897,414,860 808,872,099 - 1,706,286,959	897,414,860 807,699,783 - 1,705,114,643		
2 3	Share application money pending allotment Non-current liabilities (a) Long-term borrowings (b) Deferred tax liabilities (net) (c) Other long-term liabilities (d) Long-term provisions	4 2 7.9 5	716,705,352 65,671,725 - 621,590,065 1,403,967,142	751,273,413 63,964,777 - 621,590,065 1,436,828,255		
4	Current liabilities (a) Short-term borrowings (b) Trade payables (c) Other current liabilities (d) Short-term provisions	6 7 8	7,287,360 49,874,004 6,127,148 63,288,512	28,838,602 40,661,523 5,004,506 74,504,631		
В	ASSETS TOTAL		3,173,542,613	3,216,447,529		
1	Non-current assets (a) Fixed assets (i) Tangible assets (ii) Intangible assets	9	1,971,415,091 - 1,971,415,091	2,040,821,400 2,040,821,400		
	 (b) Non-current investments (c) Deferred tax assets (net) (d) Long-term loans and advances (e) Other non-current assets 	10 11 12	69,556,491 - 330,689,878 664,705,828 3,036,367,288	45,595,891 - 412,784,300 608,836,468 3,108,038,059		
2	Current assets (a) Current investments (b) Inventories (c) Trade receivables (d) Cash and cash equivalents (e) Short-term loans and advances (f) Other current assets	13 14 15 16 17	37,224,025 43,356,262 47,189,415 3,982,674 5,422,949 137,175,325 3,173,542,613	36,900,555 10,630,137 50,189,635 6,893,139 3,796,004 108,409,470 3,216,447,529		
Se	e accompanying notes forming part of the fina	ncial state	ments - Note 27	•		
In Fo Ch FR R.	In terms of our report attached. For V. Ramaratnam & Co. Chartered Accountants FRN: 002956S R. Sundar For and on behalf of the Board of Director Chairman Director DIN - 00765036 FAVINDRANATH KS Director DIN - 00848817					
Me	rtner Imbership No.: 012339 Indee: Chennai. Ite: 13th June, 2015 DIRAVIAM S Company Secretary Ite: 13th June, 2015	Di	AVAN T S N rector 00446651	IRANJAN R JAGTAP Director DIN - 01237606		



CIN - L40108TN1995PLC032311

Statement of Profit and Loss for the year ended 31 March, 2015						
	Particulars	Note No.	For the year ended 31 March, 2015 Rs.	For the year ended 31 March, 2014 Rs.		
_	CONTINUING OPERATIONS		NS.	No.		
Α	CONTINUING OPERATIONS	40	400 000 007	040.055.400		
1	Revenue from operations (gross)	18	189,932,867	219,855,132		
_	Revenue from operations (net)		189,932,867	219,855,132		
2	Other income	19	51,397,293	19,553,950		
3	Total revenue		241,330,160	239,409,082		
4	Expenses					
	(a) Cost of Power Generation	20	62,005,128	55,437,149		
	(b) Project Expenses	21	-	880,795		
	(c) Changes in inventories of finished goods,					
	work-inprogress and stock-in-trade	22	(447,568)	(3,533,672)		
	(d) Employee benefits expenses	23	18,693,219	15,908,222		
	(e) Finance costs	24	60,407,727	47,169,049		
	(f) Depreciation and amortisation expense	9	75,424,210	95,749,002		
	(g) Other expenses	25	20,253,689	24,824,998		
	Total expenses		236,336,405	236,435,543		
5	Profit / (Loss) before exceptional and			200, 100,0 10		
•	extraordinary items and tax		4,993,755	2,973,539		
6	Exceptional items	26	4,000,100	2,010,000		
7	Profit / (Loss) before extraordinary items and tax	20	4,993,755	2,973,539		
8	Extraordinary items		4,333,733	2,313,333		
9			4 002 755	2 072 520		
-	Profit / (Loss) before tax		4,993,755	2,973,539		
10	Tax expense:		4 070 057			
	(a) Current tax expense		1,078,657			
	(b) Deferred tax	27.9	1,706,948	2,008,815		
			2,785,605	2,008,815		
11	Profit / (Loss) from continuing operations		2,208,150	964,724		
С	TOTAL OPERATIONS					
14	Profit / (Loss) for the year		2,208,150	964,724		
15.	Earnings per share (of Rs.10/- each):					
	(a) Basic					
	(i) Continuing operations		0.02	0.01		
	(ii) Total operations		0.02	0.01		
	(b) Diluted					
	(i) Continuing operations		0.02	0.01		
	(ii) Total operations		0.02	0.01		

See accompanying notes forming part of the financial statements - Note 27
In terms of our report attached.

For V. Ramaratnam & Co. Chartered Accountants FRN: 002956S

R. Sundar Partner

Membership No.: 012339 Place: Chennai.

Date: 13th June, 2015

DIRAVIAM S Company Secretary

RAGHAVAN T S Director DIN - 00446651

BALA V KUTTI

Chairman DIN - 00765036

RAVINDRANATH KS Director DIN - 00848817

for and on behalf of the Board of Directors

NIRANJAN R JAGTAP Director DIN - 01237606



CIN - L40108TN1995PLC032311

Cash Flow Statement for th				10111
Particulars		ed 31 March, 2015		
A O	Rs.	Rs.	Rs.	Rs.
A. Cash flow from operating activities		4 000 755		2.072.520
Net Profit / (Loss) before tax and extra-ordinary items		4,993,755		2,973,539
Adjustments for:	75 404 040		05 740 000	
Depreciation and amortisation	75,424,210		95,749,002	
Public issue expenses w/off	-		1,743,241	
Finance costs	60,407,727		47,164,039	
Drawn from reserves	(54.054.000)		(8,170,060)	
Interest income	(51,254,639)		(19,469,750)	
Dividend Income	(12,500)		(12,500)	
Profit on sale of asset	(1,844)		-	
Net unrealised exchange (gain) / loss		84,562,954		117,003,972
Operating profit / (loss) before working capital changes		89,556,709		119,977,511
Changes in working capital:				
Adjustments for (increase) / decrease in operating assets:				
Inventories	(323,470)		4,966,328	
Trade receivables	(3,415,421)		(5,262,080)	
Short-term loans and advances	2,910,465		9,926	
Long-term loans and advances	18,985,445		62,236,623	
Other current assets	(1,626,945)		-	
Other non-current assets	(55,869,360)		7,228,437	
Adjustments for increase / (decrease) in operating liabilities:				
Trade payables	(21,551,242)		1,204,996	
Other long-term liabilities	-		-	
Short-term provisions	43,985		(2,134,298)	
Long-term provisions	-	(60,846,543)	-	68,249,932
		28,710,166		188,227,443
Cash flow from extraordinary items		-		-
Cash generated from operations		28,710,166		188,227,443
Net income tax (paid) / refunds		(9,865,394)		(47,540)
Net cash flow from operating activities (A)		18,844,772		188,179,903
B. Cash flow from investing activities				
Capital expenditure on fixed assets, including capital advances	(6,019,152)		(211,039,023)	
Proceeds from Guarantee deposits	91,087,080		96,487,904	
Proceeds from sale of fixed assets	3,096		(500,000)	
Purchase of long-term investments	(23,960,600)		(500,000)	
Interest received - Associates Interest received - Others	909 090		46 722	
Dividend Income	808,080 12,500		46,732 12,500	
Rental income from investment properties	12,500		12,500	
Trontal moon on involunone properties	_	61,931,004		(114,991,887)
Proceeds on maturity of Fixed Deposits (Other than Cash	1	.,,		
Equivalents as per AS-3)		2,500,000		-
Cash flow from extraordinary items		-		-
Net cash flow from investing activities (B)	1	64,431,004		(114,991,887)



Particulars	For the year ende	ed 31 March, 2015	For the year ended 31 March, 2014		
Farticulais	Rs.	Rs.	Rs.	Rs.	
C. Cash flow from financing activities					
Proceeds from issue of equity shares					
Share application money received / (refunded)	_		_		
Redemption / buy back of preference / equity shares	_				
Increase / (Decrease) in long-term borrowings	(34,568,061)		(32,075,750)		
Increase / (Decrease) in current maturities of long-term debt	9,212,481		(1,069,538)		
Increase / (Decrease) in Deferred Tax Liability	-		-		
Increase / (Decrease) in other long-term liabilities	-		-		
Increase / (Decrease) in Reserves	-		-		
Net increase / (decrease) in working capital borrowings	-		-		
Misc Expenses	-		-		
Finance cost	(60,407,727)		(47,164,039)		
Net cash flow from financing activities (C)		(85,763,307)		(80,309,327)	
Net increase / (decrease) in Cash and cash equivalents (A+B+C)		(2,487,531)		(7,121,311)	
Cash and cash equivalents at the beginning of the year		8,389,635		15,510,946	
Cash and cash equivalents at the end of the year		5,902,104		8,389,635	
Cash and cash equivalents at the end of the year Comprising:					
(a) Cash on hand		5 77,155		501,992	
(b) Balances with banks		5,324,949		7,887,643	
		5,902,104		8,389,635	
See accompanying notes forming part of the fina	noial statom	onts Noto 27	,		

For V. Ramaratnam & Co.
Chartered Accountants
FRN: 002956S
R. Sundar
Partner

for and on behalf of the Board of Directors

BALA V KUTTI
Chairman
Director
DIN - 00765036
DIN - 00848817

Membership No.: 012339
Place: Chennai.

Pote: 13th lune, 2015

Date: 13th June, 2015

RAGHAVAN T S Director DIN - 00446651 NIRANJAN R JAGTAP Director DIN - 01237606



CIN - L40108TN1995PLC032311

Notes form	ning part of the financial statements
Note	Particulars
1.1	Corporate Information
	The Company was incoporated on 19th July 1995 as private limited company and was converted into a deemed public limited company effective 30th september 1997. The Registered office is situated at Kothari building, 4th Floor, No.114, Mahatama Gandhi Salai, Nungambakkam, Chennai - 600 034. The Company is engaged in the business of Generation & Distribution of Power through Windmill
1.2	Significant accounting policies
1.2.1	Basis of accounting and preparation of financial statements
	The financial statements of the Company have been prepared in accordance with the Generally Accepted Accounting Principles in India (Indian GAAP) including Accounting Standards specified under section 133 of the Companies Act, 2013 read with Rule 7 of the Companies (Accounts) Rules, 2014 and the relevant provisions of the Companies Act, 2013. The financial statements have been prepared on accrual basis under the historical cost convention. The accounting policies adopted in the preparation of the financial statements are consistent with those followed in the previous year.
1.2.2	Use of estimates
	The preparation of the financial statements in conformity with Indian GAAP requires the Management to make estimates and assumptions considered in the reported amounts of assets and liabilities (including contingent liabilities) and the reported income and expenses during the year. The Management believes that the estimates used in preparation of the financial statements are prudent and reasonable. Future results could differ due to these estimates and the differences between the actual results and the estimates are recognised in the periods in which the results are known / materialise.
1.2.3	Inventories
	Inventories are valued at the cost. Cost includes all charges in bringing the goods to the point of sale, including octroi and other levies, transit insurance and receiving charges. Work-in-progress and finished goods include appropriate proportion of overheads and, where applicable, excise duty.
1.2.4	Cash and cash equivalents (for purposes of Cash Flow Statement)
	Cash comprises cash on hand and demand deposits with banks. Cash equivalents are short-term balances highly liquid investments that are readily convertible into known amounts of cash and which are subject to insignificant risk of changes in value.
1.2.5	Cash flow statement
	Cash flows are reported using the indirect method, whereby profit / (loss) before extraordinary items and tax is adjusted for the effects of transactions of non-cash nature and any deferrals or accruals of past or future cash receipts or payments. The cash flows from operating, investing and financing activities of the Company are segregated based on the available information.
1.2.6	Depreciation and amortisation
	Depreciation/amortisation on fixed assets, including revaluation cost and the capitalisation of capital expenditure, are charged over the period of the remaining useful life of the asset, arrived at after considering the asset life as prescribed under Schedule-II to the Companies Act, 2013, adopting straight line method of depreciation/amortisation.
1.2.7	Revenue recognition
	Sale of goods
	Sales are recognised, net of returns and trade discounts, on transfer of significant risks and rewards of ownership to the buyer, which generally coincides with the delivery of goods to customers.



	CIN - L40108TN1995PLC032311				
Note	Particulars Particulars				
	Sale of power				
	Sale of power is recognised at the point generation of the power from the plant and stock points. Wherever company enters into power sharing agreement, income is recognised net of power share.				
	Income from services				
	Revenues from contracts priced on a time and material basis are recognised when services are rendered and related costs are incurred. Revenues from turnkey contracts, which are generally time bound fixed price contracts, are recognised over the life of the contract using the proportionate completion method, with contract costs determining the degree of completion.				
1.2.8	Other income				
	Interest income is accounted on accrual basis. Dividend income is accounted for when the right to receive it is established. Income from sale of CER (Carbon Credits) is accounted for based on eligibility criteria.				
1.2.9	Tangible fixed assets				
	Fixed assets, are carried at cost less accumulated depreciation and impairment losses, if any. The cost of fixed assets includes interest on borrowings attributable to acquisition of qualifying fixed assets up to the date the asset is ready for its intended use and other incidental expenses incurred up to that date. Exchange differences arising on restatement / settlement of long-term foreign currency borrowings relating to acquisition of depreciable fixed assets are adjusted to the cost of the respective assets and depreciated over the remaining useful life of such assets. Subsequent expenditure relating to fixed assets is capitalised only if such expenditure results in an increase in the future benefits from such asset beyond its previously assessed standard of performance.				
	Capital work-in-progress:				
	Projects under which assets are not ready for their intended use and other capital work-in-progress are carried at cost, comprising direct cost, related incidental expenses and attributable interest.				
	Capital Advances:				
	Capital Advances represents payments made for acquiring rights on wind farm projects is disclosed as a part of Fixed asset and no amortisation is recognised.				
1.2.10	Foreign currency transactions and translations				
	Initial recognition				
	Transactions in foreign currencies entered into by the Company and its integral foreign operations are accounted at the exchange rates prevailing on the date of the transaction or at rates that closely approximate the rate at the date of the transaction.				
	Measurement of foreign currency monetary items at the Balance Sheet date				
	Foreign currency monetary items (other than derivative contracts) of the Company and its net investment in non-integral foreign operations outstanding at the Balance Sheet date are restated at the year-end rates. In the case of integral operations, assets and liabilities (other than non-monetary items), are translated at the exchange rate prevailing on the Balance Sheet date. Non-monetary items are carried at historical cost. Revenue and expenses are translated at the average exchange rates prevailing during the year. Exchange differences arising out of these translations are charged to the Statement of Profit and Loss.				
	<u>Treatment of exchange differences</u>				
	Exchange differences arising on settlement / restatement of short-term foreign currency monetary assets and liabilities of the Company and its integral foreign operations are recognised as income or expense in the Statement of Profit and Loss. The exchange differences on restatement / settlement of loans to nonintegral foreign operations that are considered as net investment in such operations are accumulated in a "Foreign currency translation reserve" until disposal / recovery of the net investment.				



	CIN - L40108TN1995PLC032311					
Note	Particulars					
	The exchange differences arising on restatement / settlement of long-term foreign currency monetary items are capitalised as part of the depreciable fixed assets to which the monetary item relates and depreciated over the remaining useful life of such assets or amortised on settlement / over the maturity period of such items if such items do not relate to acquisition of depreciable fixed assets. It is presented as part of reserves and surplus. The unamortised balance is carried in the Balance Sheet as "Foreign currency monetary item translation difference account" net of the tax effect thereon.					
1.2.11	Investments					
	Long-term investments (excluding investment properties), are carried individually at cost less provision for diminution, other than temporary, in the value of such investments. Current investments are carried individually, at the lower of cost and fair value. Cost of investments include acquisition charges such as brokerage, fees and duties.					
1.2.12	Employee benefits					
	Employee benefits include provident fund, superannuation fund, gratuity fund, compensated absences, long service awards and post-employment medical benefits.					
	<u>Defined contribution plans</u>					
	The Company's contribution to provident fund and superannuation fund are considered as defined contribution plans and are charged as an expense as they fall due based on the amount of contribution required to be made.					
	<u>Defined benefit plans</u>					
	Actuarial gains and losses are recognised in the Statement of Profit and Loss in the period in which they occur, as per the Life Insurance Corporation of India, with whom the Company has taken necessary policy under group Gratuity Scheme.					
1.2.13	Borrowing costs					
	Borrowing costs include interest, amortisation of ancillary costs incurred and exchange differences arising from foreign currency borrowings to the extent they are regarded as an adjustment to the interest cost. Costs in connection with the borrowing of funds to the extent not directly related to the acquisition of qualifying assets are charged to the Statement of Profit and Loss over the tenure of the loan. Borrowing costs, allocated to and utilised for qualifying assets, pertaining to the period from commencement of activities relating to construction / development of the qualifying asset upto the date of capitalisation of such asset is added to the cost of the assets.					
1.2.14	Segment reporting					
	The Company identifies primary segments based on the dominant source, nature of risks and returns and the internal organisation and management structure. The operating segments are the segments for which separate financial information is available and for which operating profit/loss amounts are evaluated regularly by the executive Management in deciding how to allocate resources and in assessing performance.					
	The accounting policies adopted for segment reporting are in line with the accounting policies of the Company. Segment revenue, segment expenses, segment assets and segment liabilities have been identified to segments on the basis of their relationship to the operating activities of the segment.					
	Revenue, expenses, assets and liabilities which relate to the Company as a whole and are not allocable to segments on reasonable basis have been included under "unallocated revenue / expenses / assets /liabilities".					
1.2.15	Earnings per share					
	Basic earnings per share is computed by dividing the profit / (loss) after tax (including the post tax effect of extraordinary items, if any) by the weighted average number of equity shares outstanding during the year. Diluted earnings per share is computed by dividing the profit / (loss) after tax (including the post tax effect of					



CIN - L40108TN1995PLC032311					
Note	Particulars Particulars				
	extraordinary items, if any) as adjusted for dividend, interest and other charges to expense or income relating to the dilutive potential equity shares, by the weighted average number of equity shares considered for deriving basic earnings per share and the weighted average number of equity shares which could have been issued on the conversion of all dilutive potential equity shares.				
1.2.16	Taxes on income				
	Current tax is the amount of tax payable on the taxable income for the year as determined in accordance with the provisions of the Income Tax Act, 1961.				
	Minimum Alternate Tax (MAT) paid in accordance with the tax laws, which gives future economic benefits in the form of adjustment to future income tax liability, is considered as an asset if there is convincing evidence that the Company will pay normal income tax. Accordingly, MAT is recognised as an asset in the Balance Sheet when it is probable that future economic benefit associated with it will flow to the Company.				
	Deferred tax is recognised on timing differences, being the differences between the taxable income and the accounting income that originate in one period and are capable of reversal in one or more subsequent periods. Deferred tax is measured using the tax rates and the tax laws enacted or substantially enacted as at the reporting date. Deferred tax liabilities are recognised for all timing differences. Deferred tax assets in respect of unabsorbed depreciation and carry forward of losses are recognised only if there is virtual certainty that there will be sufficient future taxable income available to realise such assets. Deferred tax assets and liabilities are offset if such items relate to taxes on income levied by the same governing tax laws and the Company has a legally enforceable right for such set off. Deferred tax assets are reviewed at each Balance Sheet date for their realisability.				
1.2.17	Impairment of assets				
	The carrying values of assets / cash generating units at each Balance Sheet date are reviewed for impairment. If any indication of impairment exists, the recoverable amount of such assets is estimated and impairment is recognised, if the carrying amount of these assets exceeds their recoverable amount. The recoverable amount is the greater of the net selling price and their value in use. Value in use is arrived at by discounting the future cash flows to their present value based on an appropriate discount factor. When there is indication that an impairment loss recognised for an asset in earlier accounting periods no longer exists or may have decreased, such reversal of impairment loss is recognised in the Statement of Profit and Loss, except in case of revalued assets.				
1.2.18	Provisions and contingencies				
	A provision is recognised when the Company has a present obligation as a result of past events and it is probable that an outflow of resources will be required to settle the obligation in respect of which a reliable estimate can be made. Provisions (excluding retirement benefits) are not discounted to their present value and are determined based on the best estimate required to settle the obligation at the Balance Sheet date. These are reviewed at each Balance Sheet date and adjusted to reflect the current best estimates. Contingent liabilities are disclosed in the Notes.				
1.2.19	Share issues expenses				
	Share issue expenses and redemption premium are adjusted against the Securities Premium Account as permissible under Section 78(2) of the Companies Act, 1956, to the extent balance is available for utilisation in the Securities Premium Account. The balance of share issue expenses is carried as an asset and is amortised over a period of 5 years from the date of the issue of shares.				
1.2.20	Insurance claims				
	Insurance claims are accounted for on the basis of claims admitted / expected to be admitted and to the extent that there is no uncertainty in receiving the claims.				
1.2.21	Service tax input credit				
	Service tax input credit is accounted for in the books in the period in which the underlying service received is accounted and when there is certainty in availing / utilising the credits.				



CIN - L40108TN1995PLC032311

Note 2 Share capital Notes forming part of the financial statements							
Particulars As at 31 March, 2015 As at 31 March, 2014							
Particulars	Number of shares	Rs.	Number of shares	Rs.			
(a) Authorised							
Equity shares of Rs. 10/- each with voting rights	100,000,000	1,000,000,000	100,000,000	1,000,000,000			
Redeemable preference shares of Rs.10,000,000/- each	7	70,000,000	7	70,000,000			
,		1,070,000,000		1,070,000,000			
(b) Issued							
Equity shares of Rs.10/- each with voting rights	89,741,486	897,414,860	89,741,486	897,414,860			
Redeemable preference shares of Rs.10,000,000/- each	-	-		-			
		8 97,414,860		897,414,860			
(c) Subscribed and fully paid up							
Equity shares of Rs.10/- each with voting rights	89,741,486	897,414,860	89,741,486	897,414,860			
Redeemable preference shares of Rs.10,000,000/- each		-		-			
,		8 97,414,860		897,414,860			
Total		8 97,414,860		897,414,860			

Notes: (i) Reconciliation of the number of shares and amount outstanding at the beginning and at the end of the reporting period:

Particulars	Opening Balance	Fresh issue	Bonus	Closing Balance
Equity shares with voting rights				
Year ended 31 March, 2015				
- Number of shares	89,741,486	-	-	89,741,486
- Amount (`Rs.10/-each)	897,414,860	-	-	897,414,860
Year ended 31 March, 2014				
-Number of shares	89,741,486	-	-	89,741,486
- Amount (`Rs.10/- each)	897,414,860	-	-	897,414,860

(ii) Details of shares held by each shareholder holding more than 5% shares:

	As at 31 M	arch, 2015	As at 31 March, 2014		
Class of shares / Name of shareholder	Number of shares held	% holding in that class of shares	Number of shares held	% holding in that class of shares	
Equity shares with voting rights					
Bala K V	5,437,495	6.06	5,437,495	6.06	
Loyal Credit and Investments Ltd	8,125,348	9.05	8,125,348	9.05	
Indus Finance Ltd	6,421,765	7.16	6,421,765	7.16	
Indeco Ventures Limited	6,145,653	6.85	6,067,481	6.76	
Soura Capital Pvt Ltd	6,591,987	7.35	5,274,132	5.88	

(iii) Aggregate number and class of shares allotted as fully paid up as bonus shares for the period of 5 years immediately preceding the Balance Sheet date:

Particulars	Aggregate number of shares						
Particulars	As at 31.3.2014	As at 31.3.2013	As at 30.6.2012	As at 30.6.2011	As at 30.6.2010		
Equity shares with voting rights Fully paid up pursuant to contract(s) without payment being received in cash Fully paid up by way of bonus shares	NIL	NIL	NIL	NIL	NIL		



CIN - L40108TN1995PLC032311

Note 3 Reserves and surplus Notes forming part of the financial statements					
Particulars	As at 31 March, 2015 Rs.	As at 31 March, 2014 Rs.			
(a) Capital reserve Closing balance	19,090,000	19,090,000			
(b)Securities premium reserve Closing balance	1,148,677,973	1,148,677,973			
(c) Revaluation reserve Closing balance	6,000,000	6,000,000			
(d) General reserve Opening balance Add: Transferred from surplus in Statement of Profit and Loss Less: Others (Adjusted against Prior Period Items) Less: Others (Adjusted against Prior Period Items) Closing balance Total (e) Contigency / Currency Fluctuation Reserves Total	70,046,256 2,208,150 (1,035,835) - 71,218,572 1,244,986,545 (436,114,446) 808,872,099	77,253,269 964,724 8,170,060 1,677 70,046,256 1,243,814,229 (436,114,446) 807,699,783			
Note 4 Long-term borrowings					
(a) Term loans (i) From banks (Refer Note below) (Secured)	571,519,527	567,512,163			
(ii) From other Financial Institutions (Refer Note below) (Secured)	145,185,825	183,761,250			
Total	716,705,352	751,273,413			



CIN - L40108TN1995PLC032311

Notes: Notes forming part of the financial statements

(i) Details of terms of repayment for the other long-term borrowings and security provided in respect of the secured other longterm borrowings:

	Terms of repayment and	As at 31 March, 2015			As at	rch, 2014	
Particulars	security	Secured Rs.	Unsed R		Secured Rs.		Unsecured Rs.
Term loans from banks: EXIM Bank	funded by the bank & further secured by way of pari passu charge on other free movable & immovable assets of the company and 40 Lakhs shares held by Loyal Credit and Investment Ltd. in Indowind Energy Ltd., subject to release of entire sanctioned loan amounts. As the entire sanctioned amount is not released the Company is in negotiation with the Bank, the borrowings have been classified as Long term Liabilities. The liability disclosed at the prevailing exchange rates at the time of availment of loan.	571,519,527		5	67,512,163		
Axis Bank - Vehicle Loa	Secured against the motor vehicles.	-				-	-
Total		5 71,519,527		-	567,512,1	63	
Term loans from other p	parties:						
Indian Renewable Energ	y Secured against 6 WEGs of 1.5Mw	132,424,575		-	1 71,000,0	00	-
Development Agency Limited	each situated in the state of Karnataka						
LIC of India	Secured against the Key Man Policy and repayable on Maturity / surrender of Policy.	12,761,250		-	1 2,761,2	250	-
Total		1 45,185,825			183,761,2	50	
(ii) The Company has i	not defaulted in repayment of loans and	interest thereon	during	the vear	under revie	L	
(.,	Particulars						t 31 March, 2014 Rs.
Note 5 Long-term pro	visions · Note(i) below) [Unhedged Balance]			6	621,590,065		621,590,065
Total	() /[321,590,065		621,590,065
Note (i):				<u> </u>			,,
Particulars	Terms of Issue						
Convertible Bonds	The Company had issued bonds worth 30mn USD in December, 2007 which have to be redeemed in December, 2012 as per original terms of issue. Meanwhile, the Company had entered into restructuting agreement with the bond holders in September, 2009 for conversion of 50% of the issue into Equity and rest meant for conversion in 2012. However, before the maturity date, the trustees of the bond holders, the Bank of New York had filed a winding up petition before the Hon'ble High Court of Madras in 2011. As such, the Company had redeemed 50% of the bonds i.e., bonds worth 15 mn USD. In terms of the restructuting agreement the balance bonds are to be converted into 1,91,53,012 equity shares.				621,590,065		
Tatal	2525 2 10 20 00.110.100 1110 1,01,00,012	ترميدي مانماني		L	204 500 005		CO4 FOO OCE

Total

621,590,065

621,590,065



CIN - L40108TN1995PLC032311

Notes forming part of the financial statements					
Particulars	As at 31 March, 2015 Rs.	As at 31 March, 2014 Rs.			
Note 6 Trade payables					
Trade payables	7 ,287,360	28,838,602			
Total	7 ,287,360	28,838,602			
Note 7 Other current liabilities					
(i) Current maturities of long-term debt					
Secured	49,874,004	40,661,523			
Total	49,874,004	40,661,523			
Notes: (i) Details for current maturities of long-term debt:					
Bank of India	-	2,499,965			
Axis Bank Indian Renewable Energy Dev. Agency Ltd EXIM Bank	38,000,000 11,874,004	161,558 38,000,000			
Total	49,874,004	40,661,523			
Note 8 Short term provisions					
(i) Statutory remittances (ii) Expenses Payable (iii) Provision for Income Tax Total	4,747,654 300,837 1,078,657 6,127,148	4,673,669 330,837 - 5,004,506			



Note 9 Fixed assets

CIN - L40108TN1995PLC032311 Notes forming part of the financial statements

		Gross block	ock		Accumu	Accumulated depreciation and impairment	ation and im	pairment	Net block	ock
Particulars	Balance as at 1 April, 2014	Additions Disposals	Disposals	Balance as at 31 Mar, 2015	Balance as at 1 April, 2014	Balance Depreciation/ Eliminated as at amortisation on disposal April, 2014 for the year of assets	Eliminated on disposal of assets	Balance as at 31 Mar, 2015	Balance as at 31 Mar, 2014	Balance as at 31 Mar, 2015
	ß	ß.	Rs.	Rs.	Rs.	Rs.	Rs.	Rs.	Rs.	Rs.
A. Tangible assets										
(a) Land										
Freehold	40,397,154	2,050,000	•	42,447,154	•	'	•	•	40,397,154	42,447,154
Leasehold (Note 1)	18,000,000	•	•	18,000,000	720,000	720,000	•	1,440,000	17,280,000	16,560,000
(b) Buildings	8,460,300	•	•	8,460,300	2,839,449	410,188	•	3,249,637	5,620,851	5,210,663
مرد غموا (م)										
Equipment (Note 2 & 4)	1,983,070,242	12,186,892	•	1,995,257,134	489,475,250	72,632,383		562,107,633	1,493,594,992	1,433,149,501
(d) Vehicles	16,848,624	47,000	25,024	16,870,600	14,079,111	666,875	23,773	14,722,213	2,769,513	2,148,387
(e) Office equipment	20,053,337	37,290	•	20,090,627	10,687,358	994,764	'	11,682,122	9,365,979	8,408,505
B. Capital Advances (Note 3)	432,000,000	-	20,724,883	411,275,117	'	,	'		432,000,000	411,275,117
C. Capital Work in										
Progress	39,792,911	12,422,853	-	52,215,764	-	-	•	-	39,792,911	52,215,764
Total	2,558,622,568	26,744,035	20,749,907	2,564,616,696	517,801,168	75,424,210	23,773	593,201,605	2,040,821,400	1,971,415,091
]:	;] -	ļ.	ļ.						

Depreciation and amortisation relating to continuing operations:

	For the year ended 31 March, 2014 Rs.	95,749,002
	For the year ended 31 March, 2015 Rs.	75,424,210
Depreciation and amountaining to continuing operations.	Particulars	Depreciation and amortisation relating to continuing operations

Notes

- Represents amount paid to Forest department of Karnataka towards lease rentals for the Chitradurga site.
- 2. Plant & Machinery includes revaluation amount of Rs. 60 Lakhs, whose WDV as on 31st March, 2015, is Rs.24,04,000/-
 - 3. Represents purchase of rights out of EXIM bank Loan for 6 Mw Wind farm project. Amount mentioned under column 'disposals' represents adjusted net figure of transactions.
- 4. Depreciation on Plant & Machinery is charged at 85% of the prescribed quantum as the machinery was not put to use fully.



CIN - L40108TN1995PLC032311 Notes forming part of the financial statements

Note 10 Non-current investments

	90 VN	As	As at 31 March, 2015	115	90 014	As	As at 31 March, 2014	114
Particulars	Shares	Quoted Rs.	Unquoted Rs.	Total Rs.	Shares	Quoted Rs.	Unquoted Rs.	Total Rs.
Investments (At cost):								
(a) Investment in equity instruments								
(i) of Subsidiary								
Indowind Power Private Limited	836,560	-	8,365,600	8,365,600	836,560	•	8,405,000	8,405,000
(ii) of other entities The Jain Sahakari Bank Limited	4,247	1	124,500	124,500	4,247		124,500	124,500
India wind Power Limited	1,000,000	•	10,000,000	10,000,000	1,000,000	•	10,000,000	10,000,000
Revati Commercial Private Limited	2,400,000	-	24,000,000	24,000,000	,			
(b) "Other non-current investments Key Man Insurance Policy"		•	27.066.391	27.066.391			27.066.391	27.066.391
Total Investments		•	69,556,491	69,556,491		•	45,595,891	45,595,891
Less: Provision for diminution in value of							,	
Total		•	69,556,491	69,556,491		•	45,595,891	45,595,891



Note 11 Long-term loans and advances (a) Capital advances / Guarantee Deposits Secured, considered good	Notes forming part of the fina	ncial statements	
(a) Capital advances / Guarantee Deposits 17.086,848 142,459,788 Secured, considered good 249,923,788 215,637,930 Unsecured, considered good 6,884,772 6,884,770 - Related Parties 273,895,408 364,982,488 (b) Security deposits 20,686,162 20,680,601 Unsecured, considered good 20,686,162 20,680,601 (c) Loans and advances to related parties 27,697,162 18,850,656 (g) Other loans and advances 27,697,162 18,850,656 (g) Other loans and advances 27,697,162 18,850,656 (g) Other loans and advances 8,411,146 8,270,646 Total (a-b+c+d+e) 330,689,878 412,784,300 Capital advances / Guarantee Deposits 8 Secured, considered good 2,365,196 - Everon Power Private Ltd 2,365,196 - Loyal Credit and Investment Ltd 82,447,795 90,450,677 Indus Finance limited 165,110,797 125,187,253 Note 12 Other non-current assets 614,216,316 559,378,840 - Others 614,216,316 559,378,840 - Related Parties <th>Particulars</th> <th>,</th> <th></th>	Particulars	,	
Secured, considered good	Note 11 Long-term loans and advances		
Related Parties 273,895,408 364,982,488 273,895,408 364,982,488 273,895,408 364,982,487,985 364,982,488 364,98	Secured, considered good - Others - Related Parties (Refer Note below)	249,923,788	
10 10 10 10 10 10 10 10		6 ,884,772	6,884,770
Unsecured, considered good (c) Loans and advances to related parties Unsecured, considered good (d) Balances with government authorities (e) Other loans and advances Unsecured, considered bad / non recoverable Others Unsecured, considered good Capital advances (Guarantee Deposits Secured, considered good Everon Power Private Ltd Loyal Credit and Investment Ltd Investment Ltd Unsecured, considered good Unsecured, considered good Everon Power Private Ltd Unsecured, considered good Everon Power Private Ltd Unsecured, considered good Everon Power Private Ltd Unsecured, considered good Others Unsecured, considered good Others Felated Parties Total South of the first of th	- Nelateu Faities	273,895,408	364,982,488
(e) Other loans and advances Unsecured, considered bad / non recoverable - Others 8,411,146 8,270,646 Total (a+b+c+d+e) 330,689,878 412,784,300 Capital advances / Guarantee Deposits Secured, considered good 2,365,196 - Everon Power Private Ltd 2,365,196 - Loyal Credit and Investment Ltd 82,447,795 90,450,677 Indus Finance limited 82,447,795 90,450,677 Note 12 Other non-current assets 82,447,795 125,187,253 Note 12 Other non-current assets 614,216,316 559,378,840 Question of the second of the	Unsecured, considered good (c) Loans and advances to related parties Unsecured, considered good	_	-
Capital advances / Guarantee Deposits Secured, considered good Everon Power Private Ltd 2,365,196 - Loyal Credit and Investment Ltd 82,447,795 90,450,677 Indus Finance limited 165,110,797 125,187,253 Note 12 Other non-current assets Unsecured, considered good 614,216,316 559,378,840 - Others 614,216,316 559,378,840 49,457,628 Total 664,705,828 608,836,468 Note 13 Inventories (a) Work-in-progress (Refer Note below) 30,176,938 30,301,036 (b) Stock-in-trade - Energy Stock 7,047,087 6,599,519 Total 37,224,025 36,900,555 Note: Details of inventory of work-in-progress - - Work in Progress 50 Mw Project - - Work in Progress 28 Mw Project - - Closing Stock 25,794,529 25,794,529 Work in Progress - Agri Division 4,382,409 4,506,507	(e) Other loans and advances Unsecured, considered bad / non recoverable - Others	8,411,146	8,270,646
Secured, considered good 2,365,196 - Everon Power Private Ltd 2,365,196 - Loyal Credit and Investment Ltd 82,447,795 90,450,677 Indus Finance limited 165,110,797 125,187,253 Note 12 Other non-current assets (a) Long-term trade advances Unsecured, considered good - Others 614,216,316 559,378,840 - Others 50,489,512 49,457,628 Total 664,705,828 608,836,468 Note 13 Inventories 30,176,938 30,301,036 (b) Stock-in-trade - Energy Stock 7,047,087 6,599,519 Total 37,224,025 36,900,555 Note: Details of inventory of work-in-progress Work in Progress 50 Mw Project Work in Progress 28 Mw Project Closing Stock 25,794,529 25,794,529 Work in Progress - Agri Division 4,382,409 4,506,507	, ,	330,689,878	412,784,300
(a) Long-term trade advances	Secured, considered good Everon Power Private Ltd Loyal Credit and Investment Ltd	82,447,795	, , .
Unsecured, considered good 614,216,316 559,378,840 - Related Parties 50,489,512 49,457,628 Total 664,705,828 608,836,468 Note 13 Inventories (a) Work-in-progress (Refer Note below) 30,176,938 30,301,036 (b) Stock-in-trade - Energy Stock 7,047,087 6,599,519 Total 37,224,025 36,900,555 Note: Details of inventory of work-in-progress - - Work in Progress 50 Mw Project - - Work in Progress 28 Mw Project - - Closing Stock 25,794,529 25,794,529 Work in Progress - Agri Division 4,382,409 4,506,507	Note 12 Other non-current assets		
Note 13 Inventories (a) Work-in-progress (Refer Note below) 30,176,938 30,301,036 (b) Stock-in-trade - Energy Stock 7,047,087 6,599,519 Total 37,224,025 36,900,555 Note: Details of inventory of work-in-progress Vork in Progress 50 Mw Project - - Work in Progress 28 Mw Project - - - Closing Stock 25,794,529 25,794,529 Work in Progress - Agri Division 4,382,409 4,506,507	Unsecured, considered good - Others	1 ' '	1 ' '
(a) Work-in-progress (Refer Note below) 30,176,938 30,301,036 (b) Stock-in-trade - Energy Stock 7,047,087 6,599,519 Total 37,224,025 36,900,555 Note: Details of inventory of work-in-progress Work in Progress 50 Mw Project - - Work in Progress 28 Mw Project - - Closing Stock 25,794,529 25,794,529 Work in Progress - Agri Division 4,382,409 4,506,507	Total	664,705,828	608,836,468
Note: Details of inventory of work-in-progress Work in Progress 50 Mw Project - - - Work in Progress 28 Mw Project - - - - Closing Stock 25,794,529 25,794,529 25,794,529 4,382,409 4,506,507	(a) Work-in-progress (Refer Note below)	I ' '	
Work in Progress 50 Mw Project - - - Work in Progress 28 Mw Project - - - Closing Stock 25,794,529 25,794,529 Work in Progress - Agri Division 4,382,409 4,506,507	Total	37,224,025	36,900,555
Work in Progress 28 Mw Project - - - Closing Stock 25,794,529 25,794,529 Work in Progress - Agri Division 4,382,409 4,506,507	Note: Details of inventory of work-in-progress		
	Work in Progress 28 Mw Project Closing Stock	' '	
	Total	30,176,938	30,301,036

CIN - L40108TN1995PLC032311

No. 5 is a 50 ft state of						
Notes forming part of the financial statement	ents					
Particulars	As at 31 March, 2015 Rs.	As at 31 March, 2014 Rs.				
Note 14 Trade receivables						
Trade receivables outstanding for a period exceeding six months from the date they were due for payment						
Unsecured, considered good Other Trade receivables	8 ,295,621	5,118,561				
Unsecured, considered good	35,060,641	5,511,576				
Total	43,356,262	10,630,137				
Note 15 Cash and cash equivalents						
(a) Cash on hand	577,155	501,992				
(b) Balances with banks						
(i) In current accounts	5,324,949	7,887,643				
(iii) In deposit accounts						
- Earmarked accounts (Refer Note (i) below)	38,287,311	38,800,000				
- Others (Refer Note (ii) below)	3,000,000	3,000,000				
(c) Others	-	-				
Total	47,189,415	50,189,635				
Cash & Cash Equivalents as per AS-3 Cash Flow Statement issued by ICAI	5,902,104	8,389,635				

Note:

- (i) Earmarked Deposit Account represents Fixed Deposits on which lien has been marked for the facilities availed from Banks
- (ii) Represents amount deposited with Bank of India,, Bangalore Main Branch, which was appropriated by the bank towards bank charges which the company is disputing.

Note 16 Short-term loans and advances		
(a) Loans and advances to employees		
Unsecured, considered good	2,331,095	1,938,622
(b) Prepaid expenses	1,651,579	4,954,517
Total	3,982,674	6,893,139
Note 17 Other current assets		
(a) Unamortised expenses		
(i) Share issue expenses / pre-operative expenses	3,796,004	3,796,004
(ii) Preliminary expenses - Cold storage	24,362	-
(iii) Others	1,602,583	-
Total	5,422,949	3,796,004



	Notes forming part of the financial statement	ents	
	Particulars	i	for the Year ended 31 March, 2014 Rs.
Note	18 Revenue from operations		
` ′	ale of products - Power (shown net off of Power Share Payments made) ale of Projects	189,932,867 -	219,855,132
Т	otal	189,932,867	219,855,132
Note	19 Other income		
(a)	Interest income (Refer Note (i) below)	51,254,639	19,469,750
(b)	Other non-operating income (Refer Note (ii) below)	142,654	84,200
	Total	51,397,293	19,553,950
Note			
(i)	Interest income comprises:		
	Interest from banks on deposits	2,795,391	3,300,000
	Interest income - associates	19,148,544	16,169,750
	Interest income - others (refer note below) Total - Interest income	29,310,704 51,254,639	19,469,750
(ii)	Other non-operating income comprises:	31,234,033	19,409,730
(11)	Dividend Income	12,500	12,500
	Others	128,310	71,700
	Profit on sale of asset	1,844	- 1,100
	Total - Other non-operating income	142,654	84,200
This agre	Interest income others represents claims lodged with electricity boards towards interest for belated payment ements entered into with the said Boards. 20 Cost of Generation of Power	s in tune with the po	wer purchase
note	20 Cost of Generation of Power		
(i)	Direct Cost incurred at Power Generation Site	62,005,128	55,437,149
	Total	62,005,128	55,437,149
Note	21 Project Expenses		
(i)	Purchases	-	-
(ii)	Project Expenses	-	880,795
Т	otal	-	880,795
Note	22 Changes in inventories of finished goods, work-in-progress and stock-in-trade		
lr	ventories at the end of the year:		
	/ork-in-progress	25,794,529	25,794,529
	ransfers from Project/ Purchase returns	7 047 007	8,500,000
_	nergy Stock	7,047,087 32,841,616	6,599,519 40,894,048
lr	eventories at the beginning of the year:	02,071,010	70,007,070
٧	/ork-in-progress	25,794,529	
Е	nergy Śtock	6,599,519	
j.	et (inereese) / decreese	32,394,048	
N	et (increase) / decrease	(447,568)	(3,533,672)

Particulars Particulars Res	Notes forming part of the financial statements				
Note 23 Employee benefits expense Salaries and wages 15,290,059 14,229,358 Contributions to provident and other funds 1,625,632 589,188 589,188 584,833 1,099,076 570,100 57	Particulars				
Contributions to provident and other funds 1,625,632 589,188 1,089,676 1,089,676 1,089,676 1,089,676 1,089,676 1,089,676 1,089,676 1,089,676 1,089,676 1,089,676 1,089,676 1,089,676 1,089,676 1,089,672 2,000 1,000	Note 23 Employee benefits expense	1307			
Contributions to provident and other funds 1,625,632 589,188 1,089,676 1,089,676 1,089,676 1,089,676 1,089,676 1,089,676 1,089,676 1,089,676 1,089,676 1,089,676 1,089,676 1,089,676 1,089,676 1,089,672 2,000 1,000	Salaries and wages	15,290,059	14.229.358		
Employee medicalim insurance 913,145 - Total 18,693,219 15,908,222 Note 24 Finance costs (a) Interest expense on: (b) Borrowings 60,407,727 47,139,039 (ii) Others - Processing Charges 60,407,727 47,169,049 Total 60,407,727 47,169,049 Note 25 Other expenses 912,240 806,460 Advertisement 340,640 208,596 Repairs and maintenance - Buildings 1,571,109 1,364,429 Repairs and maintenance - Vehicles 66,723 904,308 Repairs and maintenance - Vehicles 68,723 904,308 Repairs and maintenance - Vehicles 68,723 904,308 Repairs and maintenance - Vehicles 68,723 904,308 Insurance 68,723 904,308 Repairs and maintenance - Vehicles 68,723 904,308 Repairs and maintenance - Vehicles 68,723 904,308 Repairs and maintenance - Vehicles 68,723 904,308 Repairs and maintenance - Suildings 68,723 904,308 Repairs and ma		I	, ,		
Employee medicalim insurance 913,145 - Total 18,693,219 15,908,222 Note 24 Finance costs (a) Interest expense on: (b) Borrowings 60,407,727 47,139,039 (ii) Others - Processing Charges 60,407,727 47,169,049 Total 60,407,727 47,169,049 Note 25 Other expenses 912,240 806,460 Advertisement 340,640 208,596 Repairs and maintenance - Buildings 1,571,109 1,364,429 Repairs and maintenance - Vehicles 66,723 904,308 Repairs and maintenance - Vehicles 68,723 904,308 Repairs and maintenance - Vehicles 68,723 904,308 Repairs and maintenance - Vehicles 68,723 904,308 Insurance 68,723 904,308 Repairs and maintenance - Vehicles 68,723 904,308 Repairs and maintenance - Vehicles 68,723 904,308 Repairs and maintenance - Vehicles 68,723 904,308 Repairs and maintenance - Suildings 68,723 904,308 Repairs and ma		I	· '		
Note 24 Finance costs (a) Interest expense on: (i) Borrowings 60,407,727 47,139,039 (ii) Others - Processing Charges 5,000 5,010 5,010 7 total 60,407,727 47,169,049 806,460 80,407,727 47,169,049 806,460 80,407,727 47,169,049 806,460 80,407,727 47,169,049 806,460 80,407,727 47,169,049 806,460 80,407,727 47,169,049 806,460 80,407,727 47,169,049 806,460 80,407,727 47,169,049 806,460 80,407,727 47,169,049 806,460 80,407,727 47,169,049 806,460 80,407,409 80,4060		913,145			
(a) Interest expense on: (i) Borrowings 60,407,727 47,139,039 25,000 25,000 5,016 5,016 5,016 5,016 5,016 5,016 5,016 5,016 5	Total	18,693,219	15,908,222		
(i) Borrowings 60,407,727 47,139,039 (ii) Others - Processing Charges 25,000 (iii) Interes ton TDS 5,010 Total 60,407,727 47,169,049 Note 25 Other expenses 8 Power and fuel 912,240 806,460 Advertisement 340,640 208,596 Repairs and maintenance - Buildings 1,571,109 1,364,429 Repairs and maintenance - Vehicles 626,591 674,209 Insurance 86,723 904,308 Rates and taxes 2,924,879 5,307,061 Communication 658,006 591,673 Travelling and conveyance 2,644,845 5,183,618 Printing and stationery 541,387 405,936 Business promotion 104,085 754,941 AGM / EGM Expenses 1,152,242 1,053,648 Legal and professional 6,579,292 3,814,839 Bank Charges 125,1994 8,604 Books & Periodicals 17,986 41,529 Stiting Fees 289,664 167,304	Note 24 Finance costs				
(ii) Others - Processing Charges 25,000 (iii) Interest on TDS 47,169,049 Note 25 Other expenses 80,407,727 47,169,049 Power and fuel 912,240 806,460 Advertisement 340,640 208,596 Repairs and maintenance - Buildings 1,571,109 1,364,429 Repairs and maintenance - Vehicles 662,591 674,209 Insurance 86,723 904,308 Rates and taxes 2,924,879 5,307,061 Communication 658,006 591,673 Travelling and conveyance 541,387 405,396 Printing and stationery 541,387 405,396 Business promotion 104,085 754,941 AGM / EGM Expenses 1,152,422 1,536,648 Legal and professional 6,579,292 3,814,839 Bank Charges 1,251,994 8,604 Books & Periodicals 17,986 41,529 Sitting Fees 269,664 167,304 Payments to auditors (Refer Note below) 300,000 371,983 Mis	(a) Interest expense on:				
(iii) Interest on TDS - 5,010 Total 60,407,727 47,169,049 Note 25 Other expenses - Power and fuel 912,240 806,460 Advertisement 340,640 208,596 Repairs and maintenance - Buildings 1,571,109 1,364,429 Repairs and maintenance - Vehicles 62,6591 674,209 Insurance 86,723 904,308 Rates and taxes 2,924,879 5,307,061 Communication 658,006 591,673 Travelling and conveyance 2,644,845 5,183,618 Printing and stationery 541,387 405,936 Business promotion 104,085 754,941 AGM / EGM Expenses 1,152,242 1,053,648 Legal and professional 6,579,292 3,814,839 Bank Charges 1,251,994 8,04 Books & Periodicals 17,986 41,529 Sitting Fees 289,664 167,304 Payments to auditors (Refer Note below) 300,000 371,935 Miscellaneous expe		60,407,727	47,139,039		
Total 60,407,727 47,169,049 Note 25 Other expenses Common fuel 806,460 Advertisement 340,640 208,596 Repairs and maintenance - Buildings 1,571,109 1,364,429 Repairs and maintenance - Vehicles 626,591 674,209 Insurance 86,723 904,308 Rates and taxes 2,924,879 5,307,061 Communication 658,006 591,673 Travelling and conveyance 2,644,845 5,183,618 Printing and stationery 541,387 405,936 Business promotion 104,085 754,941 AGM / EGM Expenses 1,152,242 1,053,648 Legal and professional 6,579,292 3,814,839 Bank Charges 1,251,994 8,604 Books & Periodicals 17,986 41,529 Sitting Fees 269,664 167,304 Payments to auditors (Refer Note below) 300,000 371,983 Miscellaneous expenses 272,006 3,165,860 Total 20,253,689 24,824,998 <	(ii) Others - Processing Charges	-	25,000		
Note 25 Other expenses Book and fuel and fuel advertisement 912,240 and 6,460 a	(iii) Interest on TDS	-	5,010		
Power and fuel 912,240 806,460 Advertisement 340,640 208,596 Repairs and maintenance - Buildings 1,571,109 1,364,429 Repairs and maintenance - Vehicles 626,591 674,209 Insurance 86,723 904,308 Rates and taxes 2,924,879 5,307,061 Communication 658,006 591,673 Travelling and conveyance 2,644,845 5,183,618 Printing and stationery 541,387 405,936 Business promotion 104,085 75,4941 AGM / EGM Expenses 1,152,242 1,053,648 Legal and professional 6,579,292 3,814,839 Bank Charges 1,251,994 8,604 Books & Periodicals 17,986 41,529 Siting Fees 269,664 167,304 Payments to auditors (Refer Note below) 300,000 371,983 Miscellaneous expenses 272,006 3,165,860 Notes: (i) Payments to the auditors comprises 20,253,689 24,824,998 Note 2 Exceptional items <td>Total</td> <td>60,407,727</td> <td>47,169,049</td>	Total	60,407,727	47,169,049		
Advertisement 340,640 208,596 Repairs and maintenance - Buildings 1,571,109 1,364,429 Repairs and maintenance - Vehicles 626,591 674,209 Insurance 86,723 904,308 Rates and taxes 2,924,879 5,307,061 Communication 658,006 591,673 Travelling and conveyance 2,644,845 5,183,618 Printing and stationery 541,387 405,936 Business promotion 104,085 754,941 AGM / EGM Expenses 1,152,242 1,053,648 Legal and professional 6,579,292 3,814,839 Bank Charges 1,251,994 8,604 Books & Periodicals 17,986 41,529 Sitting Fees 269,664 167,304 Payments to auditors (Refer Note below) 300,000 371,983 Miscellaneous expenses 272,006 3,165,860 Notes: (i) Payments to the auditors comprises 20,253,689 24,824,998 Notes: (i) Payments to the auditors comprises 20,000 250,000	Note 25 Other expenses				
Advertisement 340,640 208,596 Repairs and maintenance - Buildings 1,571,109 1,364,429 Repairs and maintenance - Vehicles 626,591 674,209 Insurance 86,723 904,308 Rates and taxes 2,924,879 5,307,061 Communication 658,006 591,673 Travelling and conveyance 2,644,845 5,183,618 Printing and stationery 541,387 405,936 Business promotion 104,085 754,941 AGM / EGM Expenses 1,152,242 1,053,648 Legal and professional 6,579,292 3,814,839 Bank Charges 1,251,994 8,604 Books & Periodicals 17,986 41,529 Sitting Fees 269,664 167,304 Ayments to auditors (Refer Note below) 300,000 371,983 Miscellaneous expenses 272,006 3,165,860 Notes: () 200,000 250,000 As auditors - statutory audit 200,000 50,000 As auditors - tax audit 100,000	Power and fuel	912.240	806.460		
Repairs and maintenance - Buildings 1,571,109 1,364,429 Repairs and maintenance - Vehicles 626,591 674,209 Insurance 86,723 904,308 Rates and taxes 2,924,879 5,307,061 Communication 658,006 591,673 Travelling and conveyance 2,644,845 5,183,618 Printing and stationery 541,387 405,936 Business promotion 104,085 754,941 AGM / EGM Expenses 1,152,242 1,053,648 Legal and professional 6,579,292 3,814,839 Bank Charges 1,251,994 8,604 Books & Periodicals 17,986 41,529 Sitting Fees 289,664 167,304 Payments to auditors (Refer Note below) 300,000 371,983 Miscellaneous expenses 272,006 3,165,860 Total 20,253,689 24,824,998 Notes: (i) Payments to the auditors comprises 20,000 250,000 As auditors - statutory audit 200,000 50,000 As auditors - Tax audi					
Insurance 86,723 904,308 Rates and taxes 2,924,879 5,307,061 Communication 658,006 591,673 Travelling and conveyance 2,644,845 5,183,618 Printing and stationery 541,387 405,936 Business promotion 104,085 754,941 AGM / EGM Expenses 1,152,242 1,053,648 Legal and professional 6,579,292 3,814,839 Bank Charges 1,251,994 8,604 Books & Periodicals 17,986 41,529 Sitting Fees 269,664 167,304 Payments to auditors (Refer Note below) 300,000 371,983 Miscellaneous expenses 272,006 3,165,860 Total 20,253,689 24,824,998 Notes: (i) Payments to the auditors comprises 2 2 As auditors - statutory audit 200,000 250,000 As auditors - Tax audit 100,000 50,000 For Certification matters - - For Certification matters - -	Repairs and maintenance - Buildings	1,571,109	1,364,429		
Rates and taxes 2,924,879 5,307,061 Communication 658,006 591,673 Travelling and conveyance 2,644,845 5,183,613 Printing and stationery 541,387 405,936 Business promotion 104,085 754,941 AGM / EGM Expenses 1,152,242 1,053,648 Legal and professional 6,579,292 3,814,839 Bank Charges 1,251,994 8,604 Books & Periodicals 17,986 41,529 Sitting Fees 269,664 167,304 Payments to auditors (Refer Note below) 300,000 371,983 Miscellaneous expenses 272,006 3,165,860 Notes: 20,253,689 24,824,998 Notes: 20,000 250,000 As auditors - Statutory audit 200,000 250,000 As auditors - Tax audit 100,000 50,000 As auditors - Tax audit 100,000 50,000 For certification matters - - - For Certification matters - -	Repairs and maintenance - Vehicles	626,591	674,209		
Communication 658,006 591,673 Travelling and conveyance 2,644,845 5,183,618 Printing and stationery 541,387 405,936 Business promotion 104,085 754,941 AGM / EGM Expenses 1,152,242 1,053,648 Legal and professional 6,579,292 3,814,839 Bank Charges 1,251,994 8,604 Books & Periodicals 17,986 41,529 Sitting Fees 269,664 167,304 Payments to auditors (Refer Note below) 300,000 371,983 Miscellaneous expenses 272,006 3,165,860 Total 20,253,689 24,824,998 Notes: (i) Payments to the auditors comprises 200,000 250,000 As auditors - Statutory audit 200,000 250,000 As auditors - Tax audit 100,000 50,000 For taxation matters - - For Certification matters - - For Certification matters - - For Prior Period Items Off* -		86,723	904,308		
Travelling and conveyance 2,644,845 5,183,618 Printing and stationery 541,387 405,936 Business promotion 104,085 754,941 AGM / EGM Expenses 1,152,242 1,053,648 Legal and professional 6,579,292 3,814,839 Bank Charges 1,251,994 8,604 Books & Periodicals 17,986 41,529 Sitting Fees 269,664 167,304 Payments to auditors (Refer Note below) 300,000 371,983 Miscellaneous expenses 272,006 3,165,860 Total 20,253,689 24,824,998 Notes: (i) Payments to the auditors comprises 200,000 250,000 As auditors - statutory audit 200,000 250,000 As auditors - Tax audit 100,000 50,000 For taxation matters - - For Certification matters - - Total 300,000 371,983 Note 26 Exceptional items - - Miscellaneous Expenses Written Off - 8	Rates and taxes	2,924,879	5,307,061		
Printing and stationery 541,387 405,936 Business promotion 104,085 754,941 AGM / EGM Expenses 1,152,242 1,053,648 Legal and professional 6,579,292 3,814,839 Bank Charges 1,251,994 8,604 Books & Periodicals 17,986 41,529 Sitting Fees 269,664 167,304 Payments to auditors (Refer Note below) 300,000 371,983 Miscellaneous expenses 272,006 3,165,860 Total 20,253,689 24,824,998 Notes: (i) Payments to the auditors comprises 20,000 250,000 As auditors - statutory audit 200,000 250,000 As auditors - Tax audit 100,000 50,000 For taxation matters - - - For Certification matters - - - Total 300,000 371,983 Note 26 Exceptional items - - - Miscellaneous Expenses Written Off - - 8,170,060			591,673		
Business promotion 104,085 754,941 AGM / EGM Expenses 1,152,242 1,053,648 Legal and professional 6,579,292 3,814,839 Bank Charges 1,251,994 8,604 Books & Periodicals 17,986 41,529 Sitting Fees 269,664 167,304 Payments to auditors (Refer Note below) 300,000 371,983 Miscellaneous expenses 272,006 3,165,860 Total 20,253,689 24,824,998 Notes: (i) Payments to the auditors comprises 200,000 250,000 As auditors - statutory audit 200,000 250,000 As auditors - Tax audit 100,000 50,000 For taxation matters - - - For Certification matters - - - - Total 300,000 371,983 - - - - - - - - - - - - - - - - - - - <td< td=""><td></td><td></td><td>' '</td></td<>			' '		
AGM / EGM Expenses 1,152,242 1,053,648 Legal and professional 6,579,292 3,814,839 Bank Charges 1,251,994 8,604 Books & Periodicals 17,986 41,529 Sitting Fees 269,664 167,304 Payments to auditors (Refer Note below) 300,000 371,983 Miscellaneous expenses 272,006 3,165,860 Total 20,253,689 24,824,998 Notes: (i) Payments to the auditors comprises 200,000 250,000 As auditors - statutory audit 200,000 250,000 As auditors - Tax audit 100,000 50,000 For taxation matters - - For Certification matters - 71,983 Total 300,000 371,983 Note 26 Exceptional items - - Miscellaneous Expenses Written Off - - Prior Period Items Off* - 8,170,060 Less: - 8,170,060 Transfer from Reserves - 8,170,060			· '		
Legal and professional 6,579,292 3,814,839 Bank Charges 1,251,994 8,604 Books & Periodicals 17,986 41,529 Sitting Fees 269,664 167,304 Payments to auditors (Refer Note below) 300,000 371,983 Miscellaneous expenses 272,006 3,165,860 Total 20,253,689 24,824,998 Notes: 200,000 250,000 As auditors - statutory audit 200,000 50,000 As auditors - Tax audit 100,000 50,000 For taxation matters - - For Certification matters - 71,983 Total 300,000 371,983 Note 26 Exceptional items - - Miscellaneous Expenses Written Off - - Prior Period Items Off* - 8,170,060 Less: - 8,170,060 Transfer from Reserves - 8,170,060		. ,	. , .		
Bank Charges 1,251,994 8,604 Books & Periodicals 17,986 41,529 Sitting Fees 269,664 167,304 Payments to auditors (Refer Note below) 300,000 371,983 Miscellaneous expenses 272,006 3,165,860 Total 20,253,689 24,824,998 Notes: (i) Payments to the auditors comprises 200,000 250,000 As auditors - statutory audit 200,000 250,000 As auditors - Tax audit 100,000 50,000 For taxation matters - - For Certification matters - 71,983 Total 300,000 371,983 Note 26 Exceptional items - - Miscellaneous Expenses Written Off - - Prior Period Items Off* - 8,170,060 Less: - 8,170,060 Transfer from Reserves - 8,170,060					
Books & Periodicals 17,986 41,529 Sitting Fees 269,664 167,304 Payments to auditors (Refer Note below) 300,000 371,983 Miscellaneous expenses 272,006 3,165,860 Total 20,253,689 24,824,998 Notes: (i) Payments to the auditors comprises 200,000 250,000 As auditors - statutory audit 200,000 50,000 As auditors - Tax audit 100,000 50,000 For taxation matters - - For Certification matters - 71,983 Total 300,000 371,983 Note 26 Exceptional items - - Miscellaneous Expenses Written Off - - Prior Period Items Off* - 8,170,060 Less: - 8,170,060 Total - 8,170,060			- , - ,		
Sitting Fees 269,664 167,304 Payments to auditors (Refer Note below) 300,000 371,983 Miscellaneous expenses 272,006 3,165,860 Total 20,253,689 24,824,998 Notes: (i) Payments to the auditors comprises 200,000 250,000 As auditors - statutory audit 200,000 250,000 As auditors - Tax audit 100,000 50,000 For taxation matters - 71,983 Total 300,000 371,983 Note 26 Exceptional items - - Miscellaneous Expenses Written Off - - Prior Period Items Off* - 8,170,060 Less: - 8,170,060 Transfer from Reserves - 8,170,060 Total - 8,170,060					
Payments to auditors (Refer Note below) 300,000 371,983 Miscellaneous expenses 272,006 3,165,860 Total 20,253,689 24,824,998 Notes: 300,000 250,000 Payments to the auditors comprises 200,000 250,000 As auditors - statutory audit 200,000 50,000 As auditors - Tax audit 100,000 50,000 For taxation matters - 71,983 Total 300,000 371,983 Note 26 Exceptional items 300,000 371,983 Note 26 Exceptional items - - Miscellaneous Expenses Written Off - - - Prior Period Items Off* - 8,170,060 Less: - 8,170,060 Total - 8,170,060		,	,		
Miscellaneous expenses 272,006 3,165,860 Total 20,253,689 24,824,998 Notes:					
Total 20,253,689 24,824,998 Notes:					
Notes: (i) Payments to the auditors comprises As auditors - statutory audit 200,000 250,000 As auditors - Tax audit 100,000 50,000 For taxation matters - - For Certification matters - 71,983 Total 300,000 371,983 Note 26 Exceptional items - - Miscellaneous Expenses Written Off - - Prior Period Items Off* - 8,170,060 Less: - 8,170,060 Transfer from Reserves - 8,170,060 Total - - -					
As auditors - statutory audit 200,000 250,000 As auditors - Tax audit 100,000 50,000 For taxation matters - - For Certification matters - 71,983 Total 300,000 371,983 Note 26 Exceptional items - - Miscellaneous Expenses Written Off - - Prior Period Items Off* - 8,170,060 Less: - 8,170,060 Transfer from Reserves - 8,170,060 Total - - -			_ 1,0_ 1,000		
As auditors - Tax audit 100,000 50,000 For taxation matters - - For Certification matters - 71,983 Total 300,000 371,983 Note 26 Exceptional items - - Miscellaneous Expenses Written Off - - Prior Period Items Off* - 8,170,060 Less: - 8,170,060 Transfer from Reserves - 8,170,060 Total - -	(i) Payments to the auditors comprises				
For taxation matters For Certification matters Total Total Note 26 Exceptional items Miscellaneous Expenses Written Off Prior Period Items Off* Less: Transfer from Reserves Total	As auditors - statutory audit	200,000	250,000		
For Certification matters	As auditors - Tax audit	100,000	50,000		
Total 300,000 371,983 Note 26 Exceptional items - - Miscellaneous Expenses Written Off - - - Prior Period Items Off* - 8,170,060 Less: - 8,170,060 Transfer from Reserves - 8,170,060 Total - - -	For taxation matters	-	-		
Note 26 Exceptional items Image: Control of the control	For Certification matters		71,983		
Miscellaneous Expenses Written Off - - - - 8,170,060 - 8,170,060 - - 1,170,060 - - - 8,170,060 - - - - 0,000 - <		300,000	371,983		
Prior Period Items Off* - 8,170,060 Less: - 8,170,060 Transfer from Reserves - 8,170,060 Total - -	•				
Less: - 8,170,060 Total -		-			
Transfer from Reserves - 8,170,060 Total		-	8,170,060		
Total	2000.		0 470 000		
* Represents charges appropriated by TANGEDCO		-	0,170,000		
	* Represents charges appropriated by TANGEDCO	'			



Note 27 A		ning part of the financial		ents		
Note 27 A	dditional information to t	ne financiai statemen Particulars				
Note		Faiticulais	•	As at 31 March, 2	2015	As at 31 March, 2014 Rs. In lacs
27.1	Contingent liabilities and comm (to the extent not provided for) Income Tax - various years Service Tax : F Y 2007 -08 VAT : F Ys 2007 -08 and 2008 - 0 Others			138 214	3.66 1.83 3.09).00	800.14 214.83 76.09 150.00
27.2	Disclosures required under Sec	tion 22 of the Micro, Small an	d Medium			· · · · · · · · · · · · · · · · · · ·
	Pa	rticulars		As at 31 March, 2 Rs.	2015	As at 31 March, 2014 Rs.
	(i) Principal amount remaining un of the accounting year	paid to any supplier as at the e	end		_	-
	Dues to Micro and Small Enterpri the basis of information collected					
27.3	Disclosure as per Clause 32 of the Listing Agreements with the Stock Exchanges Loans and advances in the nature of loans given to subsidiaries, associates and others and investment in shares of the Company by such parties:					
	Name of the party Relationship Amount outstanding outsta					aximum balance itstanding during the year
	Indus Finance Limited	Company where Key Management Personnel has a significant influence.	165,110,797 (125,187,253)		165,110,797 (125,187,253)	
	Indowind Power Private Limited (Trade Receivable)	Subsidiary		-		49,438,330
Note: Figur	res in bracket relate to the previous ye	ear.				
	Foreign Curre	ency transactions		for the Year ended 31 Marc Rs.	h, 2015	for the Year ended 31 March, 2014 Rs.
27.4	Expenditure in Foreign Current Travelling Expenses Fees Interest payment	су		52,384,	- - 310	102,594 747,646 22,964,332
	Earnings in foreign exchange					-



lote 27	Notes forming part of the financial statements Additional information to the financial statements	
27.5	Employee benefit plans Defined contribution plans The Company has provided for retirement benefits to the employees such as Gratuity, Provice Company has formulated in consultation with the Life Insurance Corporation of India, for Grat benefit plans, the details of which are as follows:	
		Rs.
	Accrued Gratuity Liability*	3,130,377
	Actuarial Value of Accrued Gratuity Liability*	2,959,065
	Fund with Life Insurance Corporation of India* Net Liability	2,959,065
	Assumptions for Actuarial Valuation Discounting Rate Salary Escalation Rate Method of Valuation	8.00% 7.00% Projected unit credit method
	** Details shown above are based on Actuarial Valuation Report of LIC as on 01/08/2014. Revised Liability will be available only by August 2015 and hence actuarial liability cannot be ascertained.	



Note 27 Disclosures under Accounting Standards (contd.)

Note 27.6

CIN - L40108TN1995PLC032331
Notes forming part of the financial statements

Particulars

Expenses which are not directly identifiable to each reportable segment have been allocated on the basis of associated revenues of the segment and manpower efforts. All other expenses which are not attributable or allocable to segments have been disclosed as unallocable expenses. Assets and liabilities that are directly attributable or allocable to segments are disclosed under each reportable segment. All other assets and liabilities are disclosed as unallocable. Fixed assets that are used interchangeably amongst segments are not allocated to primary and secondary segments. The Company has identified business segments as its primary segment and geographic segments as its secondary segment. Business segments are primarily Power Generation, Project Sale and Others which include Finance. Revenues and expenses directly attributable to segments are reported under each reportable segment. Segment information

		For the year e	For the year ended 31 March, 2015	1, 2015	
Particular	Bu	Business segments		i	
0.0000000000000000000000000000000000000	Power Rs.	Project Rs.	Others Rs.	Eliminations Rs.	lotal Rs.
Revenue	189,932,867	,	51,397,293	'	241,330,160
Expenses	(213,833,132) 121,965,287		(008,000,8		121,965,287
Segment result	67,967,580		51,397,293		119,364,873
Unallocable expenses (net)	(119,901,011)	'	(008,000,8	•	114,371,118
Operating income					4,993,755
Profit before taxes					4,993,755
Tax expense					(2,973,539) 2,785,605 (2,785,605)
Net profit for the year					2,208,150
(Figures in bracket represents previous year)					(904,724)
		For the year ended 31 March, 2015	arch, 2015		
Particulare	Bu	Business segments			
0.0000000000000000000000000000000000000	Power Rs.	Project Rs.	0	Others Rs.	Total Rs.
Segment assets	3,056,796,707		- 1	107,843,802	
Total assets	(0, 150, 005, 000)			, , , , , , , , , , , , , , , , , , , ,	3,164,640,509
Segment liabilities	773,866,716				(9,203,037,034)
Total liabilities	(050,77,330)		,		773,866,716 (820,773,538)



Where Key Managerial Personnel has a significant influence.		Notes forming part	of the fin	ancia	l statements		
27.7 a Related party transactions Details of related parties: Description of relationship Subsidiary Associates and Companies where Key Managerial Personnel has a significant influence. Rey Managerial Personnel (KMP) Key Managerial Personnel (KMP) Key Managerial Personnel (KMP) Note: Related parties have been identified by the Management. Details of related party transactions during the year ended 31 March, 2015 and balances outstanding as at 31 March, 2015: Nature of Transactions Subsidiaries Nature of Transactions Subsidiaries Note: Related parties have been identified by the Management. Power Share Income Interest Income Travelling Expenses Conveyance Salary Sitting Fees Investments Balances outstanding at the end of the year Capital advances / Acquisition of 6Mw Wind project Capital advances / Guarantee Deposits Secured Other Current Assets	Note 27 D	Disclosures under Accounting Sta	ındards	(con	td.)		
Details of related parties: Description of relationship Subsidiary	Note		Parti	cular	'S		
Description of relationship Subsidiary Associates and Companies where Key Managerial Personnel has a significant influence. Indowind Power Private Limited Indus Finance Limited Indus Private Limited Loyal Credit & Investments Limited Indus Private Limi	27.7	Related party transactions					
Subsidiary Associates and Companies where Key Managerial Personnel has a significant influence. Indowind Power Private Limited Indus Finance Limited Indus Coentries Limited Indus Coentries Industries Limited Indus Nutri Power Pvt Ltd Loyal Credit & Investments Limited Indus Capital Pvt Limited Everon Power Pitd. Bekae Properties P Ltd.	27.7 a	Details of related parties:					
Associates and Companies where Key Managerial Personnel has a significant influence. Indus Finance Limited Ind Eco Ventures Limited IndoNet Global Limited Indus Nutri Power PVL Ltd Loyal Credit & Investments Limited Indus Capital Pvt Limited Everon Power Pl ttd. Bekae Properties P Ltd. Bala V Kutti, Chairman K S Ravindranath, Whole Time Director S Diraviam, Company Secretary K K Dinakar, President Finance Note: Related parties have been identified by the Management. Details of related party transactions during the year ended 31 March, 2015 and balances outstanding as at 31 March, 2015: Nature of Transactions Subsidiaries Companies where Key Managerial Personnel has a significant influence.		Description of relationship		Na	mes of related p	arties	
Personnel has a significant influence. Ind Eco Ventures Limited Indus Nutri Power Pvt Ltd Loyal Credit & Investments Limited Indus Nutri Power Pvt Ltd Loyal Credit & Investments Limited Indus Capital Pvt Limited Everon Power Pvt Ltd Everon Power Pvt Ltd Bekae Properties P Ltd. Bekae Properties P Ltd. Bekae Properties P Ltd. Bala V Kutti, Chairman K S Ravindranath, Whole Time Director S Diraviam, Company Secretary K K Dimakar, President Finance Note: Related parties have been identified by the Management. Details of related party transactions during the year ended 31 March, 2015 and balances outstanding as at 31 March, 2015: Nature of Transactions Subsidiaries Companies WMP Managerial Personnel has a significant influence. Power Share Income Interest Income 19,148,544 Travelling Expenses 20,114,978 Conveyance Salary 3,835,076 Sitting Fees Investments 8,365,600 170,0 Investments Balances outstanding at the end of the year Capital Advances - Acquisition of 6Mw Wind project Capital advances / Guarantee Deposits Secured Other Current Assets						imited	
IndoNet Global Limited Indus Nutri Power Pvt Ltd Loyal Credit & Investments Limited Indus Capital Pvt Limited Everon Power Pvt Ltd Bekae Properties P Ltd. Bekae Properties P Ltd. Bala V Kutti, Chairman K S Ravindranath, Whole Time Director S Diraviam, Company Secretary K K Dinakar, President Finance Note: Related parties have been identified by the Management. Details of related party transactions during the year ended 31 March, 2015 and balances outstanding as at 31 March, 2015: Nature of Transactions Subsidiaries Companies where Key Managerial Personnel has a significant influence. Power Share Income Interest Income Inter							
Loyal Credit & Investments Limited Indus Capital Pvt Limited Everon Power Ptld. Bekae Properties P Ltd. Bala V Kutti, Chairman K S Ravindranath, Whole Time Director S Diraviam, Company Secretary K K Dinakar, President Finance Note: Related parties have been identified by the Management. Details of related party transactions during the year ended 31 March, 2015 and balances outstanding as at 31 March, 2015: Nature of Transactions Subsidiaries Companies where Key Managerial Personnel has a significant influence.		reisonnernas a significant influence.					
Indus Capital Pvt Limited Everon Power P Itd. Bekae Properties P Ltd. Bekae Properties P Ltd. Bala V Kutti, Chairman K S Ravindranath, Whole Time Director S Diraviam, Company Secretary K K Dinakar, President Finance							
Rey Managerial Personnel (KMP) Bekae Properties P Ltd. Bala V Kutti, Chairman K S Ravindranath, Whole Time Director S Diraviam, Company Secretary K K Dinakar, President Finance				Indus (Capital Pvt Limited	is Lillilleu	
Rey Managerial Personnel (KMP) Bala V Kutti, Chairman K S Ravindranath, Whole Time Director S Diraviam, Company Secretary K K Dinakar, President Finance							
S. Diraviam, Company Secretary K. K. Dinakar, President Finance		Key Managerial Personnel (KMP)					
Note: Related parties have been identified by the Management. Details of related party transactions during the year ended 31 March, 2015 and balances outstanding as at 31 March, 2015: Nature of Transactions Subsidiaries Companies where Key Managerial Personnel has a significant influence.							
Note: Related parties have been identified by the Management. Details of related party transactions during the year ended 31 March, 2015 and balances outstanding as at 31 March, 2015: Nature of Transactions							
Nature of Transactions			ied by the	Mana	gement.		
Nature of Transactions	27.7 b		during the	e year	ended 31 Marc	h, 2015 and ba	alances
Power Share Income		outstanding as at 31 March, 2015:					
Power Share Income		Nature of Transactions					Directors
Personnel has a significant influence. Power Share Income 84,364,977 8,016,906 -							
Power Share Income							
Power Share Income							
Interest Income					influence.		
Travelling Expenses			84,364	4,977		-	-
Conveyance 109,500 Salary 60,000 170,0 Investments 8,365,600 60,000 170,0 Balances outstanding at the end of the year Capital Advances - Acquisition of 6Mw Wind project 411,275,117 Capital advances / Guarantee Deposits - Secured Other Current Assets 1,602,583				-	19,148,544	- 1 114 070	-
Salary				-			-
Investments 8,365,600		1 ,		-	-	,	-
Balances outstanding at the end of the year Capital Advances - Acquisition of 6Mw Wind project Capital advances / Guarantee Deposits - Secured Other Current Assets 411,275,117 249,923,788 1,602,583		1 *		-	-	60,000	170,000
Capital Advances - Acquisition of 6Mw Wind project Capital advances / Guarantee Deposits - Secured Other Current Assets 411,275,117 249,923,788 1,602,583		Investments	8,36	5,600	-	-	-
Wind project 411,275,117 Capital advances / Guarantee Deposits - Secured 249,923,788 Other Current Assets 1,602,583							
Capital advances / Guarantee Deposits - Secured Other Current Assets 249,923,788 1,602,583					411 275 117		
- Secured 249,923,788 Other Current Assets 1,602,583					711,210,111		
		- Secured			1 1 1		
			50.40	1 22/	l I		
Long-renn naue auvances 30,401,224 00,200		Long-reim trade advances	50,40	1,224	00,200		



CIN - L40108TN1995PLC032311

Notes forming part of the financial statements Note 27 Disclosures under Accounting Standards (contd.)

Ref. No.	Particulars	For the Year ended 31 March, 2015 Rs.	For the Year ended 31 March, 2014 Rs.
27.8	Earnings per share		
	Basic -Total & Continuing operations	0.000.450	004.704
	Net profit / (loss) for the year from continuing operations	2,208,150	964,724
	Net profit / (loss) for the year from continuing operations attributable to the equity shareholders	2,208,150	964.724
	Weighted average number of equity shares	89,741,486	89,741,486
	Par value per share	1 0.00	10.00
	Earnings per share from continuing operations - Basic	0.02	0.01
	Diluted - Total & Continuing operations	0.02	0.01
	Net profit / (loss) for the year from continuing operations after adjusting for Interest Payment / Dividend relating to Potential Dilutive Equity Shares	2,208,150	964,724
	Net Profit / (loss) as computed by above attributable to the equity shareholders	2,208,150	964.724
	Weighted average number of equity shares after adding Potential	108,894,498	108,894,498
	Dilutive Equity Shares	100,034,430	100,034,430
	Par Value per share	1 0.00	10.00
	Earnings per share from continuing operations	0.02	0.01
27.9	Deferred tax (liability) / asset	0.02	0.0.
	Opening Balance - Deferred Tax Liability	63,964,777	61,955,962
	Total value of items consituting timing differences for Deferred Tax effect	(5,021,911)	(5,910,018)
	Tax effect of items constituting deferred tax effect	(1,706,948)	(2,008,815)
	MAT Credit availed for current year	-	- 1
	Net deferred tax - Liability	(1,706,948)	(2,008,815)
	Closing Balance - Deferred Tax Liability	65,671,725	63,964,777
	The Company has recognised deferred tax asset on unabsorbed deprecial deferred tax liability on the difference between the book balance and the value of lincome Tax (or). The Company has recognised deferred tax asset on unabsubusiness losses based on the Management's estimates of future profits coorders received by the Company.	vritten down value of sorbed depreciation a	fixed assets under and brought forward
28	Previous year's figures		
	Previous year's figures have been regrouped / reclassified wherever necess classification / disclosure.	ary to correspond wi	th the current year's

In terms of our report attached.

For V. Ramaratnam & Co. Chartered Accountants

FRN: 002956S R. Sundar Partner

Membership No.: 012339 Place: Chennai.

Date: 13th June, 2015

BALA V KUTTI

Chairman DIN - 00765036

RAGHAVAN T S Director DIN - 00446651

for and on behalf of the Board of Directors

RAVINDRANATH KS Director DIN - 00848817

NIRANJAN R JAGTAP Director DIN - 01237606

DIRAVIAM S

Company Secretary

INDEPENDENT AUDITOR'S REPORT

To the Members of Indowind Energy Limited.

Report on the Consolidated Financial Statements

We have audited the accompanying consolidated financial statements of **Indowind Energy Limited** ("the Company") and its subsidiary, which comprise the Balance Sheet as at March 31, 2015, and the Statement of Profit and Loss and Cash Flow Statement for the year then ended, and a summary of significant accounting policies and other explanatory information.

Management's Responsibility for the Consolidated Financial Statements

The Company's Board of Directors is responsible for the matters stated in Section 134(5) of the Companies Act, 2013 ("the Act") with respect to the preparation of these consolidated financial statements that give a true and fair view of the financial position, financial performance and cash flows of the Company in accordance with the accounting principles generally accepted in India, including the Accounting Standards specified under Section 133 of the Act, read with Rule 7 of the Companies(Accounts) Rules, 2014. This responsibility also includes maintenance of adequate accounting records in accordance with the provisions of the Act for safeguarding of the assets of the Company and for preventing and detecting frauds and other irregularities; selection and application of appropriate accounting policies; making judgments and estimates that are reasonable and prudent; and design, implementation and maintenance of adequate internal financial controls, that were operating effectively for ensuring the accuracy and completeness of the accounting records, relevant to the preparation and presentation of the financial statements that give a true and fair view and are free from material misstatement, whether due to fraud or error.

Auditor's Responsibility

Our responsibility is to express an opinion on these consolidated financial statements based on our audit. We have taken into account the provisions of the Act, the accounting and auditing standards and matters which are required to be included in the audit report under the provisions of the Act and the Rules made thereunder. We conducted our audit in accordance with the Standards on Auditing specified under Section 143(10)of the Act. Those Standards require that we comply with ethical requirements and plan and perform the audit to obtain reasonable assurance about whether the financial statements are free from material misstatement. An audit involves performing procedures



to obtain audit evidence about the amounts and the disclosures in the financial statements. The procedures selected depend on the auditor's judgment, including the assessment of the risks of material misstatement of the financial statements, whether due to fraud or error. In making those risk assessments, the auditor considers internal financial control relevant to the Company's preparation of the financial statements that give a true and fair view in order to design audit procedures that are appropriate in the circumstances. An audit also includes evaluating the appropriateness of the accounting policies used and the reasonableness of the accounting estimates made by the Company's Directors, as well as evaluating the overall presentation of the financial statements.

We believe that the audit evidence we have obtained is sufficient and appropriate to provide a basis for our audit opinion on the financial statements.

The financial statements of the subsidiary Company reflecting total assets of Rs. 625.18 Lakhs as at 31st March, 2015, total revenue of Rs.105.81 Lakhs for the year ended on that date have been audited by other auditor, whose report have been furnished to us. We have relied upon this report for the purpose of the amounts included in respect of the above company in the Consolidated Financial Statements.

We report that the Consolidated Financial Statements have been prepared by the Company in accordance with the requirements of Accounting Standard -

- 1. AS 21 Consolidated Financial Statements
- 2. AS 23 Accounting for Investments in Associates in Consolidated Financial Statements

as prescribed under Section 133 of the Act, read with Rule 7 of the Companies(Accounts) Rules, 2014 and on the basis of the separate audited financial statements of Indowind Energy Limited and its subsidiary included in the Consolidated Financial Statements.

Opinion

Based on our audit and on consideration of report of other auditor on separate financial statement and on the other financial information of the component, and to the best of our information and according to the explanations given to us, we are of the opinion that the attached consolidated financial statements give a true and fair view in conformity with the accounting principles generally



accepted in India subject to our opinion in the independent audit report of even date on standalone financial statements of Parent Company:

- a) in the case of the Consolidated Balance Sheet, of the Consolidated state of affairs of the Company as at March 31, 2015;
- b) in the case of the Consolidated Profit and Loss Account, of the Consolidated profit for the year ended on that date; and
- c) in the case of the Consolidated Cash Flow Statement, of the Consolidated cash flows for the year ended on that date.

For V. Ramaratnam & Co
Chartered Accountants

FRN: 002956S

R. Sundar Partner

Membership No: 012339

Place: Chennai

Date: 13-June-2015



	Consolidated Balance Sheet as at 31 March, 2015				
	Particulars	Note No.	As at 31 March, 2015	As at 31 March, 2014	
A	EQUITY AND LIABILITIES				
1	Shareholders' funds				
	(a) Share capital	2 3	897,414,860	897,414,860	
	(b) Reserves and surplus	3	809,177,218	807,952,149	
	(c) Minority Interest		3,090,642	3,069,302	
١.			1,709,682,720	1,708,436,311	
2	Share application money pending allotment		-	-	
3	Non-current liabilities	١ ,	740 705 050	754 070 440	
	(a) Long-term borrowings	4 27.9	716,705,352	751,273,413	
	(b) Deferred tax liabilities (net)	27.9	65,671,725	63,964,777	
	(c) Other long-term liabilities (d) Long-term provisions	5	604 500 065	604 500 065	
	(a) Long-term provisions)	621,590,065 1,403,967,142	621,590,065 1,436,828,255	
L.	0 (11.1.11)		1,403,907,142	1,430,020,233	
4	Current liabilities				
	(a) Short-term borrowings		7 404 004	-	
	(b) Trade payables	6	7,404,201	28,838,602	
	(c) Other current liabilities	7 8	49,874,004	40,661,523	
	(d) Short-term provisions	l °	6,299,340	5,176,124	
	TOTAL		63,577,545	74,676,249	
<u> </u>	TOTAL		3,177,227,407	3,219,940,815	
B 1	ASSETS				
Ι'	Non-current assets				
	(a) Fixed assets (i) Tangible assets	9	1,971,415,091	2,040,821,400	
	(ii) Intangible assets	9	47,762,453	46,712,453	
	(ii) intaligible assets		2,019,177,544	2,087,533,853	
	(b) Non-current investments	10	61,190,891	37,190,891	
	(c) Deferred tax assets (net)	10	01,130,031	37,130,031	
	(d) Long-term loans and advances	11	330.689.878	412,784,300	
	(e) Other non-current assets	12	614.304.604	559.398.138	
	(b) Salor Horr Salveria accord	'-	3,025,362,917	3,096,907,182	
2	Current assets		.,,.	.,,,	
	(a) Current investments		-	-	
	(b) Inventories	13	37,224,025	39,280,398	
	(c) Trade receivables	14	54,615,555	17,183,151	
	(d) Cash and cash equivalents (e) Short-term loans and advances	15 16	47,954,498 3,982,674	52,057,363 6,893,139	
	(f) Other current assets	17	8,087,738	7,619,582	
	(i) Suitar autorit addate	l ''	151,864,490	123,033,633	
	TOTAL		3,177,227,407	3.219.940.815	
Se	e accompanying notes forming part of the fina	ncial state		., .,,	
Î	terms of our report attached.			e Board of Directors	
Fo	r V. Ramaratnam & Co.	101 8	and on behall of the	e board of Directors	
	artered Accountants			AVINDRANATH KS	
	FRN: 002956S R. Sundar		airman oozesose	Director	
	Sundar rtner	- אווט	00765036	DIN - 00848817	
	mbership No. : 012339 DIRAVIAM S	RAGH	AVANTS N	IRANJAN R JAGTAP	
	ice: Chennai. Company Secretary	Di	rector	Director	
Da	te: 13 th June, 2015	DIN -	00446651	DIN - 01237606	
_					



CIN - L40108TN1995PLC032311

	Consolidated Statement of Profit and Loss for the year ended 31 March, 2015					
	Particulars	Note No.	For the year ended 31 March, 2015 Rs.	For the year ended 31 March, 2014 Rs.		
A	CONTINUING OPERATIONS		No.	ING.		
1	Revenue from operations (gross)	18	200,513,836	234,045,453		
•	Revenue from operations (gross)	10	200,513,836	234,045,453		
2	Other income	19	51,397,293	19,553,950		
3	Total revenue	19	251,911,129	253,599,403		
4	Expenses		231,311,123	233,333,403		
4	(a) Cost of Power Generation	20	72,121,575	68,017,067		
	(b) Project Expenses	21	12,121,313	880,795		
	(c) Changes in inventories of finished goods, work-	21	· 1	000,793		
	in-progress and stock-in-trade	22	(447,568)	(3,533,672)		
	(d) Employee benefits expenses	23	18,693,219	15,910,092		
	(e) Finance costs	24	60,407,727	47,169,049		
	(f) Depreciation and amortisation expense	9	75,424,210	95,749,002		
	(g) Other expenses	25	20,612,284	26,291,631		
	Total expenses	23	246,811,447	250,483,964		
5	Profit / (Loss) before exceptional and		240,011,441	230,403,304		
J	extraordinary items and tax		5,099,682	3,115,439		
6	Exceptional items	26	3,099,002	3,113,433		
7	Profit / (Loss) before extraordinary items and tax	20	5,099,682	3,115,439		
8	Extraordinary items		3,099,002	3,113,433		
9	Profit / (Loss) before tax		5,099,682	3,115,439		
ย 10	Tax expense:		3,099,002	3,113,438		
IU	(a) Current tax expense		1,111,388	43,847		
	(b) Deferred tax	27.9	1,706,948	2,008,815		
	(b) Deletted tax	21.9	2,818,336	2,052,662		
11	Profit / (Loss) from continuing operations		2,281,346	1,062,777		
Ċ	TOTAL OPERATIONS		2,201,340	1,002,777		
12	Profit / (Loss) for the year		2,281,346	1,062,777		
	i Earnings per share (of Rs.10/- each):	+	2,201,340	1,002,777		
13.	(a) Basic					
	(i) Continuing operations		0.03	0.01		
			0.03	0.01		
	(ii) Total operations (b) Diluted		0.03	0.01		
	(i) Continuing operations		0.02	0.01		
			0.02	0.01		
	(ii) Total operations		0.02	0.01		

See accompanying notes forming part of the financial statements - Note 27

DIRAVIAM S

Company Secretary

In terms of our report attached. For V. Ramaratnam & Co. Chartered Accountants

FRN: 002956S R. Sundar

Partner
Membership No.: 012339
Place: Chennai.

Date: 13th June, 2015

for and on behalf of the Board of Directors

BALA V KUTTI Chairman DIN - 00765036 RAVINDRANATH K S Director DIN - 00848817

RAGHAVAN T S Director DIN - 00446651 NIRANJAN R JAGTAP Director DIN - 01237606



CIN - L40108TN1995PLC032311

Consolidated Cash Flow Statement for the year ended 31 March, 2015 For the year ended 31 March, 2015 For the year ended 31 March, 2014						
Particulars	Rs.	Rs.	Rs.	Rs.		
A. Cash flow from operating activities	1101	1101	1101	1101		
Net Profit / (Loss) before extraordinary items and tax		5,099,682		3,115,439		
Adjustment's for:						
Depreciation and amortisation Public issue expenses w/off	75,424,210		95,749,002 1,743,241			
Finance costs	60,407,727		47,164,039			
Drawn from reserves			(8,170,060)			
Interest income Dividend Income	(51,254,639) (12,500)		(19,469,750) (12,500)			
Profit on sale of asset	(1,844)		(12,000)			
Net unrealised exchange (gain) / loss	, , ,	84,562,954		117,003,972		
Operating profit / (loss) before working capital changes Changes in working capital:		89,662,636		120,119,411		
Adjustments for (increase) / decrease in operating assets:						
Inventories	2,056,373		4,584,616			
Trade receivables Short-term loans and advances	(8,121,700) 2,910,465		5,342,537 1,009,926			
Long-term loans and advances	18,985,445		62,236,623			
Other current assets	(468,156)		(3,823,578)			
Other non-current assets Adjustments for increase / (decrease) in operating liabilities:	(54,906,466)		` 7,228,437			
Trade payables	(21,434,401)		613,360			
Other long-term liabilities Short-term provisions	55,675		(2,169,329)			
Long-term provisions	-	(60,922,765)	(2,100,020)	75,022,592		
Cook flow from ovtroordings itoms		28,739,871		195,142,003		
Cash flow from extraordinary items Cash generated from operations		28,739,871		195,142,003		
Net income tax (paid) / refunds		(9.910.344)		(182,210)		
Net income tax (paid) / refunds Net cash flow from operating activities (A) B Cash flow from investing activities		18,829,527		194,959,793		
Capital expenditure on fixed assets, including capital advances	(7,069,152)		(218,728,313)			
Proceeds from Guarantee deposits	91,087,080		96,487,904			
Proceeds from sale of fixed assets	3,096		-			
Purchase of long-term investments Interest received - Associates	(24,000,000)		[]			
Interest received - Others	808,080		46,732			
Dividend Income	12,500		12,500			
Rental income from investment properties		60,841,604		(122,181,177)		
Proceeds on maturity of Fixed Deposits		2,500,000		(122,101,111)		
Other than Cash Equivalents as per AS-3)						
Cash flow from extraordinary items Net cash flow from investing activities (B)		63,341,604	l t	(122,181,177)		
C. Cash flow from financing activities		00,041,004		(122,101,111)		
Proceeds from issue of equity shares (minority share) Share application money received / (refunded)	2,000		351,000			
Padamation / huy back of proforance / aquity charge			[]			
recease / (Decrease) in long-term borrowings increase / (Decrease) in long-term borrowings increase / (Decrease) in current maturities of long-term debt increase / (Decrease) in Deferred Tax Lability increase / (Decrease) in other long-term liabilities	(34,568,061)		(32,075,750)			
ncrease / (Decrease) in current maturities of long-term debt	9,212,481		`(1,069,538)			
Increase / (Decrease) in Deterred Tax Liability	-		-			
Increase / (Decrease) in Reserves] []			
Net increase / (decrease) in working capital borrowings	-		-			
Misc Expenses Finance cost	(60.407.727)		(47.164.039)			
Net cash flow from financing activities (C)	(00,401,121)	(85,761,307)	(41,104,039)	(79,958,327)		
Net cash flow from financing activities (C) Net increase / (decrease) in Cash and cash equivalents (A+B+C)		(3,590,176)		(7,179,711)		
Cash and cash equivalents at the beginning of the year		10,257,363 6,667,187		17,437,074 10,257,363		
Cash and cash equivalents at the end of the year Cash and cash equivalents at the end of the year Comprising:	 	187,100,0		10,237,363		
(a) Cash on hand		663,546		505,195		
(b) Balances with banks		6.003.641		9.752.168		

See accompanying notes forming part of the financial statements
In terms of our report attached.
For V. Ramaratnam & Co.
Chartered Accountants
FRN: 0029568
R. Sundar
Partner
Membership No: 012339

Membership No.: 012339 Place: Chennai. Date: 13th June, 2015

DIRAVIAM SCompany Secretary

BALA V KUTTI Chairman DIN - 00765036

RAGHAVAN T S Director DIN - 00446651

for and on behalf of the Board of Directors

RAVINDRANATH K S Director DIN - 00848817

NIRANJAN R JAGTAP Director DIN - 01237606



Notes forn	ning part of the Consolidated Financial Statements
Note	Particulars
1.1	Corporate Information The Compnay was incoporated on 19th July 1995 as private limited company and was converted into a deemed public limited company effective 30th september 1997. The Registered office is situated at Kothari building, 4th Floor, No.114, Mahatama Gandhi Salai, Nungambakkam, Chennai - 600 034. The Company is engaged in the business of Generation & Distribution of Power through Windmill Significant accounting policies
1.2.1	Basis of accounting and preparation of financial statements
	The financial statements of the Company have been prepared in accordance with the Generally Accepted Accounting Principles in India (Indian GAAP) including Accounting Standards specified under section 133 of the Companies Act, 2013 read with Rule 7 of the Companies (Accounts) Rules, 2014 and the relevant provisions of the Companies Act, 2013. The financial statements have been prepared on accrual basis under the historical cost convention. The accounting policies adopted in the preparation of the financial statements are consistent with those followed in the previous year.
1.2.2	Use of estimates
	The preparation of the financial statements in conformity with Indian GAAP requires the Management to make estimates and assumptions considered in the reported amounts of assets and liabilities (including contingent liabilities) and the reported income and expenses during the year. The Management believes that the estimates used in preparation of the financial statements are prudent and reasonable. Future results could differ due to these estimates and the differences between the actual results and the estimates are recognised in the periods in which the results are known/materialise.
1.2.3	Inventories
	Inventories are valued at the cost. Cost includes all charges in bringing the goods to the point of sale, including octroi and other levies, transit insurance and receiving charges. Work-in-progress and finished goods include appropriate proportion of overheads and, where applicable, excise duty.
1.2.4	Cash and cash equivalents (for purposes of Cash Flow Statement)
	Cash comprises cash on hand and demand deposits with banks. Cash equivalents are short-term balances highly liquid investments that are readily convertible into known amounts of cash and which are subject to insignificant risk of changes in value.
1.2.5	Cash flow statement
	Cash flows are reported using the indirect method, whereby profit / (loss) before extraordinary items and tax is adjusted for the effects of transactions of non-cash nature and any deferrals or accruals of past or future cash receipts or payments. The cash flows from operating, investing and financing activities of the Company are segregated based on the available information.
1.2.6	Depreciation and amortisation Depreciation/amortisation on fixed assets, including revaluation cost and the capitalisation of capital expenditure, are charged over the period of the remaining useful life of the asset, arrived at after considering the asset life as prescribed under Schedule-II to the Companies Act, 2013, adopting staright line method of depreciation/amortisation.
1.2.7	Revenue recognition
	Sale of goods Sales are recognised, net of returns and trade discounts, on transfer of significant risks and rewards of ownership to the buyer, which generally coincides with the delivery of goods to customers. Sale of power
	Sale of power is recognised at the point generation of the power from the plant and stock points. Wherever company enters into power sharing agreement, income is recognised net of power share.



Notes form	ning part of the Consolidated Financial Statements
Note	Particulars
	Income from services Revenues from contracts priced on a time and material basis are recognised when services are rendered and
	related costs are incurred. Revenues from turnkey contracts, which are generally time bound fixed price contracts, are recognised over the life of the contract using the proportionate completion method, with contract costs determining the degree of completion.
1.2.8	Otherincome
	Interest income is accounted on accrual basis. Dividend income is accounted for when the right to receive it is established. Income from sale of CER (Carbon Credits) is accounted for based on eligibility criteria.
1.2.9	Tangible fixed assets
	Fixed assets, are carried at cost less accumulated depreciation and impairment losses, if any. The cost of fixed assets includes interest on borrowings attributable to acquisition of qualifying fixed assets up to the date the asset is ready for its intended use and other incidental expenses incurred up to that date. Exchange differences arising on restatement / settlement of long-term foreign currency borrowings relating to acquisition of depreciable fixed assets are adjusted to the cost of the respective assets and depreciated over the remaining useful life of such assets. Subsequent expenditure relating to fixed assets is capitalised only if such expenditure results in an increase in the future benefits from such asset beyond its previously assessed standard of performance.
ı	Capital work-in-progress:
	Projects under which assets are not ready for their intended use and other capital work-in-progress are carried at cost, comprising direct cost, related incidental expenses and attributable interest.
	Capital Advances:
	Capital Advances represents payments made for acquiring rights on wind farm projects is disclosed as a part of Fixed asset and no amortisation is recognised.
1.2.10	Foreign currency transactions and translations
	Initial recognition Transactions in foreign currencies entered into by the Company and its integral foreign operations are accounted at the exchange rates prevailing on the date of the transaction or at rates that closely approximate the rate at the date of the transaction.
	Measurement of foreign currency monetary items at the Balance Sheet date
	Foreign currency monetary items (other than derivative contracts) of the Company and its net investment in non-integral foreign operations outstanding at the Balance Sheet date are restated at the year-end rates.
	In the case of integral operations, assets and liabilities (other than non-monetary items), are translated at the exchange rate prevailing on the Balance Sheet date. Non-monetary items are carried at historical cost. Revenue and expenses are translated at the average exchange rates prevailing during the year. Exchange differences arising out of these translations are charged to the Statement of Profit and Loss.
	Treatment of exchange differences
	Exchange differences arising on settlement / restatement of short-term foreign currency monetary assets and liabilities of the Company and its integral foreign operations are recognised as income or expense in the Statement of Profit and Loss. The exchange differences on restatement / settlement of loans to non-integral foreign operations that are considered as net investment in such operations are accumulated in a "Foreign currency translation reserve" until disposal / recovery of the net investment. The exchange differences arising on restatement / settlement of long-term foreign currency monetary items are capitalised as part of the depreciable fixed assets to which the monetary item relates and depreciated over the remaining useful life of such assets or amortised on settlement / over the maturity period of such items if such items do not relate to



Notes form	Notes forming part of the Consolidated Financial Statements				
Note	Particulars				
1044	acquisition of depreciable fixed assets. It is presented as part of reserves and surplus. The unamortised balance is carried in the Balance Sheet as "Foreign currency monetary item translation difference account" net of the tax effect thereon.				
1.2.11	Investments Long-term investments (excluding investment properties), are carried individually at cost less provision for diminution, other than temporary, in the value of such investments.				
4040	Current investments are carried individually, at the lower of cost and fair value. Cost of investments include acquisition charges such as brokerage, fees and duties.				
1.2.12	Employee benefits Employee benefits include provident fund, superannuation fund, gratuity fund, compensated absences, long service awards and post-employment medical benefits.				
	Defined contribution plans The Company's contribution to provident fund and superannuation fund are considered as defined contribution plans and are charged as an expense as they fall due based on the amount of contribution required to be made. Defined benefit plans				
	Actuarial gains and losses are recognised in the Statement of Profit and Loss in the period in which they occur, as per the Life Insurance Corporation of India, with whom the Company has taken necessary policy under group Gratuity Scheme.				
1.2.13	Borrowing costs				
	Borrowing costs include interest, amortisation of ancillary costs incurred and exchange differences arising from foreign currency borrowings to the extent they are regarded as an adjustment to the interest cost. Costs in connection with the borrowing of funds to the extent not directly related to the acquisition of qualifying assets are charged to the Statement of Profit and Loss over the tenure of the loan. Borrowing costs, allocated to and utilised for qualifying assets, pertaining to the period from commencement of activities relating to construction / development of the qualifying asset upto the date of capitalisation of such asset is added to the cost of the assets.				
1.2.14	Segment reporting				
	The Company identifies primary segments based on the dominant source, nature of risks and returns and the internal organisation and management structure. The operating segments are the segments for which separate financial information is available and for which operating profit/loss amounts are evaluated regularly by the executive Management in deciding how to allocate resources and in assessing performance.				
	The accounting policies adopted for segment reporting are in line with the accounting policies of the Company. Segment revenue, segment expenses, segment assets and segment liabilities have been identified to segments on the basis of their relationship to the operating activities of the segment.				
	Revenue, expenses, assets and liabilities which relate to the Company as a whole and are not allocable to segments on reasonable basis have been included under "unallocated revenue / expenses / assets / liabilities".				
1.2.15	Earnings per share				
	BBasic earnings per share is computed by dividing the profit / (loss) after tax (including the post tax effect of extraordinary items, if any) by the weighted average number of equity shares outstanding during the year. Diluted earnings per share is computed by dividing the profit / (loss) after tax (including the post tax effect of extraordinary items, if any) as adjusted for dividend, interest and other charges to expense or income relating to the dilutive potential equity shares, by the weighted average number of equity shares considered for deriving basic earnings per share and the weighted average number of equity shares which could have been issued on the conversion of all dilutive potential equity shares.				
	<u>I</u>				



I 40108TN [.]	

Notes forming part of the Consolidated Financial Statements			
Note	Particulars Particulars		
1.2.16	Taxes on income		
	Current tax is the amount of tax payable on the taxable income for the year as determined in accordance with the provisions of the Income Tax Act, 1961.		
	Minimum Alternate Tax (MAT) paid in accordance with the tax laws, which gives future economic benefits in the form of adjustment to future income tax liability, is considered as an asset if there is convincing evidence that the Company will pay normal income tax. Accordingly, MAT is recognised as an asset in the Balance Sheet when it is probable that future economic benefit associated with it will flow to the Company.		
	Deferred tax is recognised on timing differences, being the differences between the taxable income and the accounting income that originate in one period and are capable of reversal in one or more subsequent periods. Deferred tax is measured using the tax rates and the tax laws enacted or substantially enacted as at the reporting date. Deferred tax liabilities are recognised for all timing differences. Deferred tax assets in respect of unabsorbed depreciation and carry forward of losses are recognised only if there is virtual certainty that there will be sufficient future taxable income available to realise such assets. Deferred tax assets and liabilities are offset if such items relate to taxes on income levied by the same governing tax laws and the Company has a legally enforceable right for such set off. Deferred tax assets are reviewed at each Balance Sheet date for their realisability.		
1.2.17	Impairment of assets		
	The carrying values of assets / cash generating units at each Balance Sheet date are reviewed for impairment. If any indication of impairment exists, the recoverable amount of such assets is estimated and impairment is recognised, if the carrying amount of these assets exceeds their recoverable amount. The recoverable amount is the greater of the net selling price and their value in use. Value in use is arrived at by discounting the future cash flows to their present value based on an appropriate discount factor. When there is indication that an impairment loss recognised for an asset in earlier accounting periods no longer exists or may have decreased, such reversal of impairment loss is recognised in the Statement of Profit and Loss, except in case of revalued assets.		
1.2.18	Provisions and contingencies		
	A provision is recognised when the Company has a present obligation as a result of past events and it is probable that an outflow of resources will be required to settle the obligation in respect of which a reliable estimate can be made. Provisions (excluding retirement benefits) are not discounted to their present value and are determined based on the best estimate required to settle the obligation at the Balance Sheet date. These are reviewed at each Balance Sheet date and adjusted to reflect the current best estimates. Contingent liabilities are disclosed in the Notes.		
1.2.19	Share issues expenses		
	Share issue expenses and redemption premium are adjusted against the Securities Premium Account as permissible under Section 78(2) of the Companies Act, 1956, to the extent balance is available for utilisation in the Securities Premium Account. The balance of share issue expenses is carried as an asset and is amortised over a period of 5 years from the date of the issue of shares.		
1.2.20	Insurance claims Insurance claims are accounted for on the basis of claims admitted / expected to be admitted and to the extent that there is no uncertainty in receiving the claims.		
1.2.21	Service tax input credit		
1.2.21	Service tax input credit is accounted for in the books in the period in which the underlying service received is accounted and when there is certainty in availing / utilising the credits.		



CIN - L40108TN1995PLC032311

Note 2 Share capital Notes forming part of the consolidated financial statements						
As at 31 March, 2015 As at 31 March, 2014						
Particulars	Number of shares	Rs.	Number of shares	Rs.		
(a) Authorised						
Equity shares of Rs. 10/- each with voting rights	100,000,000	1,000,000,000	100,000,000	1,000,000,000		
Redeemable preference shares of Rs.10,000,000/- each	7	70,000,000	7	70,000,000		
· ·		1,070,000,000		1,070,000,000		
(b) Issued						
Equity shares of Rs.10/- each with voting rights	89,741,486	897,414,860	89,741,486	897,414,860		
Redeemable preference shares of Rs.10,000,000/- each	-	-		-		
,		897,414,860		897,414,860		
(c) Subscribed and fully paid up						
Equity shares of Rs.10/- each with voting rights	89,741,486	897,414,860	89,741,486	897,414,860		
Redeemable preference shares of Rs.10,000,000/- each		-				
		897,414,860		897,414,860		
Total		897,414,860		897,414,860		

Notes: (i) Reconciliation of the number of shares and amount outstanding at the beginning and at the end of the reporting period:

Particulars	Opening Balance	Fresh issue	Bonus	Closing Balance
Equity shares with voting rights				
Year ended 31 March, 2015				
- Number of shares	89,741,486	-	-	89,741,486
- Amount (`Rs.10/-each)	897,414,860	-	-	897,414,860
Year ended 31 March, 2014				
-Number of shares	89,741,486	-	-	89,741,486
- Amount (`Rs.10/- each)	897,414,860	-	-	897,414,860

(ii) Details of shares held by each shareholder holding more than 5% shares:

	As at 31 March, 2015		As at 31 March, 2014	
Class of shares / Name of shareholder	Number of shares held	% holding in that class of shares	Number of shares held	% holding in that class of shares
Equity shares with voting rights				
Bala K V	5,437,495	6.06	5,437,495	6.06
Loyal Credit and Investments Ltd	8,125,348	9.05	8,125,348	9.05
Indus Finance Ltd	6,421,765	7.16	6,421,765	7.16
Indeco Ventures Limited	6,145,653	6.85	6,067,481	6.76
Soura Capital Pvt Ltd	6,591,987	7.35	5,274,132	5.88

(iii) Aggregate number and class of shares allotted as fully paid up as bonus shares for the period of 5 years immediately preceding the Balance Sheet date:

Particulars		Aggre	gate number of	shares	
Particulars	As at 31.3.2014	As at 31.3.2013	As at 30.6.2012	As at 30.6.2011	As at 30.6.2010
Equity shares with voting rights Fully paid up pursuant to contract(s) without payment being received in cash Fully paid up by way of bonus shares	NIL	NIL	NIL	NIL	NIL



Notes forming part of the consolidated financial statements				
Particulars	As at 31 March, 2015 Rs.	As at 31 March, 2014 Rs.		
Note 3 Reserves and surplus				
(a) Capital reserve				
Closing balance	19,090,000	19,090,000		
(b) Securities premium account				
Closing balance	1,148,677,973	1,148,677,973		
(c) Revaluation reserve				
Closing balance	6,000,000	6,000,000		
(d) General reserve				
Opening balance	70,298,622	77,443,338		
Add: Transferred from surplus in Statement of Profit and Loss	2,281,346	1,062,777		
Less: Others (Adjusted against Prior Period Items)	(1,035,835)	(8,170,060)		
Others (Adjusted against Prior Period Items)	(1,103)	(15,078)		
Others (Minority Shares)	(19,339)	(22,355)		
Closing balance	71,523,691	70,298,622		
Total	1,245,291,664	1,244,066,595		
(e) Contigency / Currency Fluctuation Reserves	(436,114,446)	(436,114,446)		
Total	809,177,218	807,952,149		
Note 4 Long-term borrowings				
(a) Term loans				
(i) From banks (Refer Note below)				
(Secured)	571,519,527	567,512,163		
(ii) From other Financial Institutions (Refer Note below)				
(Secured)	145,185,825	183,761,250		
Total	716,705,352	751,273,413		



CIN - L40108TN1995PLC032311

Notes forming part of the consolidated financial statements

Notes:

(i) Details of terms of repayment for the other long-term borrowings and security provided in respect of the secured other long-term borrowings:

other long-term borro	wings:						
	Terms of repayment and	As at 31 M	arch, 201	5	As at	31 March	
Particulars	security*	Secured Rs.	Unse R		Secured Rs.		Unsecured Rs.
Term loans from banks: EXIM Bank	funded by the bank & further secured way of pari passu charge on other movable & immovable assets of company and 40 Lakhs shares held by Loyal Credit and Investment Ltd. in Indowind Energy Ltd., subject to release of entire sanctioned loan amounts. As the entire sanctioned amount is not released, the Company is in negotiation with the Bank, the borrowings have been classified as Long term Liabilities. The liability disclosed at the prevailing exchange rates at the time of availment of the loan.	by free the 571,519,527			567,512,1	63	
Axis Bank - Vehicle Loai	Secured against the motor vehicles.	-				-	-
Total		571,519,527		-	567,512,1	63	-
Term loans from other p	parties:						
Indian Renewable Energ Development Agency Limited	y Secured against 6 WEGs of 1.5Mw each situated in the state of Karnataka	132,424,575		-	171,000,0	00	-
LIC of India	Secured against the Key Man Policy and repayable on Maturity / surrender of Policy.	12,761,250		-	12,761,2	_	-
Total		145,185,825		-	183,761,2		-
(ii) The Company has r	not defaulted in repayment of loans and	interest thereon	during				
	Particulars			As at 31	March, 2015 Rs.	As at 3	1 March, 2014 Rs.
Note 5 Long-term prov Provision - FCCB (refer	visions Note(i) below) [Unhedged Balance]			6	21,590,065	6	21,590,065
Total				6	21,590,065	6	21,590,065
Note (i):							
Particulars	Terms of Issue						
Convertible Bonds	The Company had issued bonds worth 30 2007 which have to be redeemed in Decem terms of issue. Meanwhile, the Company had agreement with the bond holders in Septem of 50% of the issue into Equity and rest mea However, before the maturity date, the truste the Bank of New York had filed a winding up Hon'ble High Court of Madras in 2011. As suredeemed 50% of the bonds i.e., bonds worth the restructuring agreement the balance bor into 1,91,53,012 equity shares.	ber, 2012 as per of entered into restroper, 2009 for consist for conversion desperation before the company of the Company of 15 mn USD. In to	original uctuting version in 2012. olders, ne y had erms of		621,590,065		21,590,065
Total				6	21,590,065	6	21,590,065



Notes forming part of the consolidated financial s	statements	
Particulars	As at 31 March, 2015 Rs.	As at 31 March, 2014 Rs.
Note 6 Trade payables		
Trade payables:	7,404,201	28,838,602
Total	7,404,201	28,838,602
Note 7 Other current liabilities		
(i) Current maturities of long-term debt Secured	49,874,004	40,661,523
Total	49,874,004	40,661,523
Notes: (i) Details for the current maturities of long-term debt: Bank of India Axis Bank Indian Renewable Energy Dev. Agency Ltd EXIM Bank	38,000,000 11,874,004	2,499,965 161,558 38,000,000
Total	49,874,004	40,661,523
Note 8 Short term provisions		
(i) Statutory remittances (ii) Expenses Payable (iii) Provision for Income Tax Total	4,787,115 400,837 1,111,388 6,299,340	4,701,440 430,837 43,847 5,176,124





Note 9 Fixed assets

Notes forming part of the consolidated financial statements

		Gross block	ock		Accumul	ated depreci	Accumulated depreciation and impairment	pairment	Net block	ck
Particulars	Balance as at 1 April, 2014	Additions Disposals	Disposals	Balance as at 31 Mar, 2015	Balance Depreciation/ Eliminated as at amortisation on disposal 1 April, 2014 for the year of assets	Balance Depreciation/ Eliminated as at amortisation on disposal April, 2014 for the year of assets	Eliminated on disposal of assets	Balance as at 31 Mar, 2015	Balance as at 31 Mar, 2014	Balance as at 31 Mar, 2015
	ß	Rs.	Rs.	Rs.	Rs.	Rs.	ß.	Rs.	Rs.	Rs.
A. Tangible assets										
(a) Land										
Freehold	40,397,154	2,050,000	•	42,447,154	'	1	•	1	40,397,154	42,447,154
Leasehold (Note 1)	18,000,000	•	•	18,000,000	720,000	720,000	'	1,440,000	17,280,000	16,560,000
(b) Buildings	8,460,300		•	8,460,300	2,839,449	410,188	1	3,249,637	5,620,851	5,210,663
(c) Plant and Equipment (Note 2)	1,983,070,242	12,186,892		1,995,257,134	489,475,250	72,632,383	1	562,107,633	1,493,594,992	1,433,149,501
(d) Vehicles	16,848,624	47,000	25,024	16,870,600	14,079,111	666,875	23,773	14,722,213	2,769,513	2,148,387
(e) Office equipment	20,053,337	37,290	•	20,090,627	10,687,358	994,764	'	11,682,122	9,365,979	8,408,505
B. Capital Advances (Note 3)	432.000.000	•	20.724.883	411.275.117	•	•	•	•	432.000.000	411.275.117
C. Capital Work in Progress		12,422,853		52,215,764	•		•	'	39,792,911	52,215,764
D. Intangibles	46,712,453	1,050,000	•	47,762,453			•	•	46,712,453	47,762,453
Total	2,605,335,021	2 7,794,035	20,749,907	20,749,907 2,612,379,149	517,801,168	75,424,210	23,773	593,201,605	2,087,533,853	2,019,177,544

Depreciation and amortisation relating to continuing operations:

For the year ended 31 March, 2014 Rs.	95,749,002
For the year ended 31 March, 2015 Rs.	75,424,210
Particulars	Depreciation and amortisation relating to continuing operations

Notes

- 1. Represents amount paid to Forest department of Karnataka towards lease rentals for the Chitradurga site.
- 2. Plant & Machinery includes revaluation amount of Rs. 60 Lakhs, whose WDV as on 31st March, 2015, is Rs.24,04,000/-3. Represents purchase of rights out of EXIM bank Loan for 6 Mw Wind farm project. Amount mentioned under column 'disposals' represents adjusted net figure of transactions.
- 4. Depreciaiton on Plant & Machinery is charged at 85% of the prescribed quantum as the machinery was not put to use fully.



CIN - L40108TN1995PLC032311 Notes forming part of the consolidated financial statements

Note 10 Non-current investments

	30 014	As	As at 31 March, 2015	115	30 GM	As	As at 31 March, 2014	014
Particulars	Shares	Quoted Rs.	Unquoted Rs.	Total Rs.	Shares	Quoted Rs.	Unquoted Rs.	Total Rs.
Investments (At cost):								
(a) Investment in equity instruments								
(i) of other entities								
The Jain Sahakari Bank Limited	4,247	•	124,500	124,500	4,247	•	124,500	124,500
India wind Power Limited	1,000,000	•	10,000,000	10,000,000	1,000,000	•	10,000,000	10,000,000
Revati Commercial Private Limited	2,400,000	24,000,000	24,000,000	•				
(b) "Other non-current investments								
Key Man Insurance Policy"		'	27,066,391	27,066,391		'	27,066,391	27,066,391
Total Investments		•	61,190,891	61,190,891		•	37,190,891	37,190,891
Less: Provision for diminution in value of								
investments		•	•	•		_	•	-
Total		•	61,190,891	61,190,891		-	37,190,891	37,190,891
								1



Notes forming part of the consolidated financial statements				
Particulars	As at 31 March, 2015 Rs.	As at 31 March, 2014 Rs.		
Note 11 Long-term loans and advances				
(a) Capital advances / Guarantee Deposits Secured, considered good - Others - Related Parties (Refer Note below) Unsecured, considered good - Others - Related Parties	17,086,848 249,923,788 6,884,772	142,459,788 215,637,930 6,884,770		
	273,895,408	364,982,488		
(b) Security deposits Unsecured, considered good (c) Loans and advances to related parties	20,686,162	20,680,601		
Unsecured, considered good (d) Balances with government authorities (e) Other loans and advances Unsecured, considered bad / non recoverable	27,697,162	18,850,565		
- Others	8,411,146	8,270,646		
Total (a+b+c+d+e)	330,689,878	412,784,300		
Capital advances / Guarantee Deposits Secured, considered good				
Everon Power Private Ltd	2,365,196	-		
Loyal Credit and Investment Ltd Indus Finance limited	82,447,795 165,110,797	90,450,677 125,187,253		
Note 12 Other non-current assets		., . ,		
(a) Long-term trade advances				
Unsecured, considered good				
- Others	614,216,316	559,378,840		
- Related Parties	88,288	19,298		
Total	614,304,604	559,398,138		
Note 13 Inventories				
(a) Work-in-progress (Refer Note below)	30,176,938	30,301,036		
(b) Stock-in-trade - Energy Stock	7,047,087	8,979,362		
Total	37,224,025	39,280,398		
Note: Details of work-in-progress				
Closing Stock	25,794,529	25,794,529		
Work in Progress - Agri Division	4,382,409	4,506,507		
Total	30,176,938	30,301,036		

CIN - L40108TN1995PLC032311

5.11 2-40 100 11 1000 1 2000 20 11					
Notes forming part of the consolidated financial statements					
Particulars	As at 31 March, 2015 Rs.	As at 31 March, 2014 Rs.			
Note 14 Trade receivables					
Trade receivables outstanding for a period exceeding six months from the date they were due for payment					
Unsecured, considered good Other Trade receivables	10,639,307	5,118,561			
Unsecured, considered good	43,976,248	12,064,590			
Total	54,615,555	17,183,151			
Note 15 Cash and cash equivalents					
(a) Cash on hand	663,546	505,195			
(b) Balances with banks					
(i) In current accounts	6,003,641	9,752,168			
(iii) In deposit accounts					
- Earmarked accounts (Refer Note (i) below)	38,287,311	38,800,000			
- Others (Refer Note (ii) below)	3,000,000	3,000,000			
(c) Others					
Total	47,954,498	52,057,363			
Cash & Cash Equivalents as per AS-3 Cash Flow Statement issued by ICAI	6,667,187	10,257,363			

Note (i):(i) Earmarked Deposit Account represents Fixed Deposits on which lien has been marked for the facilities availed from Banks (ii) Represents amount deposited with Bank of India,, Bangalore Main Branch, which was appropriated by the bank towards bank charges which the company is disputing.

Note 16 Short-term loans and advances		
(a) Loans and advances to employees		
Unsecured, considered good	2,331,095	1,938,622
(b) Prepaid expenses	1,651,579	4,954,517
(c) Others - Secured, considered good	-	-
Total	3,982,674	6,893,139
Note 17 Other current assets		
(a) Unamortised expenses		
(i) Share issue expenses / pre-operative expenses	3,796,004	3,796,004
(ii) Preliminary expenses - Cold storage	24,362	-
(iii) Others	4,267,372	3,823,578
Total	8,087,738	7,619,582



	Notes forming part of the consolidated financial	statements	
	Particulars	for the Year ended 31 March, 2015 Rs.	for the Year ended 31 March, 2014 Rs.
Note	e 18 Revenue from operations		
٠,	Sale of products - Power (shown net off of Power Share Payments made) Sale of Projects	200,513,836	234,045,453
٠,	otal	200,513,836	234,045,453
Note	e 19 Other income		
(a)	Interest income (Refer Note (i) below)	51,254,639	19,469,750
(b)	Other non-operating income (Refer Note (ii) below)	142,654	84,200
	Total	51,397,293	19,553,950
Note			
(i)	Interest income comprises:		
.,	Interest from banks on deposits	2,795,391	3,300,000
	Interest income associates	19,148,544	16,169,750
	Interest income - others (refer note below)	29,310,704	-
	Total - Interest income	51,254,639	19,469,750
(ii)	Other non-operating income comprises:	40.500	
	Dividend Income	12,500	12,500
	Others Profit on sale of asset	128,310	71,700
	Total - Other non-operating income	1,844 142,654	84,200
This	e-Interest income others s represents claims lodged with electricity boards towards interest for belated payerements entered into with the said Board.	ments in tune with the	ne power purchase
Note	20 Cost of Generation of Power		
(i)	Direct Cost incurred at Power Generation Site	62,005,128	55,501,919
(ii)	Selling expenses	10,116,447	12,515,148
()	Total	72,121,575	68,017,067
Not	e 21 Project Expenses	12,121,010	00,011,001
(i)	Purchases	_	_
(ii)	Project Expenses	_	880,795
Ť	Total Total	-	880,795
Note	e 22 Changes in inventories of finished goods, work-in-progress and stock-in-trac	le	
li	nventories at the end of the year:		
	Vork-in-progress	25,794,529	25,794,529
T	ransfers from Project/ Purchase returns	-	8,500,000
Е	Energy Stock	7,047,087	6,599,519
		32,841,616	40,894,048
	nventories at the beginning of the year:	0	
	Vork-in-progress	25,794,529	33,602,085
Е	Energy Stock	6,599,519	
	let (increase) / decrease	32,394,048	37,360,376
ľ	Vet (increase) / decrease	(447,568)	(3,533,672)

Notes forming part of the consolidated financial s	tatements	
Particulars	for the Year ended 31 March, 2015 Rs.	for the Year ended 31 March, 2014 Rs.
Note 23 Employee benefits expense		
Salaries and wages Contributions to provident and other funds Staff welfare expenses Employee medicalim insurance	15,290,059 1,625,632 864,383 913,145	589,188 1,091,546
Total	18,693,219	15,910,092
Note 24 Finance costs (a) Interest expense on: (i) Borrowings (ii) Others - Processing Charges (iii) Interest on TDS Total	60,407,727 - - - 60,407,727	47,139,039 25,000 5,010 47,169,049
Note 25 Other expenses		
Power and fuel Advertisement Repairs and maintenance - Buildings Repairs and maintenance - Vehicles Insurance Rates and taxes Communication Travelling and conveyance Printing and stationery Business promotion AGM / EGM Expenses Legal and professional Bank Charges Books & Periodicals Sitting Fees Payments to auditors (Refer Note below) Miscellaneous expenses	912,240 340,640 1,571,109 626,591 86,723 3,163,408 658,006 2,645,865 544,887 104,085 1,152,242 6,579,292 1,252,039 17,986 269,664 400,000 287,507	806,460 208,596 1,364,429 674,209 904,308 5,624,547 591,673 5,189,598 406,596 754,941 1,053,648 3,814,839 8,716 41,529 167,304 471,983 4,208,255
Total Notes:	20,612,284	26,291,631
(i) Payments to the auditors comprises As auditors - statutory audit As auditors - Tax audit For taxation matters For Certification matters Total	250,000 150,000 - - 400,000	100,000 - 71,983
Note 26 Exceptional items	400,000	47 1,000
Miscellaneous Expenses Written Off Prior Period Items Off* Less: Transfer from Reserves	-	8,170,060 8,170,060
Total	-	0,170,000
**Represents charges appropriated by TANGEDCO		



OLE ZI	Notes forming part of the Additional information to the finar					
Note	Particulars	s				
27.1	Contingent liabilities and commitments (to	the extent not provi	ded for)	As at 31 March, Rs. In lacs	2015	As at 31 March, 2014 Rs. In lacs
	Income Tax - various years Service Tax : F Y 2007 -08 VAT : F Ys 2007 -08 and 2008 - 09 Others			214	8.66 4.83 6.09 0.00	800.14 214.83 76.09 150.00
	Disclosures required under Section 22 of	the Micro, Small an	d Mediu	m Enterprises	Deve	elopment Act,
	Particulars			As at 31 March, Rs.	2015	As at 31 March, 2014 Rs.
27.2	(i) Principal amount remaining unpaid to any of the accounting year	supplier as at the er	nd			
	Dues to Micro and Small Enterprises have b basis of information collected by the Managen					en identified on the
27.3	Disclosure as per Clause 32 of the Listing A Loans and advances in the nature of loans gi the Company by such parties:				d inve	stment in shares of
	Name of the party	Relationship		t outstanding March, 2015		aximum balance itstanding during
	Indus Finance Limited	_				the year
		Company where Key Managerial Personnel has a significant influence.	(165,110,797 125,187,253)		165,110,797
Note: Fig	ures in bracket relate to the previous year.	where Key Managerial Personnel has a significant	(165,110,797 125,187,253)		
Note: Fig		where Key Managerial Personnel has a significant influence.	(125,187,253)	ch, 2015	165,110,797



CIN - L40108TN1995PLC032311

Notes forming part of the consolidated financial statements

Note 27 Additional information to the financial statements

27.5	Employee benefit plans Defined contribution plans The Company has provided for retirement benefits to the employees such as Gratuity, Pr Company has formulated in consultation with the Life Insurance Corporation of India, for G benefit plans, the details of which are as follows:	
	Accrued Gratuity Liability* Actuarial Value of Accrued Gratuity Liability* Fund with Life Insurance Corporation of India* Net Liability	Rs. 3,130,377 2,959,065 2,959,065
	Assumptions for Actuarial Valuation Discounting Rate Salary Escalation Rate Method of Valuation	8.00% 7.00% Projected unit credit method
	* Details shown above are based on Actuarial Valuation Report of LIC as on 01/08/2014 available only by August 2015 and hence actuarial liability cannot be ascertained.	Revised Liability will be



CIN - L40108TN1995PLC032311 Notes forming part of the consolidated financial statements Note 27 Disclosures under Accounting Standards (contd.)

	Note		Particulars	ş				Г
	27.6	Segmentinformation The Company has identified business segments as its primary segment and geographic segments as its secondary segment. Business segments are primarily Power Generation, Project Sale and Others which include Finance. Revenues and expenses directly attributable to segments are reported under each reportable segment. Expenses which are not directly identifiable to each reportable segment have been allocated on the basis of associated revenues of the segment and manpower efforts. All other expenses which are not attributable or allocable to segments have been disclosed as unallocable expenses. Assets and liabilities that are directly attributable or allocable to segment. All other assets and liabilities are disclosed as unallocable, Fixed assets that are used interchangeably.	ant and geographic segres and expenses direct have been allocated or we have been disclosed as to other assets and liabiliti	ments as its secotly attributable to of the basis of assound anallocable experes are disclosed a	ndary segment. E segments are rep ciated revenues c ises. Assets and is unallocable. Fix	Susiness segmer sorted under each of the segment an liabilities that are lead assets that are edassets that are	nts are primarily Povin reportable segmed manpower efforts, clirectly attributable used interchangea	wer ent. By or
		amongst segments are not allocated to primary and secondary segments.	ý	Y the	For the year ended 34 March 2015	h 2015		
		oan linejane	Bus	Business segments	cal ellueu ol Maio	11, 2013		Т
		רמונטומט	Power Rs.	Project Rs.	Others Rs.	Eliminations Rs.	Total Rs.	
		Revenue	200,513,836		51,397,293		2 51,911,17	නුදු
		Expenses	(234,045,453) 121,965,287 (400,048,004)		(008,000,81)		- 121,965,28	285
		Segment result	78,548,549		51,397,293		129,945,84	36
		Unallocable expenses (net)	(104,027,302)	•	(19,555,950)		- (133,381,31 124,846,10	786 786
		Operating income					5,099,6	286
		Profit before taxes					5,099,68	286
		Tax expense					2,818,3;	986
		Net profit for the year					2.281,3	196
		(Figures in bracket represents previous year)					(1,002,17	
_			ш.	For the year ended 31 March, 2015	31 March, 2015			
		Particulars	Bus	Business segments		•		
			Power Rs.	Project Rs.		Others Rs.	Total Rs.	
		Segment assets	3,068,082,018			99,478,202		
		Total assets					3,167,560,220	05
		Segment liabilities	773,983,557		•	•	301,000,003,0)	
		Total liabilities	(050,77,0330)		1	1	773,983,557 (820,773,538)	~



CIN - L40108TN1995PLC032311

Notes forming part of the consolidated financial statements

Note 27 Disclosures under Accounting Standards (contd.)

Note	Pa	rticula	rs			
27.7	Related party transactions					
27.7 a	Details of related parties:					
	Description of relationship	Na	mes of related p	arties		
	Subsidiary	Indow	ind Power Private I	Limited		
	Associates and Companies where Key Managerial Personnel has a significant influence.	Indus	Finance Limited			
		Ind Eco Ventures Limited IndoNet Global Limited Indus Nutri Power Pvt Ltd Loyal Credit & Investments Limited Indus Capital Pvt Limited Everon Power P Itd. Bekae Properties P Ltd.				
	Key Managerial Personnel (KMP)	Mr. Bala V Kutti, Chairman Mr. K.S. Ravindranath, Whole Time Director Mr. S Diraviam , Company Secretary Mr. K K Dinakar, President Finance				
	Note: Related parties have been identified by the Management.					
27.7 b	Details of related party transactions during the year ended 31 March, 2015 and balances					
	Nature of Transaction		Associates	KMP	Directors	
	Power Share Income		8,016,906			
	Interest Income		19,148,544	-	-	
	Travelling Expenses		-	1,114,978	-	
	Conveyance		-	109,500	-	
	Salary			3,835,076		
	Sitting Fees			60,000	170,000	
	Balances outstanding at the end of the year					
	Capital Advances - Acquisition of 6Mw Wind project		411,275,117			
	Capital advances / Guarantee Deposits - Secured		249,923,788			
	Other Current Assets		1,602,583			
	Long-Term trade advances		88,288			



CIN - L40108TN1995PLC032311

Notes forming part of the consolidated financial statements Note 27 Disclosures under Accounting Standards (contd.)

Ref. No.	Particulars	For the Year ended 31 March, 2015 Rs.	for the Year ended 31 March, 2014 Rs.
27.8	Earnings per share		
	Basic -Total & Continuing operations		
	Net profit / (loss) for the year from continuing operations	2,281,346	1,062,777
	Net profit / (loss) for the year from continuing operations		
	attributable to the equity shareholders	2,281,346	1,062,777
	Weighted average number of equity shares	89,741,486	89,741,486
	Par value per share	10.00	10.00
	Earnings per share from continuing operations - Basic	0.03	0.01
	Diluted - Total & Continuing operations		
	Net profit / (loss) for the year from continuing operations after adjusting	0.004.040	4 000 777
	for Interest Payment / Dividend relating to Potential Dilutive Equity Shares	2,281,346	1,062,777
	Net Profit / (loss) as computed by above attributable to the equity shareholders	2,281,346	1,062,777
	Weighted average number of equity shares after adding Potential	108,894,498	108,894,498
	Dilutive Equity Shares	100,034,430	100,034,430
	Par Value per share	10.00	10.00
	Earnings per share from continuing operations - Basic	0.02	0.01
	Lamingo por oriaro from contanaing operations. Basis	0.02	0.01
27. 9	Deferred tax (liability) / asset		
	Opening Balance - Deferred Tax Liability	63,964,777	61,955,962
	Total value of items consituting timing differences for Deferred Tax effect	-1,706,948	-5,910,018
	Tax effect of items constituting deferred tax effect	-	-2,008,815
	MAT Credit availed for current year	-	-
	Net deferred tax - Liability	65,671,725	-2,008,815
	Closing Balance - Deferred Tax Liability	-1,706,948	63,964,777
	The Company has recognised deferred tax asset on unabsorbed depreci- deferred tax liability on the difference between the book balance and the value of lincome Tax (or) The Company has recognised deferred tax asset on unabsolutions losses based on the Management's estimates of future profits or orders received by the Company	written down value of sorbed depreciation a	f fixed assets under and brought forward
28	Previous year's figures		
	Previous year's figures have been regrouped / reclassified wherever necess classification / disclosure.	sary to correspond wi	th the current year's

In terms of our report attached.

For V. Ramaratnam & Co. Chartered Accountants FRN: 002956S

R. Sundar Partner

Membership No.: 012339 Place: Chennai. Date: 13th June, 2015 DIRAVIAM S Company Secretary RAGHAVAN T S Director DIN - 00446651

BALA V KUTTI

Chairman DIN - 00765036 RAVINDRANATH K S Director DIN - 00848817

for and on behalf of the Board of Directors

NIRANJAN R JAGTAP Director DIN - 01237606

Green Power

INDOWIND ENERGY LIMITED

CIN: L40108TN1995PLC032311

No.114, Kothari Building, IV Floor, M.G. Road, Nungambakkam, Chennai 600 034.

Tel: 044-28330867 Fax: 044-28330208 Email: contact@indowind.com Website: www.indowind.com

ATTENDANCE SLIP

Please fill Attendance Slip and hand it over at the Entrance of the Meeting Hall.

NAME AND ADDRESS OF THE SHAR	HOLDER
Folio No.	DP.ID
	CLIENT ID*
I hereby record my presence at the 20	Oth Annual General Meeting held on 28th September 2015

I hereby record my presence at the 20th Annual General Meeting held on 28th September 2015 Hotel "The Accord Metropolitan' 35, G.N.. Chetty Road, T. Nagar, Chennai - 600 017.

SIGNATURE OF THE MEMBERS OR PROXY	SHARES HELD

PROXY FORM

[Pursuant to Section105 (6) of the Companies Act, 2013 and rule 19(3) of the Companies (Management and Administration) Rules, 2014]



INDOWIND ENERGY LIMITED

CIN: L40108TN1995PLC032311

No.114, Kothari Building, IV Floor, M.G. Road, Nungambakkam, Chennai 600 034.

Tel: 044-28330867 Fax: 044-28330208 Email: contact@indowind.com Website: www.indowind.com

Name of the member(s): Registered address E-mail Id:	
Folio No. / Client ID: DP ID:	
I / We, being the member(s) of INDOWIND ENERGY shares of the Company, hereby appoint	LIMITED, holdingEquity
1. Name:	
Email Id:	
Signature:	or failing him
	or raining min
2. Name:	
Address:	
Email Id:	
Signature:	
-	or failing him
3. Name:	
Address:	
Email Id:	
Signature:	
	or failing him

As my/our proxy to attend and vote (on a poll) for me/us and on my/our behalf at the 20th Annual General Meeting of the Company, to be held on Monday, 28th September 2015 at 4.00 PM at Hotel Accord Metropolitan, No.35, G.N.Chetty Road, T.Nagar, Chennai 600 017, India and at any adjournment thereof in respect of such resolutions as are indicated below:

Resolution Number	Resolution	l	e (Optional see mention n	ee Note 2) o. of shares)
	Ordinary business	For	Against	Abstain
1	To consider and adopt the Twentieth Annual Report of the Directors, the Standalone and Consolidated Audited Balance Sheet as at 31st March 2015, Profit and Loss Account for the year ended 31st March 2015 and the Auditors Report thereon			
2	To appoint a Director in place of Mr. Bala V. Kutti (holding DIN- 00765036) who retires at this meeting in terms of section 152(6) of the Companies Act 2013 and being eligible, offers himself for Re-appointment.			
3	Appointment of Auditor			
	Special Resolution			
4	Reappointment of Mr.K.S.Ravindranath, DIN NO.00848817 as the Whole Time Director			
5	Appointment of Mr.T.S.Raghavan, DIN NO.00446651 as an Independent Director			
6	Appointment of Mr.Niranjan R.Jagtap, DIN NO.01237606 as an Independent Director			
7	Appointment of Ms.Alice Chhikara, DIN NO:00088920 as an Additional Director			

Signed this//2015.	Re 1/-	
Signature of shareholder:	Revenue Stamp	
Signature of the proxy holder(s):	·	

Notes

- 1. This form of proxy in order to be effective should be duly completed and deposited at the registered office of the Company, not less than 48 hours before the commencement of the Meeting.
- 2. It is optional to indicate your preference. If you leave the for, against or abstain column blank against any or all resolutions, your proxy will be entitled to vote in the manner as he/she may deem appropriate.

BOOK-POST

If Undelivered Please return to:



INDOWIND ENERGY LIMITED

"Kothari Buildings",

4th Floor, 114, Mahatma Gandhi Road, Nungambakkam, Chennai - 600 034.

Tel: 044-28330867 / 28331310